



2024-25 Broadcast Schedule	3
Game Night Themes	4
Media Information	5
Mammoth Directory	6
KSE Executive Staff	7
Mammoth Executive Staff	
Mammoth Coaching Staff	9
Making The Mammoth	10
Mammoth Players	11-32
Mammoth Rookies & First Year Players	
Pronunciation Guide	
Record Book	
NLL Directory	75
2024-25 Season Schedule	76

2024-25 SCHEDULE C

Date	Time	Opponent	Home/Away	TV Info
Fri, Nov. 29	7:30 PM	Vancouver	Home	Altitude, ESPN+
Fri, Dec. 6	8:30 PM	Las Vegas	Away	Altitude, ESPN+
Fri, Dec. 13	8:30 PM	San Diego	Away	Altitude, ESPN+
Sat, Dec. 21	7:00 PM	Halifax	Home	Altitude, ESPN+
Sun, Dec. 29	2:00 PM	Georgia	Home	Altitude, ESPN+
Sat, Jan. 11	7:00 PM	Albany	Home	Altitude 2, ESPN+
Sat, Jan. 18	5:00 PM	Albany	Away	Altitude 2, ESPN+
Sat, Jan. 25	5:00 PM	Rochester	Away	Altitude, ESPN+
Sat, Feb 1	7:00 PM	Toronto	Home	ESPNU, ESPN+
Fri, Feb. 7	5:30 PM	Georgia	Away	Altitude 2, ESPN+
Fri, Feb. 21	7:00 PM	Las Vegas	Home	Altitude, ESPN+
Sat, March 1	7:00 PM	Calgary	Home	Altitude, ESPN+
Sat, March 15	11:00 AM	Philadelphia	Away	Altitude, ESPN+
Sun, March 23	1:00PM	Ottawa	Away	Altitude, ESPN+
Sat, March 29	7:00 PM	Saskatchewan	Away	Altitude, ESPN+
Sat, April 5	7:00 PM	Buffalo	Home	Altitude 2, ESPN+
Sun, April 13	2:00 PM	Saskatchewan	Home	Altitude 2, ESPN+
Sat, April 19	7:00 PM	Calgary	Away	Altitude, ESPN+

All Times Mountain. Dates, times and broadcast schedules subject to change without notice.



GAME 1 NOV. 29 - LOUD HOUSE APPRECIATION NIGHT

It's always fun to close out the year celebrating our dedicated supporters. But when you have the LOUDEST fans in lacrosse, why not show them some extra love as we all get back together in the LOUD HOUSE for the season-opener?! Set to kick off the season celebrating the team's dedicated supporters, it's time to get Ball Arena rocking for a showdown against the Vancouver Warriors.

GAME 2 DEC. 21 - BEACH NIGHT

Knowing it'll be chilly outside the LOUD HOUSE Dec. 21, means we'll be dancing to our favorite warm-weathered tunes as we celebrate our fan-favorite Beach Night! So, it's time to dig out your favorite sunglasses, towels and beachwear and get ready to TUSK UP in paradise! We have a feeling the boys will bring a few "diving" goals to the table as they take on the Halifax Thunderbirds.

GAME 3 DEC. 29 - NATIVE AMERICAN HERITAGE NIGHT

The Colorado Mammoth are proud to host the Georgia Swarm during Native American Heritage Night as the organization pays respect to the community which gave us the sport we love. Set to honor the indigenous community while celebrating the history of lacrosse, the LOUD HOUSE prepares to celebrate the Creator's Game like never before – All while welcoming "Lightning" Joey Cupido back to the building for the first time since the veteran joined forces with the Swarm.

GAME 4 JAN. 11 - COUNTRY NIGHT

What better way to kick off two weeks of 2025 National Western Stock Show action than by Country Night at the LOUD HOUSE? We're talking banjo tunes and rocking your finest cowboy boots, dresses and flannels as we bring a little honky-tonk fun to Ball Arena during a showdown against the Albany FireWolves. Cowboy up and hang on for the ride during the first home game in 2025.

GAME 5 FEB. 1 - Y2K NIGHT

Keep your flip phones at home and get ready to celebrate the turn of the century as the Colorado Mammoth host the Toronto Rock during a blast from the past on Y2K Night! We're primed to set the vibe with all of the early 2000s jams you can handle, we need our fans to turn the clocks back a few decades for an unforgettable throwback evening.

GAME 6 FEB. 21 - MARVEL SUPER HERO™ NIGHT

After blasting off into the Marvel Universe last season, the Colorado Mammoth are thrilled to welcome Marvel Super Hero[™] Night back to the LOUD HOUSE for the 2024-25 season! A league-wide initiative, the partnership will feature custom Colorado Mammoth x Marvel comic books while fans will see their favorite Mammoth players donning a custom Mammoth x Marvel jersey! Whether you're a fan of the Mammoth or a Marvel extraordinaire, this is a battle you WON'T want to miss.

GAME 7 MARCH 1 - GRATEFUL DEAD NIGHT

Good times and good lacrosse: Pretty much all we need on a night where tie-dye and dancing bears take over the LOUD HOUSE on Grateful Dead Night! Hosting the Calgary Roughnecks for the squad's first game in the March to May postseason push, Mammoth fans are set to pack the bowl with peace signs and good vibes before soaking in the psychedelic sounds of a postgame concert. And anytime Shakedown Street is in the building means a party will be had, so come hang.

GAME 8 APRIL 5 - RUMBLE AT THE LOUD HOUSE

It won't be Wooly's first time in the ring by any means (and let's be honest – For as much our fans love this wrestling-themed evening, it probably won't be his last, either!), so when he climbs under the ropes during this season's Battle Royale showdown with dozens of athletes from Rocky Mountain Pro Wrestling, fans can expect a whole bunch of high flying action! And with plenty of ringside supporters on the Mammoth squad, you never know who may find their way to the ring following another action-packed night of lacrosse, LOUD HOUSE style!

GAME 9 APRIL 13 - TUSK UP GAMES

Featuring a one-of-a-kind night full of fan-focused competitions, attendees inside the LOUD HOUSE during the team's regular season finale will be entertained throughout the evening by watching their fellow Mammoth supporters compete for a chance to win huge prizes! Unless they happen to be one of the hand-selected fans to take part in the games, themselves!

4 2024-25 COLORADO MAMMOTH MEDIA GUIDE

MEDIA INFORMATION

CREDENTIALS

Requests for all credentials must go through the Mammoth communications department. Full-season credentials will be granted to media that cover the Mammoth on a regular basis. Single-game credentials will be granted to media with a written request submitted at least 48 hours prior to game time. All credentials are issued at the sole discretion of the Colorado Mammoth. If interested in attending a Mammoth home game at Ball Arena, please reach out to James.Youness@ColoradoMammoth.com of the Colorado Mammoth.

MEDIA ENTRANCE

Members of the working media enter Ball Arena through the media entrance located at the truck docks on the northwest side of the arena.

PRESS ROOM

The working media room is located at floor level adjacent to the press dining room. Access to the working media room is reserved for those members of the media filing reports for daily news outlets. The Mammoth will rely on members to maintain a courteous, professional atmosphere in the working media room.

PRESS SEATING

Press seating at Ball Arena is located on the press box level.

PRESS DINING ROOM

The media dining area is located at the end of the hallway leading from the media entrance on the northwest side of Ball Arena. Food and beverages will be available to the working media beginning two hours prior to game-time.

PHOTOGRAPHERS

Only those photographers on assignment will be allowed access to designated photography locations at floor level and in overhead positions. Photography positions will be assigned by the Colorado Mammoth.

DRESSING ROOMS

The dressing rooms will be open after the game. Requests for individual interviews must go through the Mammoth communications staff. The officials' dressing room is off-limits to the media.

INTERVIEWS

Media requesting access to players or staff for interviews must contact James Youness (James.Youness@ColoradoMammoth.com) of the Colorado Mammoth. Select players will be available for postgame interviews within the Press Dining Room roughly 10 minutes following the conclusion of the game.



www.ColoradoMammoth.com



COLORADO MAMMOTH

Ball Arena | 1000 Chopper Circle | Denver, C0 80204 | 303.405.1100 www.ColoradoMammoth.com | Twitter: @Mammothlax Facebook.com/coloradomammoth | Instagram.com/coloradomammoth

EXECUTIVE STAFF

OwnerE. Stanley K	roenke
-------------------	--------

FRONT OFFICE STAFF

General Manager	Brad Self
Assistant General Manager	
Assistant General Manager	Andrew McBride
Head of Player Development	Scott Carnegie
Lacrosse Operations Sr. Coordinator	
Lacrosse Operations Assistant	Abe Gorjoux
Lacrosse Development Manager	Dillon Ward
Team Administrator Sr. Coordinator	Maddie Blair
Public Relations Sr. Coordinator	James Youness
Social Media Coordinator	Laken Barker

COACHING STAFF

Head Coach	Pat Coyle
Offensive Coordinator	
Defensive Coordinator	
Head of Sports Performance	Joel Raether
Head of Analytics/Western Scout	Ray Porcellato
Eastern Scout	

MEDICAL STAFF

Athletic Trainer	Mishaal Amjad
Team Ortho	Dr. Michelle Wolcott
Team Doctor	
Team Dentist	Dr. Eric Rysner
Team Chiropractor	Mat Mancuso
Massage Therapist	Anna Castellano

TEAM INFORMATION

Team Colors: Burgundy, Black, Silver and White Founded: 1987 (Relocated from Washington D.C. in 2003) Home Turf: Ball Arena / Practice Facility: Foothills Fieldhouse Broadcast Outlet: Altitude Sports & Entertainment Network, ESPN, ESPN+

2024-25 MEDIA GUIDE CREDITS

The 2024-25 Colorado Mammoth Media Guide was written and compiled by Travis Jenks and James Youness. Design and layout by Travis Jenks. Additional writing and editing by Joseph Huntley, Eli Madden, Laken Barker and the National Lacrosse League. Photographers include Jack Dempsey Photography and NLL Images. Physical copies of this document were printed at Ball Arena with assistance from Jeff Segura. Statistics provided by the Colorado Mammoth and National Lacrosse League. Special thanks to Rob Benson and the NLL Stats staff for their contributions. The information contained in this publication was compiled by the Colorado Mammoth Public Relations Department. Any commercial use of this information in whole or in part is prohibited without the prior written consent of the Colorado Mammoth Lacrosse Club.

6 2024-25 COLORADO MAMMOTH MEDIA GUIDE

KSE EXECUTIVE STAFF



E. STANLEY KROENKE OWNER/CHAIRMAN



JOSH KROENKE VICE CHAIRMAN

MATT BELL

SENIOR VICE PRESIDENT OF

VENUE OPERATIONS



KEVIN DEMOFF PRESIDENT OF TEAM AND MEDIA OPERATIONS



MIKE NEARY EXECUTIVE VICE PRESIDENT, BUSINESS OPERATIONS AND REAL ESTATE



DECLAN J. BOLGER SENIOR VICE PRESIDENT AND CHIEF MARKETING OFFICER



MICHAEL CEILLEY MARKETING AND MEDIA SALES



KEIRSTIN BECK

EXECUTIVE VICE PRESIDENT, GENERAL COUNSEL

MATT MAHONEY SENIOR VICE PRESIDENT OF PROJECT MANAGEMENT & DEVELOPMENT



KELLY BLAHA

CFO AND EVP SPORTS TEAMS,

MEDIA AND VENUES

SEAN REAM SENIOR VICE PRESIDENT OF TEAM TICKET SALES



MICHELE STURGELL SENIOR VICE PRESIDENT OF HUMAN **RESOURCES & EMPLOYMENT COUNSEL**



DEB DOWLING-CANINO VICE PRESIDENT, COMMUNITY RELATIONS EXECUTIVE DIRECTOR, **KROENKE SPORTS CHARITIES**







BRAD SELF GENERAL MANAGER

Brad Self enters his fourth season as the Mammoth's general manager since accepting the role in 2020. Set to also serve as the organization's governor for the first time, the former turf-side standout continues to expand his resume on both the team and league level.

During his time at the helm of the Mammoth front office, Self has landed several large free agent signings and trades, including deals to acquire forwards Zed Williams and Connor Robinson en route to assembling the proper pieces to help the organization capture the 2022 NLL Championship, its first since 2006.

Prior to his current role, Self served as the organization's assistant general manager and oversaw personnel decisions and front office business alongside Mammoth Head Coach Pat Coyle during the 2019-20 campaign. Self initially joined the organization as the team's youth lacrosse development manager in 2018, partnering with youth lacrosse programs in Colorado and interacting with youth athletes during camps, clinics and grassroots initiatives.

Self's professional box lacrosse career spanned 13 years, beginning with the Ottawa Rebel in 2002-03 and ending with the Colorado Mammoth in 2018-19. Selected by the



ANDREW MCBRIDE ASSISTANT GENERAL MANAGER

Andrew McBride returns for his sixth season with the Mammoth and second within his role as assistant general manager, having originally joined the coaching staff in July 2018. Working alongside former defenseman and head coach Pat Coyle as the team's defensive coordinator for four seasons in establishing one of the most consistent and feared defensive units in the NLL, McBride has transitioned his focus to scouting the team's next wave of talent, primarily focusing on Western Canada and NCAA prospects as the team continues to prepare for the 2024 NLL Entry Draft. McBride concluded his 13-year NLL career in 2015. The former Roughnecks defenseman spent his entire career in Calgary, leading

PAT COYLE Assistant general manager and head coach

Pat Coyle enters his fourth season as the Mammoth's assistant general manager. This season also represents Coyle's sixth full season as head coach and his tenth season coaching the Mammoth overall.

After serving as the organization's general manager since the 2018 season, Coyle transitioned his focus to coaching in July of 2020 as Brad Self was named general manager. After leading the team to a 7-6 record during the shortened 2019-20 NLL season, Coyle saw a majority of his squad return for a triumphant run in 2021-22. Despite finishing the regular season 10-8 and in third place of the West Conference, Coyle led his group to a 5-2 record in the postseason to help capture the organization's second NLL Championship and first since 2006. Eliminating the Calgary Roughnecks in the Quarterfinals, besting the San Diego Seals in a best-of-three West Conference Finals before upsetting the league's favorite to earn the honors Buffalo Bandits in the second round (18th overall) of the 2001 NLL Draft, Self spent most of his career – five seasons (2012-16) – with the Rochester Knighthawks, during which time he became a three-time NLL Champion (2012-14), the 2016 NLL Transition Player of the Year and a 2016 NLL All-Pro. Self spent four full seasons over two playing stints (2004-05, 2017-19) with the Mammoth, initially joining the team as a free agent in 2004, then returning in 2017 after being acquired in a trade with Buffalo.

Playing on the world stage, Self represented Canada with the national team at the World Indoor Lacrosse Championships in 2015, where the team captured gold. The Peterborough, Ontario native also played with the Peterborough Lakers Senior A lacrosse team in the MSL for 13 seasons (2003-07, 2009, 2011-17), winning the Gene Dopp Memorial Trophy as Top Rookie in the MSL in 2002 and hoisting Mann Cups with the Lakers in 2004, 2012 and 2017. During parts of his NLL career, Self played professional hockey in Germany for four seasons (2007-2011).

Brad and wife Alicia have two children: Coleman and Stella.

the Riggers as captain for five seasons. Twice an NLL champion (2004, 2009) and NLL All-Star (2008, 2011), McBride amassed 87 career points (19 goals, 68 assists) and 711 career loose balls in 198 regular season games; he also holds the franchise record for regular season games played. On the international level, McBride competed for the Irish National Team in the 2015 FIL World Lacrosse Championships, making it to the quarterfinals. A Ladner, British Columbia native, McBride also won the 2004 Presidents Cup with the Ladner Pioneers. He also continues to impact the Raiders Lacrosse Club's Jr. A program of the British Columbia Junior A Lacrosse League (BCJALL) as the organization's general manager

in the Buffalo Bandits in a Game 3 showdown at KeyBank Center, Coyle got the best out his players while continuing to build a championship culture.

A Mammoth player from 2005-2008, Coyle was named to the Mammoth's All-Decade Team in 2012. Coyle was the 2002 NLL Defensive Player of the Year in the inaugural season of the award. A five-time champion in his 12-year playing career, Coyle hoisted the Champion's Cup four times with the Toronto Rock (1999, 2000, 2002-03) and once with the Mammoth (2006). Coyle was inducted into the Canadian Lacrosse Hall of Fame in 2017. In 2014, Coyle became the first defenseman in league history to be inducted into the NLL Hall of Fame.

The bench boss also continues to make an impact in Canada's ever-talented lacrosse scene, most recently coaching the Jr. A Coquitlam Adanacs to a 2024 Minto Cup victory.

MAMMOTH COACHING Staff



JASON BISHOP OFFENSIVE COORDINATOR

Jason Bishop enters his fourth season with the Mammoth, having joined the coaching staff in October 2021 and helping the team capture its 2021-22 NLL Championship.

In his three seasons on the Mammoth bench, Colorado has managed to find its way to the NLL Finals in two of the three, as the offensive coordinator continues to challenge and motivate his 0-zone personnel. Able to get the best out of his group, Bishop helped transform the Mammoth's reputation for being known as a defense-first group to being a legitimate threat in transition and five-on-five sets since 2021.

Prior to his promotion, Bishop served as the organization's western scout for five seasons, regularly providing scouting reports from the greater BC area, scouting upcoming opponents and providing video breakdown for team personnel and front office staff. In more than 20 years behind the bench in various capacities and Canadian lacrosse programs, Bishop has helped lead many Canadian lacrosse teams to provincial and national championships, most recently coaching Mammoth players Tyson Gibson, Owen Down, Sean Kriwokon, Noah Lebar and Will Malcom with the Sr. A New Westminster Salmonbellies.

The former defenseman spent a majority of his Jr. and Sr. career playing as a defenseman with the Nanaimo Timbermen (WLA and WCSLA). Bishop competed for the Presidents Cup in 1992 with Nanaimo and played in the 1995 Mann Cup game with the New Westminster Salmonbellies..



DAN MACRAE

Dan MacRae enters his second season as defensive coordinator for the Mammoth after accepting the role in July of 2023. The Rochester Institute of Technology graduate is set to continue to thrive in his role with several seasons of coaching experience to his name at various levels of the game.

Spending three seasons coaching the Burlington Blaze Jr. A squad of the Ontario Junior Lacrosse League (OJLL) after representing the club as a player from 2007-09, he most recently stepped into an advising role with the organization during the 2024 season. Previously coaching the squad to a 19-7 regular season record en route to helping the franchise secure its first national title. Recently retiring from professional play in the summer of 2023, MacRae logged 119 points (29g, 90a), 850 loose balls, 197 caused turnovers and 108 penalty minutes during his 12-year career with the Calgary Roughnecks and New York Riptide. Adding seven points (1g, 6a), 92 loose balls, 25 caused turnovers and 21 penalty minutes in 25 career postseason games played, MacRae helped Calgary secured its most recent NLL Championship in 2019, chipping in three points (1g, 2a), 19 loose balls and six caused turnovers in four playoff appearances.



JOEL RAETHER HEAD OF SPORTS PERFORMANCE

Joel Raether has been with the Mammoth organization since 2007, working with the players to improve conditioning, nutrition and on-field performance and recently getting the team over the championship hump after seeing the team capture the league-best honors during the 2021-22 campaign.

An integral part of the team, in 2018, Raether received the Mammoth's President's Award: the team's highest honor recognizing the highest standard of excellence. Raether also serves as the Director of Sport Performance at Authentic Performance Center in Denver, Colorado. He served as the Education Programs Coordinator for the National Strength and Conditioning Association from 2009-2011. Having coached and trained athletes of all levels, Raether's coaching career includes stints as the assistant strength and conditioning coach for the University of Denver from 2002-2009 and the University of Nebraska Kearney from 2000-2002.

Raether earned his bachelor's and master's degree in exercise science from the University of Nebraska Kearney and is a certified strength and conditioning specialist with distinction (CSCS*D) by the National Strength and Conditioning Association. Raether has co-authored books and has published numerous peer reviewed articles and popular literature contributions, as well as training DVDs. He is a highly sought-after presenter who has presented nationally and internationally on sports performance. Raether is also the co-founder of Performance Sandbag Training Systems (PST) MAKING THE MAMMOTH

2024-25 ROSTER

NUMBER	PLAYER	ACQUIRED
2	Will Malcom	Drafted 1st overall (first round) by the Mammoth in the Panther City Lacrosse Club Dispersal Draft
3	Tim Edwards	Signed as a free agent prior to the 2018 NLL season
7	Owen Rahn	Drafted 17th overall (second round) by the Mammoth in the 2024 NLL Entry Draft
12	Sean Kriwokon	Drafted 43rd overall (third round) by the Mammoth in the 2023 NLL Entry Draft
13	Brett Craig	Drafted 26th overall (second round) by the Mammoth in the 2019 NLL Entry Draft
14	Warren Jeffrey	Drafted 6th overall (first round) by the Mammoth in the 2019 NLL Entry Draft
15	Damon Edwards	Signed as a free agent prior to the 2025 NLL season
16	Ryan Lee	Drafted 25th overall (third round) by the Mammoth in the 2017 NLL Entry Draft
17	Thomas Vela	Acquired from the Rochester Knighthawks via trade during the 2024 NLL season
18	Robert Hope	Drafted 7th overall (first round) by the Mammoth in the 2014 NLL Entry Draft
20	Owen Down	Drafted 15th overall (first round) by the Mammoth in the 2022 NLL Entry Draft
21	Ben McDonald	Drafted 34th overall (second round) in the 2023 NLL Entry Draft
23	Jordan Gilles	Drafted 52nd overall (sixth round) by the Mammoth in the 2015 NLL Entry Draft
27	Dalton Sulver	Signed as a free agent prior to the 2025 NLL season
28	Zed Williams	Acquired from the Georgia Swarm via trade prior to the 2020 NLL season
29	Nathan Whittom	Drafted 21st overall (second round) by the Mammoth in the 2024 NLL Entry Draft
30	Ethan Robertson	Drafted 44th overall (fourth round) by the Mammoth in the 2024 NLL Entry Draft
40	Connor Kelly	Acquired from the Albany FireWolves via trade prior to the 2024 NLL season
43	Tyson Gibson	Acquired from the New York Riptide via trade during the 2022 NLL season
45	Dillon Ward	Drafted 3rd overall (first round) by the Mammoth in the 2013 NLL Entry Draft
51	Eli McLaughlin	Drafted 4th overall (first round) by the Mammoth in the 2014 NLL Entry Draft
71	Jalen Chaster	Drafted 31st overall (second round) by the Mammoth in the 2020 NLL Entry Draft
89	Coonor Cook	Signed as a free agent prior to the 2025 NLL season
96	Connor Robinson	Acquired from the Saskatchewan Rush via trade prior to the 2020 NLL season

Entry Draft: 14 / Trade: 5 / Free Agent: 5

MAMMOTH PLAYERS



EDWARDS DEFENSEMAN

HEIGHT: 6'2" WEIGHT: 191 LBS **BORN: OCTOBER 8, 1992** SHOOTS: RIGHT **HOMETOWN: JAMESVILLE, NY COLLEGE / CLUB: CANISIUS COLLEGE** YEAR WITH THE MAMMOTH: SEVENTH

TRANSACTIONS

24, 2017.

Acquired by Colorado as a free agent on November

FO

Franchise all time leader in faceoff wins

Two-time Jamie Hanford Award recipient for Most Inpirational Player (2022, 2024).

CAREER

Colorado (2024): Recorded a personal-best four goals amongst his 10 points (4g, 10a) ... Ended the season with 1,314 faceoff wins en route to becoming the franchise's all-time leader ... Colorado (2023): Logged a career-best 11 points (0g, 11a), personal-best 138 loose balls, 12 caused turnovers and five blocked shots in 18 games played ... Went 276-447 (.617) at the faceoff circle during the regular season, later going 68-151 (.450) throughout seven postseason appearances and notching four points (3g, 1a), 44 loose balls, two caused turnovers, four blocked shots and two penalty minutes, including his first postseason goal May 5 against the San Diego Seals ... 2022 (Colorado): Played in 8 regular season games after suffering an injury Feb. 11 in Calgary ... returned for the regular season finale April 30 in Calgary, finished the season 86-175 in the circle (.491%), with 33 loose balls and four caused turnovers ... went 101-188 (.537%) on faceoffs and added five points (Og, 5a), 39 loose balls and two caused turnovers in seven postseason appearances... 2020 (Colorado): Played in all 13 games and secured 118 faceoff wins ... Recorded his 250th career loose ball against Calgary on December 21 at the Scotiabank Saddledome and won his 700th career faceoff February 29 at Ball Arena against the Philadelphia Wings... 2019 (Colorado): Recorded a career high faceoff-win percentage of 0.535...Won his 500th career faceoff on February 22 at SaskTel Centre playing the Saskatchewan Rush (9-7 L)...Set a career high in caused turnovers (21)...2018 (Colorado): Tallied the fifth best faceoff percentage in the league (.514) in 2018...Started in every game (18) for the first time in his career, scoring a career-high of three goals and tallying six points total (3 goals, 3 assists)...2017 (Buffalo): appeared in 12 games during his rookie season...Had the best faceoff percentage on the team (0.535) among players who took more than three faceoffs.

NLL STATISTICS

REGULAR SEASON TEAM PTS РІМ PPG PPA SHG GWG сто SPCT YEAR GP G A SHA LB TO s SOG COL .267 237-453 COL 276-447 COL з 86-175 COL .500 118-247 COL 189-353 COL з .273 224-436 BUF .667 184-344 n n CAREER TOTALS n n 1314-2455

YEAR	TEAM	GP	G	A	PTS	PIM	PPG	PPA	SHG	SHA	GWG	LB	TO	СТО	S	SPCT	SOG	FO
2023	COL	7	3	1	4	2	0	0	0	0	0	44	7	2	9	.333	9	68-151
2022	COL	7	0	5	5	0	0	0	0	0	0	39	3	2	1	0	0	101-188
2019	COL	2	0	1	1	0	0	0	0	0	0	7	1	1	0	0	0	16-37
2018	COL	1	0	0	0	0	0	0	0	0	0	6	0	1	0	0	0	19-31
CAREER TOTALS		17	3	7	10	2	0	0	0	0	0	96	11	6	10	.300	9	204-407





2 SEAN KIRWOKON DEFENSEMAN

HEIGHT: 6'4" WEIGHT: 215 LBS

BORN: MAY 16, 2002

SHOOTS: LEFT

HOMETOWN: AIRDRIE, AB

COLLEGE / CLUB: SIMON FRASER/OKOTOKS RAIDERS JR. "A"

YEAR WITH THE MAMMOTH: SECOND

TRANSACTIONS

Made his NLL debut Dec. 9, 2024 against the Georgia Swarm, where he recorded three loose balls

Selected by Colorado in the third round (43rd overall) of the 2023 NLL Entry Draft.

CAREER

Colorado (2024): Recorded seven points (2g, 5a), 47 loose balls, eight caused turnovers and three blocked shots during 12 games played during his rookie season ... Logged his first NLL goal Jan. 24 against the Vancouver Warriors.

NLL STATISTICS

REGULAR SEASON

YEAR	TEAM	GP	G	A	PTS	PIM	PPG	PPA	SHG	SHA	GWG	LB	TO	СТО	s	SPCT	SOG	FO
2024	COL	12	2	5	7	15	0	0	0	0	0	47	3	8	5	.400	4	0-0
CAREER TOTALS		12	2	5	7	15	0	0	0	0	0	47	3	8	5	.400	4	0-0

MAMMOTH PLAYERS C





HEIGHT: 6'5" WEIGHT: 215 LBS

BORN: DECEMBER 16, 1996

SHOOTS: LEFT

HOMETOWN: CALGARY, AB

COLLEGE / CLUB: SETON HALL UNIVERSITY

YEAR WITH THE MAMMOTH: FIFTH

FAST FACTS 2019 USILA All-American. Named 2019 G-MAC Defensive Athlete of the Year. TRANSACTIONS

Selected in the second round (26th overall) by Colorado in the 2019 NLL Entry Draft.

CAREER

Colorado (2024): Set new career-high totals with five goals, 12 assists, 17 points, 82 loose balls and 12 caused turnovers in 17 regular season games ... Colorado (2023): Logged one point (0g, 1a), 21 loose balls, four caused turnovers, three blocked shots and 11 penalty minutes in six regular season appearances ... Chipped in two loose balls and two penalty minutes in his lone postseason game played ... Colorado (2022): Missed the entire 2021-22 campaign due to injury ... Colorado (2020): Recorded four points (2g, 2a), 10 penalty minutes, 49 loose balls and 4 caused turnovers in eight games as a rookie ... Scored his first goal in his first game played December 21 against in his hometown against the Calgary Roughnecks.


NLL STATISTICS

REGULAR SEASON

YEAR	TEAM	GP	G	A	PTS	РІМ	PPG	PPA	SHG	SHA	GWG	LB	TO	СТО	s	SPCT	SOG	FO
2024	COL	17	5	12	17	11	0	0	1	0	0	82	14	12	11	.454	10	0-2
2023	COL	6	0	1	1	11	0	0	0	0	0	21	5	4	1	0	1	0-0
2020	COL	8	2	2	4	10	0	0	0	1	0	49	4	4	7	.286	5	0-0
CAREER TOTALS		31	7	15	22	32	0	0	1	1	0	152	23	20	19	.368	16	0-2

YEAR	TEAM	GP	G	A	PTS	PIM	PPG	PPA	SHG	SHA	GWG	LB	TO	СТО	S	SPCT	SOG	FO
2023	COL	1	0	0	0	2	0	0	0	0	0	2	1	0	0	0	0	0-0
CAREER TOTALS		1	0	0	0	2	0	0	0	0	0	2	1	0	0	0	0	0-0





WARREN JEFFREY DEFENSEMAN

HEIGHT: 6'3" WEIGHT: 226 LBS BORN: MARCH 19, 1997 SHOOTS: LEFT

HOMETOWN: MIMICO, ON

COLLEGE / CLUB: VERMONT

YEAR WITH THE MAMMOTH: FIFTH

FAST FACTS

First first-round defenseman selected by Colorado in an NLL Entry Draft since 2014. Selected sixth overall, Jeffrey Represents the earliest defenseman selected by Colorado in Mammoth history.

Dave Stilley Award recipient for Defensive Player of the Year (2023).

CAREER

Colorado (2024): Notched new career-best totals with six assists and seven points (1g, 6a) while tying his previous personal-high of 17 caused turnovers in 17 regular season appearances ... Colorado (2023): Recorded four points (1g, 3a), 73 loose balls, 17 caused turnovers (second most on team), 13 blocked shots and a team-high 36 penalty minutes in 18 games played ... Added a career-high six points (2g, 4a), 20 loose balls, six caused turnovers, two blocked shots and 14 penalty minutes seven postseason appearances ... Logged his first playoff goal May 13 against the Calgary Roughnecks ... 2022 (Colorado): Recorded a career-best five points (2g, 3a), 75 loose balls and 15 caused turnovers in 17 regular season games played ... Added one point (0g, 1a), 29 loose balls and nine caused turnovers in seven postseason appearances ... 2020 (Colorado): Recorded four points (1g, 3a), 37 loose balls and 11 penalty minutes in 13 games played ... Scored his first NLL point (assist) in his first appearance with the Mammoth on November 29 against the Saskatchewan Rush (8-7 L).

NLL STATISTICS

REGULAR SEASON


YEAR	TEAM	GP	G	A	PTS	PIM	PPG	PPA	SHG	SHA	GWG	LB	TO	СТО	s	SPCT	SOG	FO
2024	COL	17	1	6	7	25	0	0	0	0	0	68	6	17	5	.200	4	0-0
2023	COL	18	1	3	4	36	0	0	0	0	0	73	9	17	7	.143	6	0-0
2022	COL	17	2	3	5	42	0	0	0	0	2	75	6	15	7	.286	3	0-0
2020	COL	13	1	3	4	11	0	0	0	0	0	37	3	5	3	.333	2	0-0
CAREER TOTALS		65	5	15	20	114	0	0	0	0	2	253	24	54	22	.227	15	0-0

POSTSEASON

YEAR	TEAM	GP	G	A	PTS	PIM	PPG	PPA	SHG	SHA	GWG	LB	TO	СТО	S	SPCT	SOG	FO
2023	COL	7	2	4	6	14	0	0	0	0	0	20	2	6	2	.100	2	0-0
2022	COL	7	0	1	1	10	0	0	0	0	0	29	3	9	2	0	2	0-0
CAREER TOTALS		14	2	5	7	24	0	0	0	0	0	49	5	15	4	.500	4	0-0

TRANSACTIONS Selected in the first round (6th overall) by Colorado in the 2019 NLL Entry Draft.

MAMMOTH PLAYERS C





HEIGHT: 5'11" WEIGHT: 179 LBS

BORN: MAY 6, 1994

SHOOTS: RIGHT

HOMETOWN: NEWMARKET, ON

COLLEGE / CLUB: ROCHESTER INSTITUTE OF TECHNOLOGY

YEAR WITH THE MAMMOTH: SEVENTH

FAST FACTS

Only player the Mammoth selected in the 2018 NLL Entry Draft to start the regular-season on the active roster.

Rochester Institute of Technology all-time leading scorer with 373 points (237 goals, 136 assists) and the first player in program history to surpass the 300-point barrier.

Gary Gait Award Recipient for team's Most Valuable Player (2022), Jamie Hanford Award Recipient for Most Inspirational Player (2023), Two-time John Grant Jr. Award Recipient for Offensive Player of the Year (2020, 2022).

TRANSACTIONS

Selected by Colorado in the third round (25th overall) of the 2017 NLL Entry Draft.

CAREER

Colorado (2024): Missed entire 23-24 campaign on the team's Injured Reserve List ... Colorado (2023): Spent a majority of the 22-23 season on the Injured Reserve List ... Returned to log 39 points (6g, 33a) and 26 loose balls in the final six regular season games ... Paced the team in postseason scoring with 35 points (11g, 24a) and added 20 loose balls ... Colorado (2022): Recorded a personal and franchise-best 119 points (34g, 85a) in 18 regular season games, breaking John Grant Jr.'s previous record of 116, Added a career-best 10 points (2g, 8a) in quarterfinal matchup against Calgary before missing the remainder of the postseason due to injury ... Colorado (2020): Paced the Mammoth in goals (25) points (25g, 35a) and power-play goals (6) ... Finished the season tied with Eli McLaughlin for a team-best 11 power-play assists ... Recorded new personal single-season point and assists totals in 13 games ... Recorded his 100th career point Jan 18 against the Saskatchewan Rush (12-6 W) ... 2019 (Colorado): Scored the third-most Mammoth goals (27) and assists (32), posting the second most points (59) on the team...Scored the third-most shorthanded goals (3) in the league...Completed his first career hat trick on March 16 at Scotiabank Saddledome playing the Calgary Roughnecks (11-9 W)...2018 (Colorado): Scored 11 points (5 goals, 6 assists) through six games, scoring four points (2 goals, 2 assists) in his first NLL appearance during the Mammoth's season opener against the Vancouver Stealth at the Langley Events Centre on December 8, 2017 (15-8 W) ... Was the Mammoth's only 2017 draft pick to start the 2018 season on the active roster.

NLL STATISTICS

COI

2018

CAREER TOTALS

0

10

0

18

0

35

0

53

0

0

0

2

0

9

٥

0

0

0

0

0

REGULAR SEA	SON																	
YEAR	TEAM	GP	G	A	PTS	PIM	PPG	PPA	SHG	SHA	GWG	LB	TO	СТО	s	SPCT	SOG	FO
2023	COL	6	6	33	39	2	2	8	0	2	0	26	29	3	63	.095	46	0-0
2022	COL	18	34	85	119	13	5	13	1	2	0	68	65	3	251	.135	178	0-0
2020	COL	13	25	35	60	4	6	11	1	0	0	63	39	2	168	.149	110	0-0
2019	COL	18	27	32	59	4	0	3	3	0	0	72	47	3	161	.168	112	0-0
2018	COL	6	5	6	11	2	1	0	0	0	0	13	9	2	51	.098	30	0-0
CAREER TOTALS		61	97	191	288	25	14	35	5	4	2	242	189	13	694	.140	476	0-0
OSTSEASON																		
YEAR	TEAM	GP	G	A	PTS	PIM	PPG	PPA	SHG	SHA	GWG	LB	то	СТО	s	SPCT	SOG	FO
2023	COL	7	11	24	35	4	1	8	1	0	0	20	28	1	68	.162	40	0-0
2022	COL	1	2	8	10	0	0	1	0	0	0	2	4	0	14	.143	11	0-0
2019	COL	2	5	3	8	0	1	0	0	0	0	4	2	1	26	.192	18	0-0

0

108

0

.167

0

69

0-0

0-0

0

2

0

34

0

26







HEIGHT: 5'9" WEIGHT: 185 LBS

BORN: SEPT. 26, 2002

SHOOTS: LEFT

HOMETOWN: BRUNABY, BC

COLLEGE / CLUB: ROCHESTER KNIGHTHAWKS

YEAR WITH THE MAMMOTH: SECOND

TRANSACTIONS

Made his NLL debut Jan. 7, 2023 with the Rochester Knighthawks against Panther City Lacrosse Club, where he recorded one assist.

Acquired by Colorado from the Calgary Roughnecks in exchange for forward Brett McIntyre

CAREER

FAST FACTS

Colorado (2024): Notched a career-high nine points (1g, 8a), 14 loose balls and one caused turnover in seven appearances ... Rochester (2023): Recorded his first NLL goal Feb. 13 with the Rochester Knighthawks against the Halifax Thunderbirds ... Completed his rookie season with four points (2g, 2a), 10 loose balls and two penalty minutes in four games played.

NLL STATISTICS

REGULAR SEASON

YEAR	TEAM	GP	G	A	PTS	PIM	PPG	PPA	SHG	SHA	GWG	LB	TO	СТО	S	SPCT	SOG	FO
2024	COL	7	1	8	9	0	0	1	0	0	0	14	11	1	40	.025	26	0-0
2023	ROC	4	2	2	4	2	0	0	1	0	0	10	10	0	23	.087	16	0-0
CAREER TOTALS		11	3	10	13	2	0	1	1	0	0	24	21	1	63	.048	42	0-0

MAMMOTH PLAYERS C



B ROBERT HOPE DEFENSEMAN

HEIGHT: 6'3" WEIGHT: 183 LBS

BORN: JULY 29, 1991

SHOOTS: LEFT

HOMETOWN: PETERBOROUGH, ON

COLLEGE / CLUB: PFEIFFER UNIVERSITY

YEAR WITH THE MAMMOTH: TENTH

FAST FACTS

Four-time Dave Stilley Award recipient for Mammoth Defensive Player of the Year (2016, 2018, 2019, 2020). Four-time Jay Jalbert Award recipient for Mammoth Teammate of the Year (2017, 2018, 2019, 2022). Four-time Mann Cup winner with the Peterborough Century 21 Lakers (2017, 2018, 2019, 2022).

TRANSACTIONS

Selected by Colorado in the first round (seventh overall) in the 2014 NLL Entry Draft; was the first defender selected in the 2014 NLL Entry Draft.

CAREER

Colorado (2024): Tied his career-high point total with 13 points (0g, 13a) in 18 games played ... Paced the team with 133 loose balls, 24 caused turnovers and a NLL-best 28 blocked shots ... Colorado (2023): Logged 11 points (1g, 10a), a career-best 154 loose balls, 18 caused turnovers, 14 blocked shots and 16 penalty minutes in 18 regular season appearances ... Recorded his 1,000th career loose ball April 29 against the San Diego Seals ... Colorado (2022): Paced the Mammoth in loose balls (128: fourth-consecutive year leading team) and caused turnovers (27) in 18 games played ... Added six points (0g, 6a), 69 loose balls and nine caused turnovers in seven postseason appearances ... Recorded his 1,000th career loose balls of nine acused turnovers in seven postseason appearances ... Added six points (0g, 6a), 69 loose balls and nine caused turnovers in seven postseason appearances ... Colorado (2020): Paced the Mammoth in loose balls (114: third-consecutive year leading team), caused turnovers (10) and penalty minutes (22) in 13 games played ... Finished the season tied with the third-most loose balls (114) among NLL players ... 2019 (Colorado): Led the Mammoth in loose balls recovery for the second-straight year (138)...2018 (Colorado): Led the Mammoth and was fourth in the NLL with career highs in loose balls (151) and caused turnovers (31)...tied his single game record with 14 loose balls against Vancouver on January 26, 2018, which resulted in a 14-13 Mammoth win...set career highs in assists (12) and points (13)...2017 (Colorado): Recovered the second most loose balls for the Mammoth (122) and tied for the second most caused turnovers (28)....2016 (Colorado): Played four games in which he scooped double-digit loose balls, including the season opener against the Georgia Swarm on January 1 at Pepsi Center in which he posted a career single-game high of 14 loose balls recovered (15-16 W)....2015 (Colorado): Established a new NLL rookie record with 28 caused turnovers (215 ont Jepsi Center playing the Vancouver

NLL STATISTICS

REGULAR SEASON

YEAR	TEAM	GP	G	A	PTS	PIM	PPG	PPA	SHG	SHA	GWG	LB	TO	СТО	s	SPCT	SOG	FO
2024	COL	18	0	13	13	14	0	0	0	1	0	133	7	24	1	0	0	1-1
2023	COL	18	1	10	11	16	0	0	0	1	0	154	18	18	4	.250	2	0-0
2022	COL	15	0	6	6	16	0	0	0	2	0	128	14	27	8	0	5	0-0
2020	COL	13	0	3	3	22	0	0	0	0	0	114	10	10	4	0	3	0-0
2019	COL	18	1	4	5	16	0	0	0	0	0	138	12	13	5	.200	5	0-0
2018	COL	18	1	12	13	22	0	0	0	2	2	151	17	31	5	.200	3	0-0
2017	COL	18	0	10	10	14	0	1	0	3	3	122	18	28	3	0	1	0-0
2016	COL	18	1	9	10	8	0	0	0	0	0	128	13	24	3	.333	3	0-0
2015	COL	17	0	5	5	15	0	0	0	0	0	72	11	28	3	0	2	0-0
CAREER TOTALS		153	4	72	76	143	0	1	0	9	1	1,140	120	203	36	.111	24	1-1

YEAR	TEAM	GP	G	A	PTS	PIM	PPG	PPA	SHG	SHA	GWG	LB	TO	СТО	s	SPCT	SOG	FO
2023	COL	7	0	3	3	6	0	0	0	2	0	49	5	10	2	0	2	0-0
2022	COL	7	0	6	6	6	0	0	0	0	0	59	6	9	1	0	1	0-0
2019	COL	2	0	1	1	0	0	0	0	0	0	14	1	1	0	0	0	0-0
2018	COL	1	0	0	0	0	0	0	0	0	0	7	0	2	0	0	0	0-0
2017	COL	3	0	1	1	2	0	0	0	1	1	9	0	5	0	0	0	0-0
2016	COL	1	0	0	0	4	0	0	0	0	0	7	1	3	0	0	0	0-0
2015	COL	1	0	0	0	0	0	0	0	0	0	3	0	1	0	0	0	0-0
CAREER TOTALS		22	0	11	11	18	0	0	0	2	1	148	13	33	3	0	3	0-0





20 OWEN DOWN DEFENSEMAN

HEIGHT: 6'5" WEIGHT: 200 LBS

BORN: MAY 10, 1999

SHOOTS: RIGHT

HOMETOWN: SCARBOROUGH, ON

COLLEGE / CLUB: ROBERT MORRIS UNIVERSITY

YEAR WITH THE MAMMOTH: SECOND

FAST FACTS

Made his NLL debut Jan. 6, 2024 against the Buffalo Bandits, where he recorded three loose balls, one blocked shot and one caused turnover.

TRANSACTIONS

Drafted 1st overall (first round) by the Mammoth in the Panther City Lacrosse Club Dispersal Draft.

CAREER

Colorado (2024): Notched three points (1g, 2a), 21 loose balls, six caused turnovers and three blocked shots in eight regular season appearances as a rookie ... Logged his first NLL goal April 20 against the Halifax Thunderbirds.

NLL STATISTICS

YEAR	TEAM	GP	G	A	PTS	PIM	PPG	PPA	SHG	SHA	GWG	LB	TO	СТО	s	SPCT	SOG	FO
2024	COL	8	1	2	3	8	0	0	0	0	0	21	4	6	2	.500	2	0-0
CAREER TOTALS		8	1	2	3	8	0	0	0	0	0	21	4	6	2	.500	2	0-0

MAMMOTH PLAYERS C



21 BEN MCDONALD DEFENSEMAN

HEIGHT: 6'1" WEIGHT: 200 LBS

BORN: JANUARY 2, 2002

SHOOTS: RIGHT

HOMETOWN: DELTA, BC

COLLEGE / CLUB: DELTA/OKOTOKS RAIDERS JR. "A"

YEAR WITH THE MAMMOTH: SECOND

TRANSACTIONS

Made his NLL debut March 23, 2024 against the Rochester Knighthawks, where he recorded one point (1g, 0a) and one loose ball.

Drafted 34th overall (second round) in the 2023 NLL Entry Draft

CAREER

Colorado (2024): Recorded three points (1g, 2a) and 11 loose balls via limited playing time in five regular season appearances ... Logged his career-first goal during his NLL debut March 23, 2024 against the Rochester Knighthawks.

NLL STATISTICS

REGULAR SEASON

YEAR	TEAM	GP	G	A	PTS	PIM	PPG	PPA	SHG	SHA	GWG	LB	TO	СТО	S	SPCT	SOG	FO
2024	COL	5	1	2	3	0	0	1	0	0	0	11	11	0	26	0.039	16	0-0
CAREER TOTALS		5	1	2	3	0	0	1	0	0	0	11	11	0	26	0.039	16	0-0





23 JORDAN GILLES DEFENSEMAN

HEIGHT: 5'11" WEIGHT: 200 LBS

BORN: OCTOBER 5, 1994

SHOOTS: RIGHT

HOMETOWN: RICHMOND, BC

COLLEGE / CLUB: DELTA ISLANDERS

YEAR WITH THE MAMMOTH: NINTH

TRANSACTIONS

Selected in the sixth round (52nd overall) by Colorado in the 2015 NLL Entry Draft.

FAST FACTS

Recipient of the 2015 British Columbia Jr. "A" Lacrosse League's Keith McEachren Trophy as the league's Most Sportsmanlike Player.

Won back-to-back BCJALL titles with the Coquitlam Adanacs in 2013 and 2014. Dave Stilley Award recipient for Defensive Player of the Year (2024).

CAREER

NLL STATISTICS

REGULAR	SEASON
---------	--------

YEAR	TEAM	GP	G	A	PTS	PIM	PPG	PPA	SHG	SHA	GWG	LB	TO	СТО	s	SPCT	SOG	FO
2024	COL	17	4	9	13	31	0	0	1	0	0	116	11	17	18	.222	12	0-0
2023	COL	18	3	7	10	9	0	0	0	0	0	92	7	12	12	.250	10	1-2
2022	COL	16	5	4	9	2	0	0	1	0	0	100	12	20	22	.227	18	0-0
2020	COL	13	5	2	7	6	0	0	0	1	1	68	4	9	14	.357	12	0-1
2019	COL	18	3	1	4	2	0	0	0	0	0	78	11	12	23	.130	17	0-0
2018	COL	18	3	5	8	2	1	0	2	0	0	87	10	13	20	.150	9	0-0
2017	COL	17	3	5	8	4	0	0	0	0	0	58	6	23	17	.176	12	1-1
2016	COL	17	8	2	10	4	0	0	0	0	0	66	9	17	22	.364	15	0-0
CAREER TOTALS		134	34	35	69	60	1	0	4	1	1	665	70	123	148	.230	105	2-4

POSTSEASON

YEAR	TEAM	GP	G	A	PTS	PIM	PPG	PPA	SHG	SHA	GWG	LB	TO	СТО	S	SPCT	SOG	FO
2023	COL	7	2	3	5	2	0	0	0	1	0	47	5	7	8	.250	3	0-0
2022	COL	7	2	4	6	0	0	0	0	0	0	39	4	7	11	.182	9	0-0
2019	COL	2	0	0	0	0	0	0	0	0	0	2	1	2	0	0	0	0-0
2018	COL	1	0	0	0	0	0	0	0	0	0	14	3	0	3	0	1	0-0
2017	COL	3	2	0	2	0	0	0	0	0	0	14	1	1	5	.400	4	0-0
2016	COL	1	0	0	0	0	0	0	0	0	0	5	1	0	0	0	0	0-0
CAREER TOTALS		21	6	7	13	2	0	0	0	1	0	121	15	17	27	.222	17	0-0

20 2024-25 COLORADO MAMMOTH MEDIA GUIDE

MAMMOTH PLAYERS C



28 ZED WILLIAMS FORWARD

HEIGHT: 6'2" WEIGHT: 245 LBS

BORN: MAY 23, 1995

SHOOTS: RIGHT

HOMETOWN: SILVER CREEK, NY

COLLEGE / CLUB: VIRGINIA

YEAR WITH THE MAMMOTH: FOURTH

TRANSACTIONS

the 2020 NLL Draft.

Acquired by Colorado from the Georgia Swarm in exchange for Dan Coates and a first-round selection in

Drafted by the Georgia Swarm in the first round (4th overall) of the 2017 NLL Entry Draft. Captured two PLL Championships with Whipsnakes LC (2019, 2020).

CAREER

FAST FACTS

Colorado (2024) Recorded 55 points (30g, 25a) and 75 loose balls during his third season with Colorado ... Notched his 200th career NLL point April 5 against the Buffalo Bandits ... Recorded his 100th career NLL goal Feb. 23 against the New York Riptide ... Colorado (2023): Produced a career-best 71 points (37g, 34a) and personal-high 91 loose balls in 17 games played ... Recorded his 100th career goal April 29 against the San Diego Seals ... Added 28 points (12g, 16a) and 30 loose balls in seven postseason appearances ... Colorado (2022): Tied his career-best 45 points (20g, 25a), 54 loose balls and five caused turnovers in 16 regular season appearances, his first with Colorado ... Added a career-best 37 points (20g, 17a) and 37 loose balls in seven playoff games ... Georgia (2020): Logged 30 points (18g, 12a) and 57 loose balls in 12 regular season games ... Georgia (2019): Tied career-best 45 points (22g, 23a) and added personal-best 69 loose balls in 18 regular season games ... Georgia (2018): Logged eight points (5g, 30) and 41 loose balls in 9 regular season games as a rookie.

NLL STATISTICS

REGULAR SEASON

	YEAR	TEAM	GP	G	A	PTS	PIM	PPG	PPA	SHG	SHA	GWG	LB	TO	СТО	s	SPCT	SOG	FO
	2024	COL	17	30	25	55	18	5	5	1	1	0	75	52	3	199	.151	140	0-0
	2023	COL	17	37	34	71	19	7	9	4	1	2	91	56	6	220	.168	155	0-0
	2022	COL	16	20	25	45	13	2	4	0	0	0	54	58	5	162	.163	123	0-0
	2020	GRG	12	18	12	30	4	0	1	0	0	0	57	27	1	104	.173	80	0-0
	2019	GRG	18	22	23	45	11	0	0	0	2	0	69	23	4	124	.177	124	0-0
	2018	GRG	9	5	3	8	4	0	1	0	2	0	41	8	7	16	.313	14	0-0
C	AREER TOTALS		73	112	97	209	56	12	16	5	6	2	333	166	21	663	.169	513	0-0

YEAR	TEAM	GP	G	A	PTS	PIM	PPG	PPA	SHG	SHA	GWG	LB	TO	СТО	s	SPCT	SOG	FO
2023	COL	7	12	16	28	4	2	6	0	0	1	30	20	2	103	.117	80	0-0
2022	COL	7	20	17	37	2	1	0	0	0	2	37	12	1	112	.179	83	0-0
2019	GRG	1	1	0	1	0	0	0	0	0	0	2	3	0	5	.200	3	0-0
CAREER TOTALS		15	33	33	66	6	3	6	0	0	3	69	35	3	220	.150	166	0-0







HEIGHT: 5'11" WEIGHT: 193 LBS

BORN: MARCH 31, 1995

SHOOTS: RIGHT

HOMETOWN: EASTON, CT

YEAR WITH THE MAMMOTH: SECOND

FAST FACTS

Originally selected by the San Diego Seals in the third round (33rd overall) of the 2018 NLL Entry Draft.

Ranked second in team points (64) and goals (39) during his first season with Colorado.

CAREER

Colorado (2024): Notched 64 points (39g, 25a) in 15 regular season appearances during his first season with the Mammoth ... Logged at least two points in each of the 15 games he participated in ... Albany (2023): Recorded a career-high and team-best 67 points (35g, 32) in 16 regular season games with the Albany FireWolves ... New York (2020): Produced 39 points (15g, 24a) and a career-best 65 loose balls during the pandemic-shortened season with the New York Riptide ... San Diego (2019): Managed 17 points (9g, 8a), 20 loose balls and three caused turnovers in seven games during his rookie campaign with the San Diego Seals.

NLL STATISTICS

REGULAR SEASON

YEAR	TEAM	GP	G	A	PTS	PIM	PPG	PPA	SHG	SHA	GWG	LB	TO	СТО	S	SPCT	SOG	FO
2024	COL	15	39	25	64	6	5	8	1	0	0	61	60	5	202	.193	136	0-0
2023	ALB	16	35	32	67	8	8	6	2	3	1	58	61	1	196	.179	142	0-0
2020	NY	12	15	24	39	8	3	7	1	1	0	65	19	0	131	.115	79	0-0
2019	SD	7	9	8	17	0	0	0	1	0	0	20	12	3	61	.148	43	0-0
CAREER TOTALS		50	98	89	187	22	16	21	5	4	1	204	152	9	590	.166	400	0-0

TRANSACTIONS

Acquired by Colorado from the Albany FireWolves in exchange for Colorado's first-round selection in the 2023 NLL Entry Draft. .

MAMMOTH PLAYERS (



43 TYSON GIBSON FORWARD

HEIGHT: 6'1" WEIGHT: 175 LBS

BORN: OCTOBER 10, 1996

SHOOTS: RIGHT

HOMETOWN: MAPLE, ON

YEAR WITH THE MAMMOTH: FOURTH

FAST FACTS

Originally drafted by the New York Riptide in the 2020 NLL Entry Draft (first round, 1st overall) Named 2020 NLL Rookie of the Year

TRANSACTIONS

Acquired by Colorado from the New York Riptide on March 15 in exchange for forward Tyler Digby, defenseman Ron John and a first-round selection in the 2024 NLL Entry Draft.

CAREER

Colorado (2024): Set career-high totals with 21 goals, 34 assists, 55 points and 66 loose balls in 18 regular season appearances ... Recorded his 100th career assist April 5 against the Buffalo Bandits ... Colorado (2023): Recorded 24 points (7g, 17a) and 31 loose balls in nine regular season games played ... Added eight points (4g, 4a) and 13 loose balls in six postseason appearances ... Scored 100th career point April 15th against the San Diego Seals ... Colorado (2022): Played in 11 games with the New York Riptide before being acquired by Colorado March 15 ... Logged 42 points (12g, 30) and 52 loose balls in 18 games played before notching 20 points (6g, 14a) and 16 loose balls during the team's championship run ... New York (2020): Produced a career-high 43 points (16g, 27a) and 53 loose balls in 12 games played with the Riptide.

NLL STATISTICS

REGULAR SEASON

YEAR	TEAM	GP	G	A	PTS	PIM	PPG	PPA	SHG	SHA	GWG	LB	TO	СТО	s	SPCT	SOG	FO
2024	COL	18	21	34	55	0	6	10	0	1	2	66	46	1	139	.151	97	0-0
2023	COL	9	7	17	24	0	1	3	0	1	0	31	21	1	54	.130	41	0-0
2022	тот	18	12	30	42	2	2	3	0	0	1	52	19	4	112	.107	84	0-0
2020	NY	12	16	27	43	4	5	4	0	0	0	53	24	0	138	.116	101	0-0
CAREER TOTALS		57	56	108	164	6	14	20	0	2	3	202	110	6	443	.126	323	0-0

YEAR	TEAM	GP	G	A	PTS	PIM	PPG	PPA	SHG	SHA	GWG	LB	TO	СТО	s	SPCT	SOG	FO
2023	COL	6	4	4	8	0	2	0	0	0	0	13	4	0	34	.118	22	0-0
2022	COL	7	6	14	20	0	2	2	0	0	0	14	13	0	32	.188	24	0-0
CAREER TOTALS		13	10	18	28	0	4	2	0	0	0	27	17	0	66	.152	46	0-0







HEIGHT: 6'5" WEIGHT: 225 LBS

BORN: MARCH 28, 1991

SHOOTS: RIGHT

HOMETOWN: ORANGEVILLE, ON

COLLEGE / CLUB: BELLARMINE UNIVERSITY

YEAR WITH THE MAMMOTH: ELEVENTH

FAST FACTS

Five-time Gary Gair Award Recipient for teams Most Valuable Player (2017, 2018, 2020, 2022, 2023). Five-time NLL All-Pro selection (2016-2018, 2020, 2022).

TRANSACTIONS Selected third overall by the Mammoth in the 2013 NLL Entry Draft, becoming the first goaltender to be drafted in the top three since Gee Nash (2nd overall) in 1999.

2022 NLL Finals MVP.

CAREER 2024 (Colorado): Recorded 492 saves while posting a 4-9 record, 12.32 goals-against average and .757 save percentage in 15 games played ... Colorado (2023): Produced a 9-7 regular season record in nearly 955 minutes of action ... Logged six points (0g, 6a), 632 saves, an 11.19 goals-against average and .780 save percentage in 17 starts ... Notched his 900th career save April 29 against the San Diego Seals ... Posted a 4-3 playoff record, including 285 saves, a 10.77 goals-against average and .792 save percentage ... Colorado (2022): Amassed a 9-7 record, 10.22 goals-against average and .804 save percentage ... Posted a 5-2 record, 11.22 goals-against average and .785 save percentage en route to being named the 2022 NLL Finals MVP ... Colorado (2020): Posted a career-best 9.62 goals-against average and .816% save percentage in 13 games played ... Recorded his 50th career victory and tallied his 4,000th career save February 15 against the San Diego Seals (10-7 W) 2019 (Colorado): Had the second-lowest goals against (174) among NLL starting goaltenders, holding opponents under 10 goals in six regular-season games, and holding Calgary to just 8 goals in the lowest-scoring West Division Final since 2009...2018 (Colorado): Recorded career highs in minutes played (981:41), wins (10) and saves (645)...101wed the second-least goals (181) among NLL goaltenders who appeared in 18 games...2017 (Colorado): Recorded career highs in minutes played (981:41), wins (10) NLL goaltenders who played more than 200 minutes, three-thousandths behind the leader...Finished second in goals-against-average (10.89), seven-hundredths shy of the top spot...Set NLL goaltenders who played more than 200 minutes, three-thousandths behind the leader...Finished second in goals-against-average (10.89), seven-hundredths shy of the top spot...Set a single-game record in saves (56) against Saskatchewan which resulted in an 8-7 Mammoth loss; Ward was named First Star of the game...2016 (Colorado): Led the NLL with an .800 save percentage...His 10.33 goals-against average (2nd in the NLL) was three-hundredths from the League lead... Didn't record a losing decision during a span of more than two months, from the February 13 win against Calgary to the April 15 loss against Saskatchewan.

NLL STATISTICS

REGULAR SEASON

YEAR	TEAM	MIN	w	L	GA	GAA	SV	SV%
2024	COL	769 min 39 sec	4	9	158	12.32	492	.757
2023	COL	954 MIN 44 SEC	9	7	178	11.19	632	.780
2022	COL	985 MIN 53 SEC	9	7	168	10.22	688	.804
2020	COL	729 MIN 51 SEC	6	6	117	9.62	520	.816
2019	COL	963 MIN 01 SEC	5	11	174	10.84	599	.775
2018	COL	981 MIN 41 SEC	10	6	181	11.06	645	.781
2017	COL	909 MIN 05 SEC	9	6	165	10.89	632	.793
2016	COL	743 MIN 20 SEC	7	3	128	10.33	511	.800
2015	COL	827 MIN 03 SEC	7	6	173	12.55	547	.760
2014	COL	901 MIN 13 SEC	7	7	174	11.58	592	.773
CAREER TOTALS		8765 min 31 sec	73	68	1,616	11.06	5,858	0.784

POSTSEASON

YEAR	TEAM	MIN	w	L	GA	GAA	SV	SVº/o
2023	COL	417 MIN 46 SEC	4	3	75	10.77	285	.792
2022	COL	422 MIN 26 SEC	5	2	79	11.22	289	.785
2019	COL	124 MIN 04 SEC	1	1	18	8.70	90	.833
2018	COL	59 MIN 58 SEC	0	1	13	13.01	31	.705
2017	COL	173 MIN 58 SEC	1	2	38	13.11	115	.752
2016	COL	70 MIN 17 SEC	0	1	11	9.39	47	.810
2015	COL	27 MIN 45 SEC	0	1	7	15.14	21	.750
2014	COL	60 MIN 29 SEC	0	1	16	15.87	42	.724
CAREER TOTALS		1358 mins 23 sec	11	12	257	11.37	920	0.782

24 2024-25 COLORADO MAMMOTH MEDIA GUIDE

MAMMOTH PLAYERS



51 ELI MCLAUGHLIN FORWARD

HEIGHT: 6'1" WEIGHT: 185 LBS

BORN: AUGUST 25, 1993

SHOOTS: LEFT

HOMETOWN: SURREY, BC

COLLEGE / CLUB: COQUITLAM ADANACS

YEAR WITH THE MAMMOTH: TENTH

TRANSACTIONS

Selected by the Mammoth in the first round (fourth overall) in the 2014 NLL Entry Draft.

Named to NLL All-Pro Second Team in 2019.

Two-time Gary Gait Award recipient for Most Valuable Player (2019, 2024).

Three-time John Grant Jr. Award recipient for Offensive Player of the Year (2019, 2023, 2024). Franchise's all-time leading goal-scorer.

CAREER

2024 (Colorado): Led the team with 43 goals and 50 assists as he posted new career-high totals across the board, including a personal-best 93 points ... Completed his 150th career NLL game April 13 against the Las Vegas Desert Dogs ... Colorado (2023): Tied his career-high total of 83 points (44g, 39a) while setting a new personal-best goal count ... Recorded 65 loose balls and five caused turnovers in 17 games played ... Added 33 points (16g, 17a) and 17 loose balls in seven postseason appearances ... Colorado (2022): Recorded 83 points (38g, 45a) and 66 loose balls in 18 regular season appearances ... and excert and the second in points (2020): Recorded 51 points (15g, 36a) in 13 games played, ranking second among Mammoth scorers ... Paced the Mammoth with 36 assists and tied Ryan Lee to lead the team with 11 power-play goals ... Earned his 300th career point at Ball Arena against the Buffalo Bandits on January 25 (13-12 OTL) ... 2019 (Colorado): Led Colorado (210, Sing the second most Mammoth players The league....Talled his 100th goal on January 12 at Pepsi Center playing the Toronto Rock....2018 (Colorado): Tied his career-high in goals (29), scoring the the third most Mammoth goals, and set a career records set in goals and assists (29G, 43A)....Scored a single-game high with seven goals against the Calgary Roughnecks on March 3, 2017 which resulted in an 18-9 Mammoth win.

NLL STATISTICS

REGULAR SEASON

EUULAR JEA	IJUN																	
YEAR	TEAM	GP	G	A	PTS	PIM	PPG	PPA	SHG	SHA	GWG	LB	TO	СТО	s	SPCT	SOG	FO
2024	COL	18	43	50	93	2	10	11	3	1	1	74	53	7	290	.148	209	0-0
2023	COL	17	44	39	83	2	13	11	0	1	1	65	49	5	250	.176	179	0-0
2022	COL	18	38	45	83	6	5	7	1	1	4	66	40	4	191	.199	141	0-0
2020	COL	11	15	36	51	2	3	11	0	3	1	42	50	1	141	.106	106	0-0
2019	COL	16	35	41	76	8	8	10	0	0	4	58	60	9	208	.168	134	0-0
2018	COL	18	29	20	49	12	11	4	1	1	1	46	37	5	177	.164	107	0-0
2017	COL	18	29	43	72	0	9	13	0	1	1	59	37	5	156	.186	104	0-0
2016	COL	18	21	19	40	0	9	3	0	1	1	45	34	3	108	.194	80	0-0
2015	COL	17	15	23	38	0	4	3	0	0	0	32	24	4	89	.169	66	0-0
CAREER TOTALS		151	269	316	585	21	72	73	5	9	18	493	384	43	1,610	.167	1,126	0-0

YEAR	TEAM	GP	G	A	PTS	PIM	PPG	PPA	SHG	SHA	GWG	LB	TO	СТО	S	SPCT	SOG	FO
2023	COL	7	16	17	33	0	6	7	1	0	2	17	18	1	85	.188	56	0-0
2022	COL	5	20	21	41	0	3	2	0	0	1	19	11	0	64	.313	53	0-0
2019	COL	2	3	5	8	0	0	1	0	0	0	2	8	0	29	.103	22	0-0
2018	COL	1	1	1	2	0	0	0	1	0	0	3	0	0	9	.111	9	0-0
2017	COL	3	7	2	9	0	2	0	0	1	1	8	3	0	29	.241	23	0-0
2016	COL	1	0	0	0	2	0	0	0	0	0	2	1	0	5	0	4	0-0
2015	COL	1	1	2	3	2	0	2	0	0	0	5	0	0	3	.333	2	0-0
CAREER TOTALS		20	48	48	96	4	11	12	2	1	3	56	41	1	224	.214	169	0-0





71 JALEN CHASTER DEFENSEMAN

HEIGHT: 6'0" WEIGHT: 185 LBS

BORN: OCTOBER 23, 1999

SHOOTS: LEFT

HOMETOWN: COQUITLAM, BC

COLLEGE / CLUB: COQUITLAM ADANACS

YEAR WITH THE MAMMOTH: FOURTH

FAST FACTS

Minto Cup Champion with Coquitlam Adanacs Jr. A (2018).

TRANSACTIONS

Selected by Colorado in the second round (31st overall) of the 2020 NLL Entry Draft.

CAREER

2024 (Colorado): Tied his career-high eight points (1g, 7a) while earning a new personal-best seven assists ... Added 64 loose balls and nine caused turnovers in 15 games played ... Recorded his 200th career loose ball April 13 against the Las Vegas Desert Dogs ... Colorado (2023): Produced a career-high eight points (2g, 6a), personal-best six assists, 79 loose balls, five caused turnovers, seven blocked shots and 20 penalty minutes in 18 regular season appearances ... Added one point (0g, 1a), 24 loose balls, five caused turnovers, seven blocked shots and 20 penalty minutes in 18 regular season appearances ... Added one point (2g, 6a), personal-best six assists, 79 loose balls, five caused turnovers, seven blocked shots and 20 penalty minutes in 18 regular season appearances ... Added one point (2g, 6a), personal-best six assists, 79 loose balls, five caused turnovers, seven blocked shots and 20 penalty minutes in 18 regular season appearances ... Added one point (0g, 1a), 24 loose balls, five caused turnovers, four blocked shots and four penalty minutes in seven postseason games played ... Produced a career-high eight points (2g, 6a), personal-best six assists, 79 loose balls, five caused turnovers, seven blocked shots and 20 penalty minutes in 18 regular season appearances ... Added one point (0g, 1a), 24 loose balls, five caused turnovers, four blocked shots and four penalty minutes in seven postseason games played ... Colorado (2022): Recorded five points (2g, 3a), 61 loose balls and 11 caused turnovers in 16 regular season games as a rookie ... Added four points (1g, 3a), 13 loose balls and two caused turnovers in his first seven postseason appearances.


NLL STATISTICS

REGULAR SEASON

YEAR	TEAM	GP	G	A	PTS	PIM	PPG	PPA	SHG	SHA	GWG	LB	TO	СТО	s	SPCT	SOG	FO
2024	COL	15	1	7	8	9	0	0	0	0	0	64	3	9	13	.077	8	0-0
2023	COL	18	2	6	8	20	0	0	0	0	0	79	14	5	12	.182	9	1-5
2022	COL	16	2	3	5	8	0	0	0	0	0	61	11	11	11	.182	7	0-0
CAREER TOTALS		49	5	16	21	37	0	0	0	0	0	204	28	25	36	.139	24	1-5

YEAR	TEAM	GP	G	A	PTS	PIM	PPG	PPA	SHG	SHA	GWG	LB	TO	СТО	s	SPCT	SOG	FO
2023	COL	7	0	1	1	4	0	0	0	0	0	24	4	5	7	0	1	0-0
2022	COL	7	1	3	4	0	0	0	0	0	0	13	5	2	2	.500	2	0-0
CAREER TOTALS		14	1	4	5	4	0	0	0	0	0	37	9	7	9	.111	3	0-0

MAMMOTH PLAYERS



96 CONNOR ROBINSON FORWARD

HEIGHT: 6'0" WEIGHT: 220 LBS

BORN: SEPTEMBER 7, 1996

SHOOTS: LEFT

HOMETOWN: NEW WESTMINSTER, BC

COLLEGE / CLUB: HIGH POINT/NEW WESTMINSTER SALMONBELLIES

YEAR WITH THE MAMMOTH: FOURTH

FAST FACTS

Drafted by the Saskatchewan Rush in the first round (5th overall) in the 2018 $\rm NLL$ Entry Draft.

Recorded 130 points (50g, 80a) in 2017 with the Jr. A Salmonbellies.

CAREER

Colorado (2024): Logged a career-high 37 assists en route to producing 55 points (18g, 37a) and 63 loose balls in 16 games played ... Recorded his 200th career point March 23 against the Rochester Knighthawks ... Notched his 100th career goal April 5 against the Buffalo Bandits ... Colorado (2023): Tied his career-best point total of 71 (35g, 36a) while besting his previous career-high assist total (29) while contributing 74 loose balls, seven caused turnovers and nine penalty minutes in 17 regular season games played ... Registered his 150th career point April 29 against the San Diego Seals ... Added 28 points (12g, 16a), 36 loose balls and two caused turnovers in seven postseason appearances ... Colorado (2022): Recorded a career-best 71 points (42g, 29a) and 84 loose balls in 18 regular season appearances ... Led the team with 42 gaals while ranking third in points ... Added a career-best 38 points (18g, 20a) and 27 loose balls in seven postseason contests ... Saskatchewan (2020): Logged seven points (4g, 3a), 25 loose balls and three caused turnovers in eight regular season games ... Saskatchewan (2019): Tallied four points (1g, 3a), seven loose balls and one caused turnover in eight regular season games ...

NLL STATISTICS

REGULAR SEASON

YEAR	TEAM	GP	G	A	PTS	PIM	PPG	PPA	SHG	SHA	GWG	LB	TO	СТО	S	SPCT	SOG	FO
2024	COL	16	18	37	55	11	3	11	0	2	1	63	35	2	158	.114	107	0-0
2023	COL	17	35	36	71	9	6	15	2	2	4	74	33	7	242	.145	161	0-0
2022	COL	18	41	29	71	0	5	4	3	1	3	84	35	4	198	.212	131	0-1
2020	SSK	8	4	3	7	0	0	0	0	0	1	25	4	3	29	.138	21	0-0
2019	SSK	3	1	3	4	0	0	0	0	0	0	7	1	1	12	.083	9	0-0
CAREER TOTALS		62	100	108	208	20	14	30	5	5	9	253	108	17	639	.156	429	0-1

POSTSEASON

YEAR	TEAM	GP	G	A	PTS	РІМ	PPG	PPA	SHG	SHA	GWG	LB	TO	СТО	s	SPCT	SOG	FO
2023	COL	7	12	16	28	0	4	5	1	0	0	36	20	2	93	.129	61	0-0
2022	COL	7	18	20	38	7	1	1	0	0	0	27	9	1	97	.186	64	4-9
CAREER TOTALS		14	30	36	66	7	5	6	1	0	0	63	29	3	190	.158	125	4-9

TRANSACTIONS Acquired by Colorado from the Saskatchewan Rush in exchange for a second-round selection in the 2020 NLL Entry Draft and a first-round selection in the 2021 NLL Entry Draft

MAMMOTH ROOKIES AND FIRST YEAR PLAYERS



WILL MALCOM - 2 Forward

Height: 6'0" Weight: 185 lbs Born: December 15, 1999 Shoots: Left Hometown: New Westminster, BC Former NLL Team: Panther City Lacrosse Club



CONNER COOK - 89 DEFENSEMAN

Height: 5/10" Weight: 179 lbs Born: April 23, 2002 Shoots: Right Hometown: Lethbridge, AB Former NLL Team: Calgary Roughnecks



OWEN RAHN - 7 DEFENSEMAN

Height: 6'1" Weight: 207 lbs Born: November 2, 2004 Shoots: Right Hometown: Orangeville, ON College/Club: Orangeville Northmen Jr. "A"



DAMON EDWARDS - 15 DEFENSEMAN

Height: 6'1" Weight: 195 lbs Born: Aug. 30, 1988 Shoots: Right Hometown: Toronto, ON Former NLL Team: New York Riptide



DALTON SULVER - 27 DEFENSEMAN

Height: 6'1" Weight: 213 lbs Born: March 18, 1998 Shoots: Right Hometown: Kingwood, TX Former NLL Team: Buffalo Bandits



NATHAN WHITTOM - 29 GOALTENDER

Height: 6'3" Weight: 275 lbs Born: August 29, 2005 Shoots: Right Hometown: Elmira, ON College/Club: Mimico Mountaineers Jr. "A"



ETHAN ROBERTSON - 30 GOALTENDER

Height: 6'2" Weight: 287 lbs Born: March 10, 2005 Shoots: Left Hometown: Puslinch, ON College/Club: Six Nations Arrows Jr. "A"

PRONUNCIATION GUIDE

#	NAME	POSITION	PRONUNCIATION
12	SEAN KRIWOKON	DEFENSEMAN	Cry-Woken
17	THOMAS VELA	FORWARD	VEL-uh
23	JORDAN GILLES	DEFENSEMAN	GILL-iss
51	ELI MCLAUGHLIN	FORWARD	mick-LAUCK-lin
71	JALEN CHASTER	DEFENSEMAN	CHAH-ster
	PAT COYLE	HEAD COACH	KOY-uhl
	JOEL RAETHER	HEAD OF SPORTS PERFORMANCE	RAETH - uhr

RECORD BOOK

SEASON - BY - SEASON RECORD

Season	GP	W	L	Pct.	Finished		Playoffs		
2003	16	9	7	.563	First, East		Lost leagu	e semifinal	
2004	16	13	3	.813	First, West		Lost division	on final	
2005	16	8	8	.500	Third, West		Lost division	on semifinal	
2006	16	10	6	.625	Second, West		Won leagu	e champion	ship
2007	16	12	4	.750	First, West			on semifinal	
2008	16	9	7	.563	Second, West		Lost division	on semifinal	
2009	16	7	9	.438	Fourth, West		Lost division	on semifinal	
2010	16	4	12	.250	Fifth, West		Did not qu		
2011	16	5	11	.313	Fourth, West			on semifinal	
2012	16	11	5	.688	Second, West			on semifinal	
2013	16	7	9	.438	Fourth, West			on semifinal	
2014	18	8	10	.444	Third, West			on semifinal	
2015	18	9	9	.500	Second, West			on semifinal	
2016	18	12	6	.667	Second, West			on semifinal	
2017	18	9	9	.500	Third, West		Lost divisi		
2018	18	11	7	.611	Second, West			on semifinal	
2019	18	6	, 12	.333	Fourth, West		Lost divisi		
2020	13	7	6	.538	NA		NA		
2022	18	, 10	8	.556	Third, West			e champion	ehin
2023	18	9	9	.500	Fourth, West			e champion	
2023	18	5	13	.385	NA		Did not que		Ship
Totals	338	181	170	.536	NA .		Did flot qu	uni y	
101013	000	101	170	.000					
	Hon	ne Recor	d			Roac	Record		
Season	GP	W	L	Pct.	GP	W	L	Pct.	
2003	8	6	2	.750	8	3	5	.375	
2004	8	7	1	.875	8	6	2	.750	
2005	8	5	3	.625	8	3	5	.375	
2006	8	6	2	.750	8	4	4	.500	
2007	8	7	1	.875	8	5	3	.625	
2008	8	6	2	.750	8	3	5	.375	
2009	8	4	4	.438	8	3	5	.375	
2010	8	0	8	.000	8	4	4	.500	
2011	8	3	5	.375	8	2	6	.250	
2012	8	5	3	.625	8	6	2	.750	
2013	8	3	5	.438	8	4	4	.500	
2014	9	4	5	.444	9	4	5	.444	
2015	9	6	3	.667	9	3	6	.333	
2016	9	8	1	.889	9	4	5	.444	
2017	9	5	4	.500	9	4	5	.444	
2018	9	5	4	.556	9	6	3	.667	
2019	9	3	6	.333	9	3	6	.333	
2020	6	4	2	.667	7	3	4	.429	
2022	9	7	2	.778	9	3	6	.333	
2023	9	7	2	.778	9	2	7	.222	
2024	9	4	5	.444	9	1	8	.111	
Totals	175	105	70	.600	176	77	99	.438	

RECORD BOOK C

RECORD BY MONTH

Season	November	December	January	February	March	April	May
2003			3-2	1-3	3-2	2-0	
2004			4-2	4-0	4-1	1-0	
2005			2-2	3-1	2-2	1-3	
2006		0-1	2-2	2-0	3-2	3-1	
2007		1-0	4-1	4-0	2-2	1-1	
2008		1-0	3-0	1-2	1-2	3-3	
2009			2-2	2-2	2-2	1-3	
2010			2-3	0-3	0-3	2-3	
2011			1-3	0-4	1-1	3-3	
2012			4-0	2-1	4-2	1-2	
2013			1-2	1-3	3-3	2-1	
2014		0-1	2-4	2-1	1-3	3-1	
2015			3-1	1-3	3-1	2-3	0-1
2016			4-1	3-1	2-1	3-3	
2017		1-0	1-3	3-1	3-2	1-3	
2018		3-0	1-1	1-2	5-2	1-2	
2019		0-1	1-3	2-2	3-2	0-2	
2020	0-1	2-0	2-3	2-2	1-0		
2022		2-1	2-0	2-2	1-3	3-2	
2023		1-1	2-1	2-3	2-2	2-2	
2024		1-2	2-2	1-3	1-2	0-4	
Totals	0-1	12-7	48-38	39-39	47-40	35-42	

ATTENDANCE

Season	Total	Average	NLL Rank	Single-Game High	Sellouts
2003	131,907	16,488	Second	18,207 (twice)	2
2004	140,942	17,618	First	18,290	5
2005	136,286	17,036	Second	18,326	2
2006	132,347	16,543	First	18,027	1
2007	134,359	16,795	First	18,027	2
2008	139,719	17,464	First	18,301	3
2009	131,791	16,474	Second	17,712	0
2010	120,288	15,036	Second	15,727	0
2011	126,927	15,866	Second	17,841	0
2012	121,913	15,239	Second	17,116	0
2013	126,084	15,761	First	17,622	0
2014	141,356	15,706	First	17,109	0
2015	133,091	14,788	First	16,239	0
2016	124,489	13,832	Second	15,622	0
2017	130,128	14,458	Third	17,209	0
2018	126,693	14,077	Third	16,062	0
2019	115,342	12,815	Third	15,951	0
2020	69,299	11,550	Fourth	12,297	0
2022	73,941	8,216	Fourth	9,602	0
2023	89,099	9,900	Third	10,662	0
2024	93,416	10,380	Third	11,252	0
Totals	2,465,476	14,573	Third		15



HEAD COACHES

	Season	W	L	Pct.
Rod Jensen	2003	4	5	.444
Jamie Batley	2003	5	2	.714
	2004	13	3	.813
	2005	8	8	.500
Totals	3 seasons	26	13	.667
Gary Gait	2006	10	6	.625
	2007	12	4	.750
Totals	2 seasons	22	10	.688
Bob McMahon	2008	9	7	.563
	2009	7	9	.438
	2010	0	2	.000
Totals	3 seasons	16	16	.500
Steve Govett	2010	2	5	.286
Totals	1 seasons	2	5	.286
Bob Hamley	2010	2	5	.400
	2011	5	11	.313
	2012	11	5	.688
	2013	7	9	.437
	2014	4	7	.364
Totals	5 seasons	29	37	.439
Pat Coyle, Chris Gill,				
Dan Stroup	2014	4	3	.571
	2015	9	9	.500
	2016	12	6	.667
	2017	4	3	.571
Totals	4 seasons	29	21	.580
Pat Coyle	2017	5	6	.455
	2018	11	7	.611
	2019	6	12	.333
	2020	7	6	.538
	2022	10	8	.555
	2023	9	9	.500
	2024	5	13	.278
Totals	11 seasons	82	82	.500

ASSISTANT COACHES

	Concer
	Season
Jamie Batley, Tony Resch, Ward Sanderson	2003
Walt Christianson, George McGeeney	2004
Walt Christianson, Daren Fridge	2005
Russ Heard, Dan Pratt	2006
Russ Heard, George McGeeney, Dan Pratt	2007
Bob Hamley, Russ Heard, Dan Pratt	2008
Dan Pratt, Russ Heard, Dan Perreault	2009
Dan Pratt, Dan Perreault, Ward Sanderson, Bob Hamley	2010
Ed Comeau, Sean Farris, Ward Sanderson	2011
Ed Comeau, Sean Farris, Ward Sanderson	2012
Ed Comeau, Sean Ferris	2013
Ed Comeau, Sean Ferris, Dallas Eliuk, Joel Raether	2014
Dallas Eliuk, Joel Raether	2015
Joel Raether	2016
Joel Raether	2017
Pat Coyle, Chris Gill, Dan Stroup	2017
Chris Gill, Dan Stroup	2017
Chris Gill, Dan Stroup	2018
Andrew McBride, Shawn Williams	2019
Andrew McBride, Shawn Williams	2020
Andrew McBride, Jason Bishop	2022
Andrew McBride, Jason Bishop	2023
Dan MacRae, Jason Bishop	2024

CAPTAINS

	Season
Gary Gait	2003-2005
Gavin Prout	2006-2009, 2012, 2013
John Gallant	2010-2011
John Grant Jr.	2014-2015
Dan Coates	2016-2017, 2019-2020
Robert Hope	2018-2019, 2021-Present

GENERAL MANAGER

Steve Govett
Dan Carey
Pat Coyle
Brad Self

Season 2003-2017 2017-2018 2019-2020 2020-Present

RECORD BOOK C

SEASON OPENERS

Season	Date	Opponent	Result	Attendance	Site
2003	Jan. 3	Toronto	W, 13-12 OT	16,125	Denver
2004	Jan. 2	San Jose	W, 17-8	17,778	Denver
2005	Jan. 1	Calgary	W, 12-7	16,397	Denver
2006	Dec. 30	Philadelphia	L, 13-11	15,726	Denver
2007	Dec. 30	Rochester	W, 20-15	15,670	Denver
2008	Dec. 29	Calgary	W, 10-9	17,811	Denver
2009	Jan. 10	Portland	L, 14-5	6,859	Portland
2010	Jan. 9	Washington	L, 17-8	4,737	Everett
2011	Jan. 8	Washington	L, 11-10	17,029	Denver
2012	Jan. 14	Minnesota	W, 20-14	14,106	Denver
2013	Jan. 12	Washington	L, 17-13	13,148	Denver
2014	Dec. 28	Edmonton	L, 13-10	15,596	Denver
2015	Jan. 3	Minnesota	W, 20-13	8,974	St. Paul
2016	Jan. 1	Georgia	W, 16-15	15,090	Denver
2017	Dec. 18	Buffalo	W, 12-8	14,268	Buffalo
2018	Dec. 8	Vancouver	W, 15-8	3,201	Langley
2019	Dec. 22	San Diego	L, 17-12	13,407	Denver
2020	Nov. 29	Saskatchewan	L, 9-8	12,132	Denver
2022	Dec. 4	Georgia	W, 16-11	5,127	Duluth
2023	Dec. 3	Saskatchewan	L, 18-6	7,736	Saskatchewan
2024	Dec. 9	Georgia	L, 16-10	6,590	Duluth

SINGLE-SEASON, WIN-LOSS RECORDS

Wins		
Most wins	13	2004
Most home wins	8	2016
Most road wins	6	2004, 2012
Fewest wins	4	2010
Fewest home wins	0	2010
Fewest road wins	1	2024
Largest margin of victory	12	March 26, 2004 (18-6 vs. San Jose)
Losses		
Most losses	13	2024
Most home losses	8	2010
Most road losses	8	2024
Fewest losses	3	2004
Fewest home losses	1	2004, 2007, 2016
Fewest road losses	2	2004, 2012
Largest margin of defeat	13	Feb. 18, 2011 (20-7 vs. Washington)



OVERTIME

Most overtime games	3	2004, 2010, 2011, 2014, 2017
Most overtime wins	3	2004, 2010
Most overtime losses	2	2009, 2011, 2019
Fewest overtime games	0	2018
Fewest overtime wins	0	2009
Fewest overtime losses	0	2004, 2005, 2007, 2008, 2012, 2015, 2016

SINGLE-SEASON STREAKS

Winning

Longest winning streak Longest home winning streak	6 6	Feb. 7 - March 13, 2004; Jan. 25 - March 17, 2007; Jan. 14 - Feb. 18, 2012 Dec. 30, 2006 - Feb. 24, 2007; Jan. 1 - March 26, 2016
Longest road winning streak	4	Jan. 18-March 13, 2004; Jan. 20-March 3, 2012
Losing		

Longest losing streak	7	Jan. 30 - March 27, 2010; Jan. 22 - March 4, 2011
Longest home losing streak	8	Jan. 16-April 23, 2010
Longest road losing streak	6	Jan. 12 - March 16, 2003; Jan. 29 - April 8, 2011; Feb 11 - April 30 2022; Feb. 4-April 20, 2024

GOALS

Most Goals		
Season	226	2003
Game	20	vs. Rochester on Dec. 30, 2006; vs. Minnesota on Jan. 14, 2012; at Minnesota on Jan. 3, 2015; vs. Vancouver on Jan. 24, 2015
Half	15	at Minnesota on Jan. 3, 2015 (second)
Quarter	11	at Minnesota on Jan. 3, 2015 (fourth)
Most Home Goals		
Season	123	2003
Game	20	vs. Rochester on Dec. 30, 2006; vs. Minnesota on Jan. 14, 2012; vs. Vancouver on Jan. 24, 2015
Half	13	vs. New Jersey on Feb. 8, 2003 (second); vs. Minnesota on Jan. 14, 2012 (second)
Quarter	8	vs. Minnesota on Jan. 14, 2012 (fourth)
Most Road Goals		
Season	111	2018
Game	20	at Minnesota on Jan. 3, 2015
Half	15	at Minnesota on Jan. 3, 2015 (second)
Quarter	11	at Minnesota on Jan. 3, 2015 (fourth)

RECORD BOOK

HIGHEST SCORING GAMES

Goals	Date	Opponent	Result	Site
35	Mar. 23, 2003	New Jersey	W, 18-17	E. Rutherford
35	Mar. 28, 2003	Albany	W, 19-16	Denver
35	Feb. 3, 2006	Arizona	W, 18-17 OT	Glendale
35	Dec. 30, 2006	Rochester	W, 20-15	Denver
34	January 14, 2012	Minnesota	W, 20-14	Denver
34	Apr. 28, 2018	Toronto	W, 19-15	Denver
34	Feb. 21, 2003	Albany	L, 19-15	Albany
34	Feb. 4, 2005	Calgary	L, 18-16	Calgary
34	Mar. 24, 2007	Buffalo	L, 19-15	Buffalo
34	Jan. 14, 2012	Minnesota	W, 20-14	Denver
34	Mar. 11, 2022	Panther City	L, 20-14	Denver
33	Jan. 3, 2015	Minnesota	W, 20-13	St. Paul
33	Jan. 10, 2015	Calgary	W, 17-16 OT	Denver

SEASON - BY- SEASON LEADERS

Season	Goals	Assists	Points	Loose Balls	Goaltender GAA
2003	G. Gait – 61	T. Dowling – 42	G. Gait – 96	E. Miller – 186	E. Miller – 13.09
2004	G. Gait – 55	G. Prout – 57	G. Gait – 93	G. Prout – 107	G. Nash – 10.68
2005	G. Gait – 33	G. Prout – 50	G. Gait – 81	J. Jalbert – 141	G. Nash – 11.16
2006	C. Gill – 29	G. Prout – 64	G. Prout – 93	J. Jalbert – 152	G. Nash – 10.29
	G. Prout – 29				
2007	D. Carey – 32	G. Prout – 59	G. Prout – 89	J. Sims – 136	C. Levis – 10.50
2008	B. Langtry – 30	G. Prout – 67	G. Prout – 92	N. Gajic – 121	C. Levis – 10.04
2009	B. Langtry – 38	G. Prout – 48	B. Langtry – 79	B. Safarik – 98	A. Leyshon – 10.93
2010	J. Shewchuk – 31	B. Langtry – 41	J. Shewchuk – 66	J. Shewchuk – 83	C. Levis – 11.43
2011	J. Grant – 36	J. Grant – 47	J. Grant – 83	I. Gajic – 101	C. Levis – 9.99
2012	J. Grant – 50	J. Grant – 66	J. Grant – 116	I. Gajic – 124	C. Levis – 12.26
2013	J. Grant – 43	J. Grant – 48	J. Grant – 91	J. Cupido – 101	T. Belanger – 10.77
2014	J. Grant – 40	J. Grant – 51	J. Grant – 91	B. Snider – 161	D. Ward – 11.40
2015	A. Jones – 51	J. Grant – 57	A. Jones – 93	B. Snider – 119	A. Buque – 9.36
2016	A. Jones – 42	C. Crawford – 83*	C. Crawford – 115	R. Hope – 128	D. Ward – 10.33
2017	C. Crawford – 36	C. Crawford – 62	C. Crawford – 98	C. Holding – 160	D. Ward – 10.89
2018	R. Benesch – 36	R. Benesch – 57	R. Benesch – 93	R. Hope – 151	D. Ward – 11.06
		J. Noble – 57			
2019	E. McLaughlin – 35	E. McLaughlin – 41	E. McLaughlin – 76	R. Hope – 138	D. Ward – 10.84
2020	R. Lee – 35	E. McLaughlin – 36	R. Lee – 60	R. Hope - 114	D. Ward – 9.62
2022	C. Robinson – 42	R. Lee – 85	R. Lee – 119	R. Hope – 128	D. Ward – 10.22
2023	E. McLaughlin – 44	E. McLaughlin – 39	E. McLaughlin – 83	R. Hope – 154	D. Ward – 11.19
2024	E. McLaughlin – 43	E. McLaughlin – 50	E. McLaughlin – 93	R. Hope – 133	T. Carlson – 12.00



ALL-TIME LEADERS

Franchise History (dating back to 1987 including Baltimore, Pittsburgh and Washington)

Rank	Goals	Assists	Points	Loose Balls	Games Played
1.	G. Gait – 387	G. Prout – 459	G. Gait – 722	R. Hope – 1,140	J. Gallant – 196
2.	E. McLaughlin – 269	G. Gait – 335	G. Prout – 664	J. Gallant – 891	J. Cupido – 169
3.	J. Grant – 235	J. Grant – 317	E. McLaughlin – 585	J. Cupido – 871	D. Ward – 167
4.	B. Langtry – 230	E. McLaughlin – 316	J. Grant – 552	J. Sims – 770	R. Hope – 153
5.	G. Prout – 205	B. Langtry – 273	B. Langtry – 503	P. Cantabene – 683	E. McLaughlin – 151
6.	A. Jones – 194	R. Lee – 191	A. Jones – 374	J. Gilles – 665	J. Gilles – 134
7.	M. Shearer – 115	A. Jones – 180	R. Lee – 288	G. Gait – 655	B. Langtry – 132
8.	J. Shewchuck – 112	J. Noble – 173	J. Shewchuk – 257	G. Prout – 647	D. Coates – 128
9.	P. Gait – 111	P. Cantabene – 157	J. Noble – 251	C. Holding – 639	G. Prout – 127
10.	R. Lee – 97	D. Carey – 147	P. Cantabene – 245	B. Langtry – 604	N. Carlson – 118

Colorado Mammoth History

Rank	Goals	Assists	Points	Loose Balls	Games Played
1.	E. McLaughlin – 269	G. Prout – 459	G. Prout – 664	R. Hope – 1,140	J. Gallant – 181
2.	J. Grant – 235	J. Grant – 317	E. McLaughlin – 585	J. Cupido – 871	J. Cupido – 169
3.	B. Langtry – 230	E. McLaughlin – 316	J. Grant – 552	J. Gallant – 783	D. Ward – 167
4.	G. Prout – 205	B. Langtry – 273	B. Langtry – 503	J. Gilles – 665	R. Hope – 153
5.	A. Jones – 194	R. Lee – 191	A. Jones – 374	G. Prout – 647	E. McLaughlin – 151
6.	G. Gait – 149	A. Jones – 180	R. Lee – 288	J. Sims – 629	B. Langtry – 132
7.	J. Shewchuk – 112	J. Noble – 173	G. Gait – 270	B. Langtry – 604	J. Gilles – 134
8.	C. Robinson – 100	D. Carey – 147	J. Shewchuk – 257	D. Coates – 494	D. Coates – 128
9.	R. Lee – 97	J. Shewchuk – 145	J. Noble – 251	E. McLaughlin – 493	G. Prout – 127
10.	Z. Williams – 87	G. Gait – 121	D. Carey – 236	N. Carlson – 453	N. Carlson – 118

MAMMOTH ALL-PROS

Season	Player	All-Pro Team
2003	Gary Gait	First
2004	Gary Gait	First
	Gee Nash	First
	Gavin Prout	Second
2005	Gary Gait	Second
2006	Gavin Prout	First
	Jay Jalbert	Second
2007	Gavin Prout	Second
2008	Gavin Prout	Second
2012	John Grant Jr.	First
2013	John Grant Jr.	Second
2014	Adam Jones	Second
2015	Joey Cupido	First
	Adam Jones	Second
2016	Callum Crawford	Second
	Dillon Ward	Second
2017	Dillon Ward	First
2018	Joey Cupido	First
	Dillon Ward	Second
2019	Eli McLaughlin	Second
2020	Dillon Ward	Second
	Robert Hope	Second
2022	Dillon Ward	Second
	Ryan Lee	Second

MAMMOTH ALL-ROOKIE TEAM MEMBERS

Player
Brian Langtry
Dan Carey
Nenad Gajic, Jamie Shewchuk
Adam Jones
Joey Cupido
Dillon Ward
Alex Buque, Robert Hope, Eli McLaughlin, Jeremy Noble*
Kyle Killen

*NLL-record four teammates named to the All-Rookie Team

MAMMOTH ALL-STARS

Season 2004	Date Feb. 22		Site	i Center – D	enver		Result East 19, West 15	Attendanc 16,742	e
Player Gavin Prout Jay Jalbert Gary Gait Jamie Hanfol	rd	G 4 1 0 1	A 2 1 2 0	Pts 6 2 2 1					
Goaltender Gee Nash		W O	L O	Mins 30:53	GAA 15.54	Pct .667			
Season 2005	Date Feb. 26		Site Peng	rowth Sadd	ledome – Co	algary, Alberta	Result East 11, West 10	D	Attendance 11,511
Player Gavin Prout Gary Gait Jay Jalbert Pat Coyle		G 1 1 0	A 1 0 1	Pts 2 1 1 1					
Goaltender Gee Nash		W O	L 1	Mins 25:45	GAA 11.65	Pct .792			
Season 2006	Date Feb. 25		Site Air Co	anada Cent	re - Toronto		Result West 14, East 13	Attendanc 15,924	e
Player Jay Jalbert Dan Carey Gavin Prout		G 1 2 0	A 5 1 2	Pts 6 3 2					
Season 2007	Date March 10		Site Rose	Garden – P	ortland, OR		Result East 20, West 16	Attendanc 12,856	e
Player Gavin Prout Josh Sims Dan Carey John Gallant		G 3 1 0	A 5 1 2 1	Pts 8 2 2 1					
Goaltender Gee Nash		W O	L 1	Mins 30:00	GAA 20.00	Pct .600			
Season 2008	Date March 16		Site Rexal	l Place – Ec	lmonton, All	perta	Result East 17, West 16, OT	Attendanc 9,574	e
Player Dan Carey Gavin Prout Nick Carlson *Substitute f	* or injured .	G 3 2 0 Josh	A 3 0 2 Sims	Pts 6 2 2					
Goaltender Gee Nash		W O	L O	Mins 30:00	GAA 10.00	Pct .865			
Season 2009	Date March 7		Site Pepsi	i Center – D	enver, CO		Result East 27, West 21	Attendanc 13,380	e
Player Brian Langtry Nick Carlson Gavin Prout Bruce Murray		G 2 1 2 0	A 3 2 4 1	Pts 5 3 6 1					
Goaltender Andrew Leys	hon	W O	L 1	Mins 30:00	GAA 26.00	Pct .649			



MAMMOTH ALL - STARS (CONT.)

Season	Date		Site					Result	
2011	Feb. 27		Turni	ng Stone	& Casino E	vents Cen	ter – Verona, NY	East 30, West 26	
Player		G	А	Pts					
Mac Allen		0	0	0					
John Gran	t, Jr.	5	0	5					
Goaltender	•	w	L	Mins	GAA	Pct			
Chris Levis	;	0	1	30:00	36.00	.581			
Season	Date		Site				Result	Attendance	
2012	Feb. 25			Niagra Ce	nter – Buff	alo, NY	West 20, East 18	13,466	
Player		G	А	Pts					
John Gran	t Jr.	1	3	4					
Adam Jone	es	1	4	5					
Gavin Prou	t	4	0	4					
Rory Smith	1	0	0	0					
Goaltender	·	w	L	Mins	GAA	Pct			
Chris Levis	;	0	0	30:00	22.00	.718			



NLL AWARDS



2003 Most Valuable Player

Gary Gait's historic first season in Denver showed Colorado fans exactly why he is considered to be the best player in National Lacrosse League history. Gait carried the Mammoth in its inaugural season, smashing the single-season scoring record with 61 goals. He added 35 assists to finish third in overall league scoring with 96 points and was the centerpiece of the Mammoth offense that finished second in league scoring.



2003 Rookie of the Year

Brian Langtry quickly endeared himself to fans in Denver by scoring the overtime game-winner against the Toronto Rock in the Colorado Mammoth's first ever game on Jan. 3, 2003. He continued to delight fans of the fledging Mammoth during the 2003 season with his deadly shooting and flery on-field persona. Langtry racked up 28 goals and 34 assists to place third on the team in scoring and led all NLL rookies with 62 points.



2004 Sportsmanship Award

Mammoth captain Gary Gait, who led the NLL with 55 goals and five game-winning goals, served just four penalties for eight penalty minutes in 16 games. The Mammoth was the third-least penalized team this season, averaging just 18.75 penalty minutes per game.



2004 Goaltender of the Year

Gee Nash was named the National Lacrosse League's top goaltender after posting a career-high 11 wins and backstopping his team to the league's best record. In his fifth NLL season Nash recorded a league-best .790 save percentage and posted the third-best goals against average (10.68) among regular starting goaltenders.



2005 Sportsmanship Award

Gary Gait won the Sportsmanship Award for the second consecutive season in 2005 after retiring as the National Lacrosse League's all-time leading scorer. Gait served just two penalties for four penalty minutes in 16 games, while finishing ninth in league scoring with 81 points. The Mammoth was the fourth-least penalized team in 2005, averaging 23.25 penalty minutes per game.



2008 Sportsmanship Award

The Mammoth's Dan Carey deservingly won the NLL 2008 Sportsmanship Award. The left-handed forward has played three seasons for the Mammoth and in his 43 career games; Carey has accumulated only 11 penalty minutes, none in 2008. Before suffering a season-ending injury in 2008, Carey scored 22 goals and 27 assists in 11 games. Admired by teammates and opponents alike, Carey was named to the 2008 All-Star team. The Mammoth was the 4th least penalized team in the National Lacrosse League in 2008, averaging 20.56 penalty minutes per game.



2012 Most Valuable Player

John Grant Jr. rewrote the NLL record books, setting a new single-season points record (116) despite missing two games. His 50 goals were tops in the NLL, and his 19 power-play assists were second-most. Grant scored his 500th career goal and recorded his 1000th career point and 1000th career loose ball. He was a three-time NLL Player of the Month and four-time NLL Offensive Player of the Week.

NLL AWARDS (CONT.)



2012 Rookie of the Year

Adam Jones, the third overall pick in the 2011 NLL Entry Draft, led all rookies in points (76) and assists (47). Both were franchise rookie records, as was his goal total (29). Jones was a three-time NLL Rookie of the Week and two-time NLL Rookie of the Month. He was the team's third-leading scorer.



2015 Transition Player of the Year

Joey Cupido enjoyed a breakout season in 2015, leading all defensemen in goals (16) and points (31). He topped the National Lacrosse League with 40 caused turnovers while his .372 shooting percentage was best among all players league-wide who scored nine or more goals. Cupido's four short-handed tallies were the most among defensemen, and one shy of the league-leader.



2016 NLL Air Canada 'Wingman of the Year'

Callum Crawford tied an NLL single-season record with 83 assists in 2016, and was honored for his playmaking ability and aerial athleticism around the crease. The forward – in his first season with the Mammoth – registered five-plus assists eight times, in cluding a nine-assist output against Buffalo in January which tied for the most by a player in a game in 2016. His 32 goals tied a career-high, and his 115 points were one shy of the team's single-season record.



2017 Goaltender of the Year

Dillon Ward, in his fourth year with the Mammoth, enjoyed a remarkable seven-game stretch in 2017, boasting a save percentage of .800 or better in every outing. He anchored a defense that held its opponents to single-digit goals in four straight games. Ward finished the 2017 campaign second in save percentage (.793) and in goals-against-average (10.89).



2018 Transition Player of the Year

Joey Cupido, in his seventh season with the Mammoth, was first in goals scored (16) and second in points scored (27) by NLL defensemen, posting the second-most shorthanded goals (5) in the NLL. Cupido's shooting percentage (.390) was the third highest in the NLL.



2018 Executive of the Year

Matt Hutchings is the Executive Vice President and Chief Operating Officer of Kroenke Sports & Entertainment. Hutchings received the award for his role as Governor of the Colorado Mammoth. Under Hutchings' leadership, Mammoth staff increased revenue by 7.8% and increased paid tickets by 3% year-over-year. Hutchings also oversaw the Mammoth's staffing and significant team changes in 2018.

EXECUTIVE AWARDS

Steve Govett John Ellis Jason Linscott Brian Kitts Dave Reeder Matt Hutchings 2004 Executive of the Year 2005 Sponsorship Executive of the Year 2005 Ticket Sales Executive of the Year 2008 Marketing Executive of the Year 2008 Sponsorship Executive of the Year 2018 Executive of the Year



COLORADO MAMMOTH TEAM AWARDS (CREATED IN 2015)

Jay Jalbert Award (Teammate of the Year)

- 2015 Tyler Codron
- 2016 Dan Coates 2017 – Robert Hope
- 2017 Robert Hope
- 2019 Robert Hope, Dan Coates
- 2020 Tyler Carlson
- 2022 Scott Carnegie
- 2023 Robert Hope
- 2024 Tyler Carlson

Dave Stilley Award (Top Defenseman)

2015 – Dan Coates 2016 – Dan Coates & Robert Hope 2017 – Greg Downing 2018 – Robert Hope 2019 – Robert Hope 2020 – Robert Hope 2022 – John Lintz 2023 – Warren Jeffrey 2024 – Jordan Gilles

John Grant, Jr. Award (Top Offenseman)

2019 – Eli McLaughlin 2020 – Ryan Lee 2022 – Ryan Lee 2023 – Eli McLaughlin 2024 – Eli McLaughlin

ENTRY DRAFT SELECTIONS

2002			
Round	Selection	Player	College/Club
2	21	Ryan Soliday	Syracuse
5	57	Billy St. George	Syracuse
6	69	Kevin Smithies	Bucknell
7	81	Tom Ethington	Denver
8	93	Chase Jaeger	Delta
9	104	Brad Reppert	Towson
9	105	Mike Nappolilli	Colorado State
2003			
2003 Round	Selection	Player	U.S. College/Canadian Club
	Selection 24	Player Curtis Smith	U.S. College/Canadian Club Ohio State
Round		,	-
Round 3	24	Curtis Smith	Ohio State
Round 3 3	24 31	Curtis Smith Brian Potter	Ohio State Victoria
Round 3 3 4	24 31 35	Curtis Smith Brian Potter Dan Cocchi	Ohio State Victoria Towson
Round 3 3 4 5	24 31 35 45	Curtis Smith Brian Potter Dan Cocchi Graham Palmer	Ohio State Victoria Towson Victoria
Round 3 3 4 5 6	24 31 35 45 55	Curtis Smith Brian Potter Dan Cocchi Graham Palmer Devon Spilker	Ohio State Victoria Towson Victoria Limestone

Jamie Hanford Award (Most Inspirational) 2015 – Jeremy Noble

- 2016 John Grant, Jr.
- 2017 Cameron Holding
- 2018 Joey Cupido
- 2019 Steve Fryer
- 2020 Chris Wardle
- 2022 Tim Edwards
- 2023 Ryan Lee 2024 – Tim Edwards

Gary Gait Award (Most Valuable Player)

2015 – Adam Jones 2016 – Callum Crawford 2017 – Dillon Ward 2018 – Dillon Ward 2019 – Eli McLaughlin 2020 – Dillon Ward 2022 – Ryan Lee & Dillon Ward 2023 – Dillon Ward 2024 – Eli McLaughlin

President's Award (Standard of Excellence, Team's Highest Honor)

2015 – Cody Moll 2016 – Adam Jones 2018 – Joel Raether 2019 – Dan Coates

ENTRY DRAFT SELECTIONS (CONT.)

2004			
Round	Selection	Player	U.S. College/Canadian Club
3	29	Lee Zink	Maryland
4	40	Cory Vann	Denver
5	52	Andrew Huelskoetter	Denver
6	63	Mark Plonkey	Colorado State
2005			
Round	Selection	Player	U.S. College/Canadian Club
1	7	Dan Carey	Canisius
2	16	Ryan Marshall	Duke
3	28	Shawn Williams	Surrey (British Columbia)
4	39	Scott Davidson	Denver
5	50	Andy Glen	Peterborough (Ontario)
6	62	Adam Hughes	Cortland State
2006			
Round	Selection	Player	U.S. College/Canadian Club
1	13	Gary Bining	Ohio State
2	25	Jamie Shewchuk	Burnaby (British Columbia)
3	34	Matt Poskay	Virginia
4	54 51	Curtis Morwick	Victoria (British Columbia)
- 5	64	Casey Cittadino	Towson
6	77	Sean Morris	Massachusetts
2007	//	Seuri Morris	Mussuchosetts
Round	Selection	Player	U.S. College/Canadian Club
2	26	Nathan Sanderson	Rutgers
3	30	Dylan Llord	St. Catherines (Ontario)
3	40	Matt Wilson	Coquitlam (British Columbia)
3 4	40 54	Andrew Spack	Loyola (Md.)
4 6	82	Ryan Clark	Nanaimo (British Columbia)
0	02	Ryull Gulk	
2008			
Round	Selection	Player	U.S. College/Canadian Club
1	7	Matt Danowski	Duke University
3	31	Mike Ward	Duke University
4	43	Terry Kiminer	University of Maryland, Baltimore
6	69	Ryan McFadyen	Duke University
		-	•



ENTRY DRAFT SELECTIONS (CONT.)

2009			
Round	Selection	Player	U.S. College/Canadian Club
1	4	Cliff Smith	University of Denver
1	5	Alex Gajic	University of Denver
2	17	Brad Richardson	University of Denver
3	32	Shaun Dhaliwal	Burnaby, BC
4	35	Ryan McFadyen	Duke University
6	55	Neil Tyacke	New Westminster, BC
2010			
Round	Selection	Player	U.S. College/Canadian Club
2	11	Ned Crotty	Duke University
3	22	Ken Clausen	University of Virginal
5	42	John Rae	Barrie, ON
6	52	Mark Farthing	Peterborough, ON
2011			
Round	Selection	Player	U.S. College/Canadian Club
1	3	Adam Jones	Canisius College
1	8	Dan Coates	Canisius College
2	13	Jordan McBride	Stony Brook University
2	14	Jamie Lincoln	Hofstra University
2	16	Tye Belanger	Peterborough Lakers
4	30	Craig England	Orangeville, ON
5	38	Joey Cupido	Six Nations, ON
6	47	Jovan Miller	Syracuse University
2012			
Round	Selection	Player	U.S. College/Canadian Club
1	9	Colton Clark	Bellarmine University
5	44	Jaeden Gastaldo	Langley Thunder
6	53	Alex Demopoulos	University of Denver
2013			
Round	Selection	Player	U.S. College/Canadian Club
1	3	Dillon Ward	Bellarmine University
4	31	Cody McMahon	Orangeville Northmen
4	32	Cameron Mann	Jacksonville University
5	40	Dom Sebastiani	University of Delaware
6	49	Jake Weidner	Brampton Excelsiors Junior 'A'

ENTRY DRAFT SELECTIONS (CONT.)

2014			
Round 1 1 2 4 5 5 6	Selection 4 7 17 32 41 42 50	Player Eli McLaughlin Robert Hope Alex Buque Zach Rogers DJ Giacobbo Terry Ellis Mike Crampton	U.S. College/Canadian Club Coquitlam Adanacs Pfeiffer University New Westminster Salmonbellies Providence College Canisius College University of Denver Air Force Academy
2015 Round 4 5 6	Selection 32 45 52	Player Bryce Sweeting Dane Sorensen Jordan Gilles	U.S. College/Canadian Club Peterborough Lakers Junior 'A' Florida Southern College Delta Islanders Junior 'A'
2016 Round 1 4 5 6	Selection 9 35 46 55	Player Zach Herreweyers Taylor Stuart Kyle Whitlow Jahmal Shears	U.S. College/Canadian Club Loyola University Bellarmine University Marquette University Mimico Junior 'A'
2017 Round 3 3 4 6	Selection 25 28 38 55	Player Ryan Lee Connor Cannizarro Jarrod Neumann Rowan Kelly	U.S. College/Canadian Club RIT/Nanaimo University of Denver Providence University Toronto Beaches
2018 Round 2 3 3 4 6	Selection 22 30 35 48 72	Player Kyle Killen Dennon Armstrong Julian Garritano Dylan Laprade Steven Lee	U.S. College/Canadian Club RIT Coquitlam Adanacs Sacred Heart University Brock University Fanshawe College



ENTRY DRAFT SELECTIONS (CONT.)

~~*~

2019			
Round	Selection	Player	U.S. College/Canadian Club
1	6	Warren Jeffrey	University of Vermont
2	23	Will Malcom	New Westminster Salmonbellies
2	26	Brett Craig	Seton Hall University
2	31	Jake McNabb	St. Catherine's Junior "A"
3	39	Dylan Kinnear	Towson University
5	69	Dan Bucaro	Georgetown
6	82	Liam Osborne	Belmont Abbey College
0	02	Eldin obborne	Demont Abbey Conege
2020			
Round	Selection	Player	U.S. College/Canadian Club
2	18	Ron John	University of Albany
2	22	Brett McIntyre	UMBC
2	28	Jordan Trottier	RIT
2	31	Jalen Chaster	Coquitlam Junior "A"
3	40	Curtis Conley	Trent University
4	66	Jared Bernhardt	Maryland University
6	86	Sam LeClair	Brock University
			-
2021			
Round	Selection	Player	U.S. College/Canadian Club
2	22	Asher Nolting	High Point University
3	44	Logan Wisnaukas	Maryland University
4	54	Keegan Khan	Maryland University
5	69	Jake Higgins	Maryland University
6	83	Noah Lebar	Kitchener Waterloo Junior "A"
2022			
Round	Selection	Player	U.S. College/Canadian Club
1	15	Owen Down	Robert Morris
3	51	Nick Musso	Coquitlam Junior "A"
5	89	Zach Geddes	Georgetown
6	104	Evan Zinn	Virginia
0	104		Virginia
2023			
Round	Selection	Player	U.S. College/Canadian Club
2	34	Ben McDonald	Okotokos Junior "A"
3	43	Sean Kriwokon	Okotokos Junior "A"
4	67	Matt Brandau	Yale
5	81	AJ Mercurio	Denver
6	96	Declan Fitzpatrick	Langley Junior "A"
2024			
Round	Selection	Player	U.S. College/Canadian Club
2	17	Owen Rahn	Orangeville Northman Junior "A"
2	21	Nathan Whittom	Mimico Mountaineers Junior "A"
3	42	Patrick McIntosh	University of Virginia
4	44	Ethan Robertson	Six Nations Arrows Junior "A"
5	58	Zack Goorno	University of Maryland
6	73	Dylan Hess	Georgetown University

46 2024-25 COLORADO MAMMOTH MEDIA GUIDE

2003 SEASON-BY-SEASON RESULTS AND STATISTICS

First place, East Division / Record: 9-7 (Home: 6-2; Away: 3-5; Overtime: 1-1)

-					•••••	,		,						
	Date Opponent				Result						Site			
J	lan. 3	3	Toronto		W, 13-12 OT		1-0		16,125		Denver			
J	lan. 11	18 Philadelphia			L, 13-11		1-1		3,586		Ottawa			
J	lan. 18				W, 13-9	2-1		16,606		Denver				
J	lan. 2	25	Philadelphia		L, 13-11		2-2		13,848		Philadelphia			
J	lan. 3	81	N.Y. Saints		W, 19-13		3-2		18,207		Denver			
F	eb. 6		N.Y. Saints		L, 20-12		3-3		3,472		Unionda	le		
F	eb. 8		New Jersey		W, 16-14		4-3		14,735		Denver			
F	eb. 14	1	Calgary		L, 14-13 OT		4-4		15,175		Denver			
F	eb. 2	1	Albany		L, 19-15		4-5		3,210		Albany			
Ν	1arch	1	Vancouver		Ŵ, 18-12		5-5		16,032		, Denver			
Ν	/arch	n 16	Vancouver		L, 14-9		5-6		7,250		Vancouv	/er		
Ν	1arch	n 21	Rochester		L, 16-12		5-7		16,820		Denver			
	1arch		New Jersey		W, 18-17		6-7		6,287		E. Ruthe	rford		
Ν	/arch	28	Albany		W, 19-16		7-7		18,207		Denver			
A	oril 5	5	Calgary		W, 14-11		8-7		13,139		Calgary			
	pril 1		Toronto		W, 13-10		9-7		17,888		Toronto			
	-													
#		Player		GP	G	Α		Pts	Shots	GWG	PPG	SHG	LB	
	00	Tom St		14	0	3		3	0	0	0	0	31	
З			lladay	16	30	29		59	203	2	10	2	74	
4		Tom P		16	11	10		21	42	0	1	1	37	
5			Hanford	16	1	5		6	18	0	0	0	80	
6			Langtry	15	28	34		62	140	3	6	1	107	
1			Gallant	16	3	5		8	7	0	0	1	75	
12		Al Truc		13	14	14		28	70	0	2	0	36	
	3	John		15	3	18		21	12	0	0	2	86	
	4		Fraham	4	2	1		3	4	0	0	0	10	
	6	Ted Do		14	28	42		70	182	1	6	1	73	
1			repchuk	12	21	19		40	106	0	3	6	42	
1			hearer	1	1	0	1		9	0	0	0	0	
	9	Josh S		14	8	20		28	34	0	1	0	112	
	21	Erik M		16	0	23		23	3	0	0	0	186	
	22	Gary G		16	61	35		96	253	3	11	5	105	
	23		eremet	2	0	4		4	3	0	0	0	7	
	23		Tierney	1	0	0		0	1	0	0	0	0	
	28		thington	4	1	1		2	1	0	0	0	8	
	34	Brian I		15	1	8		9	4	0	0	0	61	
	1	Bryan		10	3 0	6		9	10	0	0	0	36	
	3	0	Donovan	9		2 4		2 7	2	0	0	0	29	
	6		tewardson	6	3				11	0	0	0	20	
	7	Dave S		7	0	2		2 8	0	0	0	0	16	
	88		gelsby	12	2	6			23	0	0	0	72	
-)] 'atala	Fred J	enner	8	5	5		10	33	0	1	1	8	
1	otals				226	296	:	522	1171	9	41	20	1312	
ŧ	ŧ	Goalte	nder	GP	Mins	GA		Avg	Saves	Pct.	w	L		
C	00	Tom St	till	5	142:24	44	1	18.54	81	.648	1	1		
2	21	Erik M	iller	16	811:20	177	I	13.09	529	.749	8	6		



First place, West Division / Record: 13-3 (Home: 7-1; Away: 6-2; Overtime: 3-0)

inorp	nace, n							, .,			
Date Jan. 2 Jan. 9 Jan. 10 Jan. 10) 0 8	Opponent San Jose Arizona San Jose Vancouver	Result W, 17-8 W, 12-11 L, 13-12 W, 13-12 OT W, 14-12 OT			Record 1-0 2-0 2-1 3-1	Attenda 17,778 5,277 8,137 6,554	nce	Site Denver Glendale San Jose Vancouv	е	
Jan. 2 Jan. 3 Feb. 7 Feb. 2 Feb. 2 Feb. 2 March March March March April 3	30 4 7 8 1 6 1 13 1 19 1 21 1 26	Arizona Calgary Vancouver Calgary Anaheim Anaheim Philadelphia Rochester Arizona Calgary San Jose Anaheim		W, 14-13 0T L, 14-13 W, 11-10 W, 13-12 0T W, 13-8 W, 13-8 W, 15-10 W, 13-12 W, 13-12 W, 18-12 L, 14-13 W, 11-8 W, 18-6 W, 17-10		4-1 4-2 5-2 6-2 7-2 8-2 9-2 10-2 10-3 11-3 12-3 13-3	14,857 18,305 18,290 10,129 4,249 18,029 17,385 8,527 5,521 11,536 18,274 18,024		Denver Denver Calgary Anaheim Denver Denver Rocheste Glendale Calgary Denver Denver	er	
# 000 2 3 4 5 6 8 9 10 11 13 14 5 7 7 20 21 22 23 24 38 71 77 Totals	Player Tom St Tom Pl Del Ha Josh S Jamie Brian L Nick C Gavin I Jay Jc John V Rory G John V Rory G B.J. Po Ben Pr Scott S Erik Mi Gary G Brad S Curtis Brian F Gee No Shawr Dave S	till hair lladay Sims Hanford Langtry arlson Prout Jlbert Gallant Wilson rraham onke otter epchuk Stapleford iller teif Smith Reese ash o Cable	GP 1 2 16 13 13 16 12 16 13 8 3 8 16 16 16 16 9 12 16 16 5 14	G 0 1 24 5 3 24 2 34 18 2 14 0 2 4 19 3 0 55 5 6 0 0 1 1 223	A 0 21 12 3 26 9 57 17 7 19 2 1 3 18 9 1 38 4 13 11 13 5 8 317	Pts 0 1 45 17 6 50 11 91 35 9 33 2 3 7 37 12 1 93 29 19 11 13 6 9 540	Shots 0 1 150 23 12 155 13 122 88 8 8 8 8 2 8 8 8 2 8 8 105 12 2 244 41 36 4 0 18 6	GWG 0 0 1 0 0 3 2 0 1 0 0 0 0 5 1 0 0 0 5 1 0 0 0 13	PPG 0 1 0 7 0 7 0 7 0 1 9 0 0 0 0 1 7 0 0 0 1 1 0 0 0 1 50	SHG 0 1 0 3 0 0 1 0 0 0 0 0 0 0 0 0 0 0 0 0	LB 0 8 51 85 87 59 50 107 87 56 38 19 3 8 31 26 20 80 60 28 52 7 62 1082
# 21 38	Goalte Erik Mi Gee No	iller	GP 3 14	Mins 154:58 803:21	ga 30 143	Avg 11.62 10.6		Pct. .714 .790	W 2 11	L 0 3	

2005 SEASON-BY-SEASON RESULTS AND STATISTICS

Third place, West Division / Record: 8-8 (Home: 5-3; Away: 3-5; Overtime: 1-0)

Date Jan. 1 Jan. 2 Jan. 2 Feb. 4 Feb. 13 Feb. 2 March March March March March April 1 April 1	Arizona Buffalo Buffalo San Jose Calgary Arizona San Jose A San Jose A San Jose A Anaheim 13 Calgary 18 Philadelph 19 Anaheim I Minnesoto 2 Anaheim 9 Arizona	Calgary Arizona Buffalo San Jose Calgary Arizona San Jose San Jose Anaheim Calgary Philadelphia Anaheim Minnesota Anaheim		Calgary Arizona Buffalo San Jose Calgary Arizona San Jose San Jose Anaheim Calgary Philadelphia Anaheim Minnesota Anaheim Arizona Rochester		Result W, 12-7 L, 16-15 W, 11-8 L, 12-10 L, 18-16 W, 13-12 OT W, 14-6 W, 14-8 W, 13-12 L, 13-10 L, 15-12 W, 16-8 W, 15-9 L, 10-6 L, 15-12 L, 13-12		Record 1-0 1-1 2-2 2-3 3-3 4-3 5-3 6-3 6-3 6-4 6-5 7-5 8-5 8-5 8-6 8-7 8-8		Attendance 16,397 17,289 18,137 5,107 10,031 16,238 5,512 16,249 3,500 17,380 11,742 16,270 10,054 18,326 6,735 9,342		Denver Denver Denver San Jose Calgary Denver San Jose Denver Anaheim Denver Philadelphia Denver St. Paul Denver Glendale Rochester					FO
# 00 2 3 5 6 7 8 9 10 11 15 19 20 21 22 23 24 28 29 34 38 39 55 72 77 88 70 21 22 23 24 28 29 34 38 39 55 72 77 88 72 72 74 83 72 74 74 74 74 74 74 74 75 75 75 74 74 74 74 74 74 74 74 74 74 74 74 74		Pos G D F F F F F D G F F D G D F F D G D F F C D F F C D F F C D F F C D F F C D F F C D F F C D F F C D F F D F F C D F F C D F F C D F F C D F F F C D F F F F	GP 0 16 11 16 10 9 16 16 16 16 3 4 14 1 16 8 16 9 1 3 8 16 10 9 2 15 16	G 0211 0167628 1820640337140001 0283231 201 Mins	A 0 15 12 7 11 12 50 22 9 1 3 12 0 48 6 14 1 2 5 10 7 15 1 3 10 287 GA	Pts 0 17 23 7 27 19 18 78 40 11 1 9 16 0 81 13 28 1 1 2 6 10 9 23 4 5 41 488 Avg	PIM 0 21 6 45 10 20 38 32 40 23 2 2 19 0 4 0 12 8 0 0 13 6 12 10 0 31 0 372	PPG 0 1 0 1 4 0 6 2 0 0 3 0 0 9 0 1 0 0 0 0 2 2 0 16 47	0 0 0 1 2 1 1 1 0 0 0 0 0 0 0 0 0 0 0 0	GWG 0 0 1 0 1 1 0 0 0 0 0 0 0 0 0 0 0 0 0	LB 0 88 39 63 37 31 61 80 141 67 8 13 23 0 81 35 111 23 0 23 27 33 30 3 49 67 1133	Shots 0 9 85 10 76 38 28 139 116 8 9 25 23 0 185 33 51 6 4 4 1 0 3 59 8 11 121 1065	SPct .000 .222 .129 .000 .211 .184 .214 .201 .155 .250 .000 .240 .174 .000 .174 .000 .178 .212 .275 .000 .178 .212 .275 .000 .000 .000 .000 .000 .174 .000 .000 .174 .000 .000 .000 .000 .000 .240 .174 .000 .186 .182 .189	SOG 0 7 72 9 55 29 22 106 88 8 7 19 17 0 148 23 43 5 3 3 1 0 3 49 7 8 96 842	F0 0-0 0-0 280-420 0-0 0-0 0-0 0-0 0-0 0-0 0-0 0-0 0-0 0		
# 00 21	Goaltender Tom Still Erik Miller	GP 5 16		Mins 142:24 811:20	GA 44 177	Avg 18.54 13.09	81		Pct. .648 .749	W 1 8	L 1 6						



Second place, West Division / Record: 10-6 (Home: 6-2; Away: 4-4; Overtime: 1-1)

Date Opponent Result Record Attendance Site Dec. 30 Philadelphia L, 13-11 0-1 15,726 Denver Jan. 7 Rochester W, 12-11 1-1 16,850 Denver Jan. 13 San Jose W, 9-7 2-1 15,632 Denver Jan. 14 San Jose L, 10-7 2-2 6,277 San Jose L Jan. 21 Portland L, 12-11 2-3 9,916 Portland Edmonto Feb. 3 Arizona W, 18-17 0T 3-3 6,373 Glendale Feb. 11 San Jose W, 8-7 4-3 18,027 Denver Edmonton W, 15-10 5-4 12,028 Calgary March 12 Portland L, 12-11 5-5 15,247 Denver Feb.11 Calgary March 12 Portland L, 12-11 5-5 15,247 Denver March 12 Portland L, 12-11 5-5 15,247 Denver Feb.01 Feb.11
Jan. 7 Rochester W, 12-11 1-1 16,850 Denver Jan. 13 San Jose W, 9-7 2-1 15,632 Denver Jan. 14 San Jose L, 10-7 2-2 6,277 San Jose Jan. 21 Portland L, 12-11 2-3 9,916 Portland Feb. 3 Arizona W, 18-17 OT 3-3 6,373 Glendale Feb. 11 San Jose W, 15-10 5-3 16,732 Denver March 3 Edmonton W, 15-10 5-3 16,732 Denver March 11 Calgary L, 15-14 0T 5-4 12,028 Calgary March 12 Portland L, 12-11 5-5 15,247 Denver March 12 Portland L, 12-11 5-5 6,420 Glendale March 25 Edmonton W, 15-11 6-5 6,420 Glendale March 25 Edmonton W, 16-11 8-5 16,435 Denver April 2 Arizona W, 16-11 8-5 16,435 Denver April 8
Jan. 13 San Jose W, 9-7 2-1 15,632 Denver Jan. 14 San Jose L, 10-7 2-2 6,277 San Jose Jan. 21 Portland L, 12-11 2-3 9,916 Portland Feb. 3 Arizona W, 18-17 0T 3-3 6,373 Glendale Feb. 11 San Jose W, 8-7 4-3 18,027 Denver March 3 Edmonton W, 15-10 5-3 16,732 Denver March 11 Calgary L, 12-11 5-5 15,247 Denver March 12 Portland L, 12-11 5-5 15,247 Denver March 12 Portland L, 12-11 5-5 15,247 Denver March 13 Arizona W, 15-11 6-5 6,420 Glendale March 25 Edmonton W, 13-7 7-5 9,527 Edmonton April 2 Arizona W, 16-11 8-5 16,435 Denver April 8 Buffalo L, 14-12 8-6 11,895 Buffalo April 14
Jan. 14 San Jose L, 10-7 2-2 6,277 San Jose Jan. 21 Portland L, 12-11 2-3 9,916 Portland Feb. 3 Arizona W, 18-17 OT 3-3 6,373 Glendale Feb. 11 San Jose W, 8-7 4-3 18,027 Denver March 3 Edmonton W, 15-10 5-3 16,732 Denver March 11 Calgary L, 15-14 OT 5-4 12,028 Calgary March 12 Portland L, 12-11 5-5 15,247 Denver March 12 Portland L, 12-11 5-5 6,420 Glendale March 25 Edmonton W, 15-11 6-5 6,420 Glendale March 25 Edmonton W, 13-7 7-5 9,527 Edmonton April 2 Arizona W, 16-11 8-5 16,435 Denver April 8 Buffalo L, 14-12 8-6 11,895 Buffalo April 15 Calgary W, 17-7 10-6 11,884 Calgary # <t< td=""></t<>
Jan. 21 Portland L, 12-11 2-3 9,916 Portland Feb. 3 Arizona W, 18-17 0T 3-3 6,373 Glendale Feb. 11 San Jose W, 8-7 4-3 18,027 Denver March 3 Edmonton W, 15-10 5-3 16,732 Denver March 11 Calgary L, 15-14 0T 5-4 12,028 Calgary March 12 Portland L, 12-11 5-5 15,247 Denver March 12 Portland L, 12-11 5-5 6,420 Glendale March 25 Edmonton W, 15-11 6-5 6,420 Glendale March 25 Edmonton W, 16-11 8-5 16,435 Denver April 2 Arizona W, 16-11 8-5 16,435 Denver April 8 Buffalo L, 14-12 8-6 11,895 Buffalo April 14 Calgary W, 17-7 10-6 11,884 Calgary # Player Pos GP G A Pts PIM PPG S
Feb. 3 Arizona W, 18-17 0T 3-3 6,373 Glendale Feb. 11 San Jose W, 8-7 4-3 18,027 Denver March 3 Edmonton W, 15-10 5-3 16,732 Denver March 11 Calgary L, 15-14 0T 5-4 12,028 Calgary March 12 Portland L, 12-11 5-5 15,247 Denver March 18 Arizona W, 15-11 6-5 6,420 Glendale March 25 Edmonton W, 13-7 7-5 9,527 Edmonton April 2 Arizona W, 16-11 8-5 16,435 Denver April 8 Buffalo L, 14-12 8-6 11,895 Buffalo April 14 Calgary W, 11-8 9-6 17,698 Denver April 15 Calgary W, 17-7 10-6 11,884 Calgary # Player Pos GP G A Pts PIM PPG SHG GWG LB Shots SPct SOG F0 2
Feb. 11 San Jose W, 8-7 4-3 18,027 Denver March 3 Edmonton W, 15-10 5-3 16,732 Denver March 11 Calgary L, 15-14 0T 5-4 12,028 Calgary March 12 Portland L, 12-11 5-5 15,247 Denver March 18 Arizona W, 15-11 6-5 6,420 Glendale March 25 Edmonton W, 13-7 7-5 9,527 Edmonton April 2 Arizona W, 16-11 8-5 16,435 Denver April 2 Arizona W, 16-11 8-5 16,435 Denver April 8 Buffalo L, 14-12 8-6 11,895 Buffalo April 14 Calgary W, 17-7 10-6 11,884 Calgary # Player Pos GP G A Pts PIM PPG SHG GWG LB Shots SPct SOG F0 2 Pat Coyle D 16 1 11 12 6 0 <
March 3 Edmonton W, 15-10 5-3 16,732 Denver March 11 Calgary L, 15-14 0T 5-4 12,028 Calgary March 12 Portland L, 12-11 5-5 15,247 Denver March 18 Arizona W, 15-11 6-5 6,420 Glendale March 25 Edmonton W, 13-7 7-5 9,527 Edmonton April 2 Arizona W, 16-11 8-5 16,435 Denver April 2 Arizona W, 16-11 8-5 16,435 Denver April 8 Buffalo L, 14-12 8-6 11,895 Buffalo April 14 Calgary W, 17-7 10-6 11,884 Calgary # Player Pos GP G A Pts PIM PPG SHG GWG LB Shots SPct SOG F0 2 Pat Coyle D 16 1 11 12 6 0 0 97 7 .143 7 0-0
March 3 Edmonton W, 15-10 5-3 16,732 Denver March 11 Calgary L, 15-14 0T 5-4 12,028 Calgary March 12 Portland L, 12-11 5-5 15,247 Denver March 18 Arizona W, 15-11 6-5 6,420 Glendale March 25 Edmonton W, 13-7 7-5 9,527 Edmonton April 2 Arizona W, 16-11 8-5 16,435 Denver April 2 Arizona W, 16-11 8-5 16,435 Denver April 8 Buffalo L, 14-12 8-6 11,895 Buffalo April 14 Calgary W, 17-7 10-6 11,884 Calgary # Player Pos GP G A Pts PIM PPG SHG GWG LB Shots SPct SOG F0 2 Pat Coyle D 16 1 11 12 6 0 0 97 7 .143 7 0-0
March 11 Calgary L, 15-14 0T 5-4 12,028 Calgary March 12 Portland L, 12-11 5-5 15,247 Denver March 18 Arizona W, 15-11 6-5 6,420 Glendale March 25 Edmonton W, 13-7 7-5 9,527 Edmonton April 2 Arizona W, 16-11 8-5 16,435 Denver April 8 Buffalo L, 14-12 8-6 11,895 Buffalo April 14 Calgary W, 17-7 10-6 11,884 Calgary # Player Pos GP G A Pts PIM PPG SHG GWG LB Shots SPct SOG F0 2 Pat Coyle D 16 1 11 12 6 0 0 97 7 .143 7 0-0
March 12 Portland L, 12-11 5-5 15,247 Denver March 18 Arizona W, 15-11 6-5 6,420 Glendale March 25 Edmonton W, 13-7 7-5 9,527 Edmonton April 2 Arizona W, 16-11 8-5 16,435 Denver April 8 Buffalo L, 14-12 8-6 11,895 Buffalo April 14 Calgary W, 11-8 9-6 17,698 Denver April 15 Calgary W, 17-7 10-6 11,884 Calgary # Player Pos GP G A Pts PIM PPG SHG GWG LB Shots SPct SOG F0 2 Pat Coyle D 16 1 11 12 6 0 0 97 7 .143 7 0-0
March 18 Arizona W, 15-11 6-5 6,420 Glendale March 25 Edmonton W, 13-7 7-5 9,527 Edmonton April 2 Arizona W, 16-11 8-5 16,435 Denver April 8 Buffalo L, 14-12 8-6 11,895 Buffalo April 14 Calgary W, 17-7 10-6 11,884 Calgary # Player Pos GP G P PIM PPG SHG GWG LB Shots SPct SOG F0 2 Pat Coyle D 16 1 11 12 6 0 0 97 7 .143 7 0-0
March 25 Edmonton W, 13-7 7-5 9,527 Edmonton April 2 Arizona W, 16-11 8-5 16,435 Denver April 8 Buffalo L, 14-12 8-6 11,895 Buffalo April 14 Calgary W, 11-8 9-6 17,698 Denver April 15 Calgary W, 17-7 10-6 11,884 Calgary # Player Pos GP G A Pts PIM PPG SHG GWG LB Shots SPct SOG F0 2 Pat Coyle D 16 1 11 12 6 0 0 97 7 .143 7 0-0
April 2 Arizona W, 16-11 8-5 16,435 Denver April 8 Buffalo L, 14-12 8-6 11,895 Buffalo April 14 Calgary W, 11-8 9-6 17,698 Denver April 15 Calgary W, 17-7 10-6 11,884 Calgary # Player Pos GP G A Pts PIM PPG SHG GWG LB Shots SPct SOG F0 2 Pat Coyle D 16 1 11 12 6 0 0 97 7 .143 7 0-0
April 8 Buffalo L, 14-12 8-6 11,895 Buffalo April 14 Calgary W, 11-8 9-6 17,698 Denver April 15 Calgary W, 17-7 10-6 11,884 Calgary # Player Pos GP G A Pts PIM PPG SHG GWG LB Shots SPct SOG F0 2 Pat Coyle D 16 1 11 12 6 0 0 97 7 .143 7 0-0
April 14 Calgary W, 11-8 9-6 17,698 Denver April 15 Calgary W, 17-7 10-6 11,884 Calgary # Player Pos GP G P PIM PPG SHG GWG LB Shots SPct SOG F0 2 Pat Coyle D 16 1 11 12 6 0 0 97 7 .143 7 0-0
April 15 Calgary W, 17-7 10-6 11,884 Calgary # Player Pos GP G A Pts PIM PPG SHG GWG LB Shots SPct SOG FO 2 Pat Coyle D 16 1 11 12 6 0 0 0 97 7 .143 7 0-0
Player Pos GP G A Pts PIM PPG SHG GWG LB Shots SPct SOG FO 2 Pat Coyle D 16 1 11 12 6 0 0 97 7 .143 7 0-0
2 Pat Coyle D 16 1 11 12 6 0 0 0 97 7 .143 7 0-0
3 Mike Law F 3 2 1 3 0 1 0 0 11 9 .222 7 0-0
4 Josh Sims F 16 12 7 19 26 2 2 1 104 62 .194 45 0-0
5 Jamie Hanford D 16 0 7 7 24 0 0 0 73 10 .000 8 267-43
6 Brian Langtry F 15 24 26 50 9 9 1 4 72 153 .157 120 0-0
8 Nick Carlson F 16 14 15 29 51 3 3 2 56 43 .326 33 1-1
9 Gavin Prout F 16 29 64 93 42 12 2 0 89 133 .218 101 1-3
10 Jay Jalbert D 16 19 29 48 55 0 0 0 152 141 .135 112 0-0
11 John Gallant D 15 1 6 7 23 0 1 0 77 13 .077 10 0-0
14 Andy Glen D 2 1 0 1 6 0 0 0 6 1 1.000 1 0-0
19 Ben Prepchuk F 15 12 19 31 10 3 0 1 38 86 .140 63 0-0
20 Scott Stapleford D 3 1 0 1 0 0 0 0 5 5 .200 5 0-0
21 Steve Voituk F 3 1 0 1 5 0 0 0 4 13 .077 10 0-0
25 Chris K. Gill F 16 29 16 45 6 17 0 1 55 93 .312 74 0-0
28 Tom Ethington D 15 3 2 5 18 1 0 0 41 8 .375 8 0-0
29 John McLellan G O O O O O O O O O O O 0.000 O 0-0
30 Chris Levis G 10 0 1 1 0 0 0 0 3 2 .000 1 0-0
37 Andrew Burkholder F 6 6 7 13 0 0 1 0 15 34 .176 24 0-0
(TOTALS) 7 6 7 13 0 0 1 0 15 35 .171 25 0-0
38 Gee Nash G 14 1 9 10 0 0 0 0 23 4 .250 4 0-0
42 Gewas Schindler F 4 2 3 5 6 0 0 0 3 17 .118 14 0-0
44 Dan Carey F 16 17 45 62 2 9 0 0 80 139 .122 105 0-0
48 Rich Catton D 16 1 6 7 24 0 0 0 68 10 .100 7 0-0
66 Matt Leveque D 4 2 0 2 6 0 0 13 6 .333 5 0-0
77 Dave Stilley D 12 0 2 2 64 0 0 0 23 1 .000 1 2-4
88 Dan Stroup F 15 22 12 34 2 12 0 1 52 117 188 93 0-0
Totals 200 288 488 409 69 10 10 1160 1099 .182 850 271-438
Goaltender GP Mins GA Avg Saves Pct. W L
•
30 Chris Levis 10 292:55 4 3 56 11.47 208 .788 38 Gee Nash 14 670:51 6 3 115 10.29 425 .787
00 000 MUSH 14 0/0.01 0 0 110 10.29 420 ./0/

2007 SEASON-BY-SEASON RESULTS AND STATISTICS

First place, West Division / Record: 12-4 (Home: 7-1; Away: 5-3; Overtime: 2-0)

		.,	, a. 12		, .		010101	10. 2	.,						
Date	Opponent		Res			Record		ndana	ce	Site					
Dec. 3	0 Rochester		W, 2	20-15		1-0	15,6			Denver					
Jan. 5			W, 1			2-0	7,179			Glendale					
Jan. 13	3 Buffalo			1-10 OT		3-0	16,5			Denver					
Jan. 19			W, 1	6-9		4-0	11,06			Edmonto	n				
Jan. 2			L, 17	/-13		4-1	11,58			Calgary					
Jan. 2	5 Portland		W, 1	5-11		5-1	14,3			Denver					
Feb. 3	Edmonton		W, 1	6-7		6-1	17,8	04		Denver					
Feb. 15	5 Portland		W, 1	0-8		7-1	7,193	2		Portland					
Feb. 18	8 Calgary		W, 1	5-12		8-1	17,91	1		Denver					
Feb. 24	4 Portland		W, 1	3-7		9-1	18,0	24		Denver					
March	17 Toronto		W, 1	3-12		10-1	15,6	14		Toronto					
March	24 Buffalo		L, 19	9-15		10-2	15,15	56		Buffalo					
March	30 Arizona		L, 14	1-8		10-3	18,0	27		Denver					
March	31 Minnesota		W, 1	1-9		11-3	10,11	4		St. Paul					
April 12	2 San Jose		W, 1	3-12		12-3	16,0	12		Denver					
April 1	3 San Jose		L, 11	-10		12-4	3,28	88		San Jose	;				
ш	Dimen	Dee	GP	G		Pts	РІМ	PPG	SHG	GWG	LB	Ohata	SPct	SOG	FO
# 2	Player Pat Coyle	Pos D	13	1	А З	PIS 4	РІМ 4	0	, опо 1	0	LВ 61	Shots 3	.333	2	г о 0-0
2	Mike Law	F	13	13	3 12	4 25	4	4	2	0	58	3 85	.333	2 72	0-0
3 4	Josh Sims	Ť	14	19	20	25 39	12	4	4	0	136	85 92	.207	67	0-0 1-1
4 5	Jamie Hanford	D	15	2	20 4	59 6	14	0	4	0	72	92 12	.207 .167	7	275-416
6	Brian Langtry	F	16	31	4 36	67	24	13	2	1	77	232	.134	, 181	1-1
8	Nick Carlson	Ť	8	3		7	24 12	0	0	0	23	12	.250	10	0-0
o 9	Gavin Prout	F	o 16	30	4 59	7 89	32	11	2	1	23 85	141	.230	108	0-0 0-1
9 11	John Gallant	r D	11	1	8	89 9	32 11	1	0	1	85 79	5	.213	3	0-0
13	Scott Davidson	T	1	0	0	9	0	Ö	0	0	2	3	.000	2	19-29
18	Nenad Gajic	Ť	16	13	24	37	14	1	2	1	102	39	.333	32	0-0
19	Ben Prepchuk	F	13	15	24 16	31	4	7	0	0	36	82	.183	65	0-0
28	Tom Ethington	D	13	0	2	2	12	0	0	0	36	10	.000	8	0-0
30	Chris Levis	G	10	0	2	2	4	0	0	0	8	0	.000	0	0-0
37	Andrew Burkholder	F	3	1	2	3	0	0	0	0	6	17	.059	12	0-0
38	Gee Nash	G	3 14	0	6	6	0	0	0	0	28	1	.000	12	0-0
38 44	Dan Carey	F	14	32	44	76	9	7	2	1	28 75	155	.206	112	0-0
47	Jason Bloom	Ť	10	2	9	11	10	0	0	0	33	15	.133	11	0-0
48	Rich Catton	D	16	0	8	8	33	0	0	0	63	3	.000	2	0-0
55	Jim Moss	T	8	3	8	11	36	0	0 0	1	40	10	.300	9	0-0
66	Matt Leveque	Ď	12	1	2	3	19	õ	Ő	0	35	6	.167	5	0-0
72	Jordan Cornfield	F	9	9	3	12	6	1	0	1	21	43	.209	36	0-0
77	Dave Stilley	D	12	2	4	6	20	Ö	0	0	25	43 5	.209	5	1-4
85	Jamie Shewchuk		15	27	26	53	19	13	0	1	20 69	100	.270	80	0-0
94	Matt Taylor	F	4	4	4	8	8	0	0	1	7	23	.270	16	0-0
Totals	Mutt Tuylor	Г	4	4 209	4 306	8 515	° 339	58	15	12	, 1187	23 1094	.174 .191	846	297-452
				209	500	010	009	50	10	12	1107	1074	.171	040	27/-402
#	Goaltender	GP		Mins	GA	Avg		ves	Pct.	W	L				
30	Chris Levis	10		285:50	3	4	50		10.50	177	.780				
38	Gee Nash	14		681:29	9	0	128	3	11.27	452	.779				



Second place, West Division / Record: 9-7 (Home: 6-2; Away: 3-5; Overtime: 1-0)

0000						.,,	0,010								
Date	Opponent		Res	ult	I	Record	Atte	ndano	ce	Site					
Dec.	29 Calgary		W, 1	0-9		-0	17,8			Denver					
Jan.				4-11		2-0	17,5			Denver					
Jan.	24 Portland		W, 1	2-11 OT		3-0	6,32			Portland					
Jan.	26 San Jose		W, 1		4	4-0	18,0			Denver					
Feb. 7	7 Portland		W, 1	5-12	Į	5-0	15,9	10		Denver					
Feb. 1	5 Philadelph	ia	L, 15	5-13	ł	5-1	17,10)9		Denver					
Feb. 2	24 Calgary		L, 12	2-9	ł	5-2	10,2	03		Calgary					
Marc			L, 12	2-8	ł	5-3	18,2			Denver					
Marc	h 14 Calgary		Ŵ, 1		(5-3	11,13			Calgary					
Marc			L, 16		(5-4	6,18			Portland					
April	3 Rochester		Ŵ, 1	1-8		7-4	16,8			Denver					
April			L, 12		-	7-5	16,9	05		Buffalo					
April			Ĺ, 14		-	7-6	6,33			New Yorl	k City				
April			Ŵ, 1		8	B-6	18,3	01		Denver	,				
April			W, 1	3-8	(9-6	8,14	2		Edmonto	n				
April			L, 11	-6	(9-7	2,91	6		San Jose	е				
#	Plaver	Pos	GP	G		Pts	РІМ	PPG	SHG	GWG	LB	Shots	SPct	SOG	FO
# 1	Jed Prossner	F	11 11	и 14	A 10	24	2	0	3 3 1 U	0	ЦВ 32	101	.139	306 73	го 0-0
2	Pat Coyle	r D	15	14	8	24 9	2 14	0	0	0	32 74	5	.139	3	0-0
4	Josh Sims	T	10	5	о 5	9 10	14	0	1	0	74 59	5 25	.200	3 18	0-0 0-1
6	Brian Langtry	F	14	30	33	63	21	8	0	0	58	189	.200	144	0-0
8	Nick Carlson	Ť	16	8	7	15	23	0	0	2	58	37	.216	25	0-0
9	Gavin Prout	F	16	25	, 67	92	23 14	8	3	0	85	171	.146	128	5-13
10	Nenad Gajic	Ť	16	6	18	24	8	0	0	0	121	18	.333	16	0-2
11	John Gallant	D	15	õ	6	6	10	Ö	0	0	79	8	.000	4	0-0
16	Matt Brown	F	3	3	3	6	2	1	0	0	5	13	.231	10	0-0
20	Bruce Murray	D	16	Ő	4	4	24	Ö	Ő	Ö	73	5	.000	4	0-0
23	Chris S. Gill	Ť	6	õ	4	4	6	õ	Ő	Ő	33	6	.000	4	36-69
25	Chris K. Gill	F	5	6	7	13	4	4	1	0	11	26	.231	21	0-0
20	(TOTALS)	1	13	18	í2	30	14	10	1	1	38	77	.234	58	0-0
28	Tom Ethington	D	16	1	3	4	30	0	0 0	0 0	60	7	.143	5	0-0
30	Chris Levis	G	8	0	1	1	4	õ	Ő	Ő	7	0	.000	0 0	0-0
38	Gee Nash	Ğ	13	Õ	4	4	2	õ	ŏ	õ	, 14	õ	.000	Õ	0-0
43	Dylan Llord	F	3	3	2	5	2	Õ	õ	Õ	8	14	.214	10	0-0
44	Dan Carey	F	11	22	27	49	0	8	1	1	68	138	.159	95	0-0
47	Jason Bloom	Ť	9	5	6	11	4	Ō	Ō	1	19	28	.179	24	28-60
48	Rich Catton	D	16	1	2	3	55	Ō	Ō	Ō	54	4	.250	4	0-0
55	Jim Moss	Т	12	0	5	5	17	0	0	0	45	5	.000	3	131-259
66	Matt Leveque	D	8	0	1	1	13	0	0	0	22	4	.000	3	5-10
72	Jordan Cornfield	F	7	7	11	18	2	1	0	0	27	40	.175	29	0-0
85	Jamie Shewchuk	F	15	26	38	64	24	10	0	3	69	145	.179	111	0-0
95	Jason Wulder	F	16	21	26	47	4	13	Ō	2	48	89	.236	72	0-0
Total				184	298	482	329	53	7	9	1129	1078	.171	806	205-414
ш	Cogltondor	00		Mine	~	A	0		Det						
#	Goaltender	GP		Mins	GA	Avg		ves	Pct.	W	L .789				
30 38	Chris Levis	8 13		322:49 640:24	2 7	3 4	54 112		10.04 10.49	202 366	.789 .766				
30	Nash, Gee	13		040.24	1	4	112		10.49	300	.700				

2009 SEASON-BY-SEASON RESULTS AND STATISTICS

Fourth place, West Division / Record: 7-9 (Home: 4-4; Away: 3-5; Overtime: 0-2)

Date Jan. 9 Jan. 10 Jan. 24 Jan. 31 Feb. 7 Feb. 14 Feb. 21 Feb. 22 March March March March March April 3 April 11 April 17	4 Edmonton New York Minnesota Calgary San Jose Edmonton 4 San Jose 21 Calgary 22 Minnesota 28 Philadelph Rochester Portland San Jose	ia	L, 12 L, 11 W, 1 W, 1 L, 12 L, 10 W, 1 L, 13 W, 1 L, 17 L, 12 L, 13	2-10 4-5 -9 2-8 3-8 3-12 4-9 0-9 4-11 3-10 3-10 3-11 7-13 2-8 3-12 0T -10 0T		Record 1-0 1-1 1-2 2-2 3-2 4-2 4-3 4-4 5-4 5-4 5-5 6-5 6-5 6-6 6-7 6-8 6-9 7-9	Atte 6,85 16,9 16,7 15,0 11,17 17,71 5,57 7,24 3,53 10,9 15,5 11,87 16,8 7,85 16,18 16,75	87 34 23 4 12 78 19 35 58 94 76 34 59 39	Ce	Site Portland Denver Denver St. Paul Denver San Jose Edmonto San Jose Calgary Denver Philadelp Denver Portland Denver Denver	e n e ohia				
00 1 3 4 5 6 7 8 9 10 11 14 15 20 21 23 26 28 30 38 40 41 44 48 55 66	Player Curtis Palidwor (Totals) Jed Prossner Tim Booth Josh Sims Mike Ward Brian Langtry Bryan Safarik Nick Carlson Gavin Prout Nenad Gajic John Gallant Steve Forsythe Tyler Crompton Bruce Murray Gary Rosyski Chris Gill Andrew Potter Tom Ethington Jeremy Ogden Gee Nash Matt Danowski (Totals) Andrew Leyshon Dan Carey Rich Catton Jim Moss Matt Leveque Jamie Shewchuk	Pos G F T T T F F F T D D F D F T F F D G G F D T D F	GP 5 14 14 3 3 6 16 16 16 5 16 11 13 9 15 4 11 1 16 1 3 9 9 15 5 15 0 12 16	G 0 15 0 1 0 38 1 4 26 3 1 0 9 0 15 2 17 1 2 0 0 7 7 0 5 0 0 4 20 172	A 2 3 20 0 5 3 41 10 14 48 2 11 0 5 4 36 1 4 0 5 0 0 7 7 4 9 5 0 2 33 271	Pts 2 35 0 6 3 79 11 18 74 5 12 0 14 4 5 12 0 14 4 5 1 21 1 7 0 0 14 14 5 0 6 53 443	PIM 0 4 2 24 30 20 14 2 14 2 14 2 14 2 14 2 14 2 14 2	PPG 0 4 0 0 0 10 0 0 7 0 0 0 0 7 0 0 0 0 2 2 0 0 0 0 8 4 5	SHG 0 0 0 0 0 0 0 0 0 0 0 0 0 0 0 0 0 0 0	GWG 0 2 0 0 1 0 0 1 0 0 0 0 0 0 0 0 0 0 0 0	LB 0 34 7 22 24 80 98 83 96 32 91 13 35 41 54 22 2 61 0 4 18 18 1 27 57 0 46 70 1059	Shots 0 1 100 0 7 4 236 10 33 147 9 4 0 45 2 137 4 43 3 13 0 59 59 0 50 3 0 11 160 1083	SPct .000 .150 .000 .143 .000 .143 .000 .161 .100 .121 .177 .333 .250 .000 .200 .000 .200 .000 .200 .000 .395 .333 .154 .000 .109 .500 .395 .333 .154 .000 .119 .119 .100 .000 .119 .119 .100 .000 .364 .125 .159	SOG 0 1 71 0 5 2 183 5 26 107 9 4 0 37 1 88 4 33 2 11 0 43 43 0 43 43 0 35 2 0 9 121 801	F0 0-0 0-0 21-54 4-6 0-0 0-0 0-0 8-23 0-0 0-0 8-23 0-0 0-0 39-75 0-0 0-0 33-80 0-0 0-0 33-80 0-0 0-0 0-0 0-0 0-0 0-0 0-0 0-0 0-0
00 30 38	Goaltender Curtis Palidwor (Totals) Jeremy Ogden Gee Nash Andrew Leyshon	GP 12 14 1 3 16		Mins 111:51 157:17 1:09 106:44 752:06	GA 1 1 0 1 5	Avg 1 2 0 1 7	Sa 22 32 0 24 137		Pct. 11.80 12.21 .00 13.49 10.93	W 55 84 0 55 468	L .696 .724 .000 .696 .774				



Fifth place, West Division / Record: 4-12 (Home: 0-8; Away: 4-4; Overtime: 3-0)

		17 100	01u. -	12 (110)	110.0	0,	y/	overun	10.0	0,									
Date	Opponent		Res	ult		Reco	ord	Atten	danc	e	Site								
Janu	ary 9 Washingto	n	L, 17	7-8		0-1		4,737	7		Everet	t							
Janu	ary 16 Edmonton		L, 14	1-13		0-2		15,178	3		Denve	r							
Janu	ary 22 Minnesota	l	W, 1	5-14 OT		1-2		8,648	3		St. Pau	J							
Janu	ary 23 Philadelph	ia	W, 1	2-11 OT		2-2		8,201			Philad	elphi	ia						
Janu	arý 30 Washingto	n	L, 12			2-3		15,24	2		Denve	r							
Febru	ary 5 Orlando		L, 12			2-4		13,95	3		Denve	r							
Febru	ary 20 Minnesota	l	L, 15	5-5		2-5		9,983	3		St. Pau	J							
Febru	uarý 27 Minnesota	l	L, 13			2-6		15,42			Denve	r							
Marc	h 13 Edmonton		L, 13	3-9		2-7		14,56	6		Denve	r							
Marc		n	L, 15			2-8		15,102			Denve	r							
Marc	h 27 Washingto	n	L, 12	2-9		2-9		5,808	3		Everet	t							
April	3 Buffalo		W, 1	2-11 OT		3-9		16,95	1		Buffalo	5							
April	9 Edmonton		W, 1	4-10		4-9		7,493	3		Edmon	ton							
April	10 Calgary		L, 12	2-11		4-10		12,32			Calgar	y							
April			L, 9	-7		4-11		15,104	4		Denve	ŕ							
April	23 Calgary		L, 11	-10		4-12		15,72	7		Denve	r							
#	Digwor	Pos	GP	G	Α	Pts	РІМ	PPG	PP/	A SHG	SHA	GW	G LB	то	СТО	S	SPct	SOG	FO
# 1	Player Prossner, Jed	F	13	2 5	а 10	35	0	5	1	а опо 0	о 0	0	58	0	0	5 111	.225	306 87	г о 0-0
5	Morgan, David	D	3	0	0	0	12	0	0	0	0	0	5	0	0	0	.225	0	0-0
6	Langtry, Brian	F	3 16	0 24	0 41	65	6	2	12	0	0	0	- 5 68	0	0	192	.000	153	0-0
8	Carlson, Nick	Ť	15	3	13	16	12	0	1	0	0	1	71	0	0	15	.200	13	0-0
9	Gajic, Ilija	F	10	16	11	27	23	2	2	1	Ö	0	54	Ö	0	100	.160	81	0-0 0-1
10	Gajic, Alex	F	16	26	22	48	29	7	3	1	ŏ	1	57	õ	ŏ	100	.245	85	0-0
11	Gallant, John	D	13	0	3	3	6	Ó	ŏ	Ö	ŏ	0	57	ŏ	ŏ	1	.000	1	0-0
14	Forsythe, Steve	D	9	õ	3	3	2	ŏ	Õ	ŏ	õ	ŏ	20	Õ	ŏ	1	.000	1	0-0
17	Richardson, Brad	D	í4	õ	4	4	18	Õ	õ	ŏ	õ	ŏ	77	õ	õ	5	.000	2	167-362
19	Gajic, Nenad	Ť	9	Ō	13	13	10	Ō	1	Ō	Õ	Ō	40	Ō	Ō	12	.000	10	0-0
20	Murray, Bruce	Ď	16	1	4	5	30	Ō	1	Ō	1	Ō	78	Ō	Ō	5	.200	5	0-0
24	McFadyen, John	D	8	0	0	0	52	0	0	0	0	0	15	0	0	1	.000	1	0-0
25	Gill, Chris	F	2	1	0	1	0	0	0	0	0	0	6	0	0	4	.250	4	0-0
26	Wilson, Matt	D	2	0	0	0	0	0	0	0	0	0	4	0	0	0	.000	0	3-4
27	Smith, Cliff	Т	13	10	10	20	16	0	1	0	0	0	39	0	0	53	.189	39	10-20
28	Ethington, Tom	D	15	2	4	6	6	0	0	0	1	1	57	0	0	5	.400	5	0-0
33	Veltman, Peter	F	5	0	4	4	5	0	0	0	0	0	8	0	0	11	.000	7	11-19
48	Catton, Rich	D	14	1	5	6	11	0	0	0	1	0	42	0	0	5	.200	4	0-0
65	Floris, Jamie	F	4	2	4	6	0	0	0	0	0	0	4	0	0	7	.286	4	11-24
77	Dhaliwal, Shawn	F	1	0	2	2	0	0	0	0	0	0	1	0	0	4	.000	4	0-0
85	Shewchuk, Jamie	F	16	31	35	66	13	3	5	1	0	1	83	0	0	161	.193	123	0-0
91	Conway, Cory	F	10	9	25	34	7	3	6	0	1	0	40	0	0	62	.145	52	0-0
Totals	3		16	167	266	433	290	22	39	4	4	4	1043	0	0	974	.171	765	203-437
#	Goaltender	GP		Mins	w		L	GA		GAA	sv		SV%						
<i>"</i> 30	Levis, Chris	11		556:3			9	106		11.43	345		.765						
41	Leyshon, Andrew	16		372:00			3	83		13.38	209		.716						
00	Palidwor, Curtis	1		21:11	0		0	4		11.33	15		.789						
88	Tyacke, Neil	4		17:35	0		0	6		20.47	3		.333						

2011 SEASON-BY-SEASON RESULTS AND STATISTICS

Fourth place, West Division / Record: 5-11 (Home: 3-5; Away: 2-6; Overtime: 1-2)

DateOpponentJanuary 8WashingtonJanuary 15CalgaryJanuary 22PhiladelphiaJanuary 29PhiladelphiaJanuary 29PhiladelphiaFebruary 5WashingtonFebruary 12BostonFebruary 18WashingtonFebruary 20MinnesotaMarch 4MinnesotaMarch 26BostonApril 1EdmontonApril 2EdmontonApril 3CalgaryApril 4MinnesotaMarch 26BostonApril 5CalgaryApril 9EdmontonApril 9EdmontonApril 15CalgaryApril 23Minnesota	L, W, L, L, L, L, V, U, W, V, V, V,	esult 11-10 OT , 8-7 11-10 12-11 10-8 11-6 20-7 12-10 11-10 OT , 9-8 14-10 , 7-6 14-13 , 13-6 , 11-7 12-8	Record 0-1 1-1 1-2 1-3 1-4 1-5 1-6 1-7 1-8 2-8 2-9 3-9 3-9 3-10 4-10 5-10 5-11	Attendance 17,029 9,346 16,034 8,616 14,091 8,462 3,160 15,825 13,957 17,123 7,092 15,027 12,213 7,164 17,841 9,623	e Site Denver Calgary Denver Philadelp Denver Boston Everett Denver Denver Edmonto Denver Calgary Edmonto Denver Minnesot	1		
00Martin, ConnorF1Prossner, JedF4Crotty, NedF5Davies, BenF6Langtry, BrianF7Allen, MacF8Carlson, NickF9Prout, GavinF10Gajic, AlexF11Gallant, JohnF12Park, JarettF14Forsythe, SteveF15Campeau, TimF17Toll, SteveF19Gajic, IlijaF19Gajic, NenadF24Grant, JohnF25Smith, CliffF28Ethington, TomF44Carey, DanF65Floris, JamieF66Leveque, MattF88Hawksbee, IanF90Dalgarno, JoelF97Wasson-MQuigge,JoshF	9 8 0 14 0 14 0 15 0 14 0 15 0 14 10 15 11 15 15 16 15 16 15 16 15 16 15 16 15 16 15 16 15 16 15 16 15 16 15 16 15 16 15 16 15 16 15 16 15 16 15 16 16 12 17 15 18 16 16 16 17 16 18 16 19 16 10 17 10 18 10 10 10 10 <tr< td=""><td>$\begin{array}{cccccccccccccccccccccccccccccccccccc$</td><td>Pts PIM 2 0 17 2 4 4 2 20 40 18 7 57 9 27 23 7 48 0 4 35 2 0 13 19 0 0 13 28 1 16 83 12 0 22 11 17 35 0 7 2 4 12 15 2 1 0 15 2 15 0 387 353 L 9 2 2</td><td>140 25</td><td>SHG SHA G 0 0 0 0 0 0 0 0 0 0 0 0 0 0 0 0 0 0 0 0 0 0 0 0 0 0 0 0 0 0 0 0 0 0 0 0 0 0 0 0 0 0 0 0 0 0 0 0 0 0 0 0 0 0 0 0 0 0 0 0 0 0 0 0 0 0 0 0 0 0 0 0 0 0 0 0 0 0 0 0 0 0 0 0 0<td>$\begin{array}{cccccccccccccccccccccccccccccccccccc$</td><td>CTO S 0 32 2 46 6 17 6 4 2 115 16 9 6 10 0 51 3 118 8 3 23 12 21 13 0 0 19 46 0 3 21 13 0 0 19 46 0 3 3 267 0 1 0 48 15 8 3 75 3 4 1 38 3 1 2 58 0 2 3 44</td><td>SPctSOGF0$.063$240-0$.109$330-0$.059$150-0$.250$30-0$.130$790-0$.222$726-61$.300$80-0$.059$370-0$.203$880-0$.333$20-3$.000$100-0$.000$10-0$.000$10-0$.000$10-0$.154$113-11$.000$00-0$.152$380-0$.000$10-0$.152$380-0$.000$10-0$.152$380-0$.000$10-0$.135$2030-0$.135$2030-0$.130$151-1$.000$2148-316$.132$270-0$.000$10-0$.207$450-0$.500$10-0$.142$790178-392</td></td></tr<>	$\begin{array}{cccccccccccccccccccccccccccccccccccc$	Pts PIM 2 0 17 2 4 4 2 20 40 18 7 57 9 27 23 7 48 0 4 35 2 0 13 19 0 0 13 28 1 16 83 12 0 22 11 17 35 0 7 2 4 12 15 2 1 0 15 2 15 0 387 353 L 9 2 2	140 25	SHG SHA G 0 0 0 0 0 0 0 0 0 0 0 0 0 0 0 0 0 0 0 0 0 0 0 0 0 0 0 0 0 0 0 0 0 0 0 0 0 0 0 0 0 0 0 0 0 0 0 0 0 0 0 0 0 0 0 0 0 0 0 0 0 0 0 0 0 0 0 0 0 0 0 0 0 0 0 0 0 0 0 0 0 0 0 0 0 <td>$\begin{array}{cccccccccccccccccccccccccccccccccccc$</td> <td>CTO S 0 32 2 46 6 17 6 4 2 115 16 9 6 10 0 51 3 118 8 3 23 12 21 13 0 0 19 46 0 3 21 13 0 0 19 46 0 3 3 267 0 1 0 48 15 8 3 75 3 4 1 38 3 1 2 58 0 2 3 44</td> <td>SPctSOGF0$.063$240-0$.109$330-0$.059$150-0$.250$30-0$.130$790-0$.222$726-61$.300$80-0$.059$370-0$.203$880-0$.333$20-3$.000$100-0$.000$10-0$.000$10-0$.000$10-0$.154$113-11$.000$00-0$.152$380-0$.000$10-0$.152$380-0$.000$10-0$.152$380-0$.000$10-0$.135$2030-0$.135$2030-0$.130$151-1$.000$2148-316$.132$270-0$.000$10-0$.207$450-0$.500$10-0$.142$790178-392</td>	$\begin{array}{cccccccccccccccccccccccccccccccccccc$	CTO S 0 32 2 46 6 17 6 4 2 115 16 9 6 10 0 51 3 118 8 3 23 12 21 13 0 0 19 46 0 3 21 13 0 0 19 46 0 3 3 267 0 1 0 48 15 8 3 75 3 4 1 38 3 1 2 58 0 2 3 44	SPctSOGF0 $.063$ 240-0 $.109$ 330-0 $.059$ 150-0 $.250$ 30-0 $.130$ 790-0 $.222$ 726-61 $.300$ 80-0 $.059$ 370-0 $.203$ 880-0 $.333$ 20-3 $.000$ 100-0 $.000$ 10-0 $.000$ 10-0 $.000$ 10-0 $.154$ 113-11 $.000$ 00-0 $.152$ 380-0 $.000$ 10-0 $.152$ 380-0 $.000$ 10-0 $.152$ 380-0 $.000$ 10-0 $.135$ 2030-0 $.135$ 2030-0 $.130$ 151-1 $.000$ 2148-316 $.132$ 270-0 $.000$ 10-0 $.207$ 450-0 $.500$ 10-0 $.142$ 790178-392



Second place, West Division / Record: 11-5 (Home: 5-3; Away: 6-2; Overtime: 2-0)

						-, , ,	_,							
Date			Res			Record		ndanc	e :	Site				
Janı	Jary 14 Minnesota	1	W, 2	20-14		1-0	14,10			Denver				
Janu	Jary 20 Edmonton			3-12		2-0	8,19			Edmontoi	า			
Janu	Jary 21 Calgary			3-12 OT		3-0	9,34			Calgary				
Janı	Jary 28 Rochestei		W, 1			4-0	15.2	10		Denver				
Febr	uary 4 Edmonton		W, 1	1-7		5-0	14,0			Denver				
Febr	uary 18 Minnesota	1	W, 1			6-0	9,03			Minnesot	α			
Febr	uary 24 Calgary		L, 2	1-10		6-1	15,13			Denver				
Marc	ch 3 Buffalo			6-13		7-1	15,8			Buffalo				
Marc	ch 10 Washingto	on	W, 1			8-1	17,11			Denver				
Marc			L, 11			8-2	3,91			Everett				
	ch 23 Philadelph		L, 13			8-3	14,8			Denver				
	ch 25 Philadelph			6-15 OT		9-3	8,43			Philadelp				
Marc		•		6-12		10-3	5,61			Rocheste	er			
April				9-12		11-3	15,2			Denver				
April			L, 14			11-4	16,2			Denver				
April	28 Minnesoto	1	L, 16	o-13		11-5	11,29	77	l	Minnesot	α			
#	Player	Pos	GP	G	Α	Pts	РІМ	PPG	SHG	Pt/G	PIMPG	LB	SOG	FO
1	Jed Prossner	T	9	2	4	6	11	0	0	0.67	1.22	26	17	0/0
8	Scott Stewart	T	10	5	1	6	0	1	Ō	0.60	0.00	44	12	65/166
9	Gavin Prout	F	14	22	61	83	26	11	Ō	5.93	1.86	49	78	1/1
10	Alex Gajic	F	2	0	2	2	0	0	0	1.00	0.00	2	3	0/0
11	John Gallant	D	16	0	1	1	8	0	0	0.06	0.50	48	0	0/1
12	Jarett Park	D	12	2	3	5	18	0	0	0.42	1.50	42	8	0/0
13	Mat MacLeod	Т	16	10	13	23	10	0	0	1.44	0.63	66	49	15/53
14	Jordan McBride	F	11	10	10	20	0	0	0	1.82	0.00	21	27	0/0
15	Ilija Gajic	Т	16	5	11	16	25	1	0	1.00	1.56	124	25	116/231
16	Adam Jones	F	16	29	47	76	8	8	0	4.75	0.50	77	97	0/0
17	Sean Pollock	F	16	26	35	61	12	9	1	3.81	0.75	61	89	0/0
19	Cameron Holding	Т	16	4	4	8	12	1	0	0.50	0.75	51	13	0/0
20	Derek Hopcroft	F	11	15	11	26	4	2	1	2.36	0.36	25	54	0/0
23	Jon Sullivan	D	15	1	4	5	15	0	0	0.33	1.00	49	3	0/6
24	John Grant Jr.	F	14	50	66	116	24	19	2	8.29	1.71	57	192	0/0
37	Dan Coates	D	16	3	7	10	18	0	0	0.63	1.13	94	9	3/18
42	Rory Smith	D	16	0	2	2	35	0	0	0.00	2.19	46	2	0/8
44	Jamie Lincoln	F	16	27	19	46	4	4	0	2.87	0.25	30	74	0/0
55	Mac Allen	D	3	0	2	2	13	0	0	0.67	4.33	3	0	0/0
56	John Orsen	D	9	0	1	1	8	0	0	0.11	0.89	37	2	0/0
62	Creighton Reid	D	16	1	8	9	14	0	0	0.56	0.88	53	9	0/0
82	Joey Cupido	F	1	0	0	0	2	0	0	0.00	2.00	3	0	0/0
85	Jamie Shewchuk		2	2	1	3	0	0	0	1.50	0.00	4	8	0/0
88	lan Hawksbee	D	15	3	5	8	13	0	0	0.53	0.87	72	6	0/0
Tota	S			288	318	535	280	56	4	39.85	-	1084	777	200/484
#	Goaltender	GP		Mins	GA	GAA	W		L	SA	SVS	SV%		
30	Chris Levis	16		939:18	192	12.26	10		4	795	603	.758		
31	Tye Belanger	6		21:23	3	8.42	1		1	18	15	.833		
35	Dan Lewis	10		9:40	4	24.83	3 0		0	14	10	.714		

2013 SEASON-BY-SEASON RESULTS AND STATISTICS

Fourth place, West Division / Record 7-9 (Home: 3-5; Away: 4-4; Overtime: 1-1)

January 19 Calge January 25 Calge February 2 Minn February 9 Wasl February 16 Edmo February 24 Phila March 2 Roch March 8 Toror March 9 Buffo March 16 Buffo March 16 Buffo March 30 Phila April 6 Edmo	nington ary esota nington onton delphia iester nto alo	,	Result L, 13-1 W, 13- L, 12-1 W, 15- L, 6-13 L, 7-14 L, 12-1 L, 11-12 L, 10-1 W, 12- W, 16- L, 11-12 W, 10- W, 9-7 L, 12-1 W, 16-	7 12 OT 9 9 3 4 4 4 6 13 2 OT 9 7 7		Record 0-1 1-1 1-2 2-2 2-3 2-4 2-5 2-6 2-7 3-7 4-7 4-8 5-8 6-8 6-9 7-9		Atter 13,14 8,22 15,10 16,23 3,68 17,05 8,60 16,118 10,82 16,42 15,51 9,499 15,29 7,172 17,62 12,21	1 3 3 3 9 6 3 2 3 2 8 1 3 9 2 2 8 2 2 8 2 2 2 2	8	Site Denve Calgar Denve Washi Denve Philad Denve Toront Buffale Denve Calgar Denve Edmor Denve Edmor	y r ngton r elphia r o o r y r r nton r							
#Name2Casey Powell4Jaeden Gastald9Gavin Prout10Colton Clark11John Gallant12Jarett Park13Mat MacLeod14Jordan McBrid15Ilija Gajic16Adam Jones17Sean Pollock19Cameron Holding20Ryan Hotaling21Chet Koneczny23Jon Sullivan24John Grant Jr.25Eric Martin30Chris Levis31Tye Belanger33Matt Roik35Dan Lewis37Dan Coates42Rory Smith44Jamie Lincoln55Mac Allen56John Orsen62Creighton Reid66Richard Morga82Joey Cupido88Ian Hawksbee96Joel DalgarnoTotalsStats include team	F F D T F F T F F T T D G G G G D D T D D T D D T F T D D T F T F T T F F T F F T F F T F F T F F T F F T F F T F F T F F T F F T F F T F F T F F T F F T F F T F F T F F T F F T F F T T F F T T F F T T F F T T T F F T T T F F T T T F F T T T F F T T T T F F T T T D D T F F T T T D D T T F F T T D D T T F F T T D D T T T D D T T T D D T T T D D T T T T D D T T T D D T T T D D T T T D D T T D D T T T T T D D T T T T D D T T T T D D T T T D D T T T D D T T T D D T T D D T T T D D T T T D D T T T D D T T D D T T D D T T D D T T D D T T D D T T D D T T D D T T D D T T D D T T D D T T D D D T T D D D T T D D D T T D D D D D T T D	6 7 11 4 11 10 16 14 12 16 16 15 5 10 10 16 5 1 8 7 3 13 15 14 2 2 15 15 1 12 .00G, S				Pt/G 5.33 0.43 3.73 0.25 0.55 0.00 1.50 3.50 0.50 4.50 3.19 0.73 0.20 0.30 0.30 0.30 0.30 0.30 0.30 0.30 0.30 0.50 0.00 0.30 0.50 0.00 0.30 0.50 0.00 0.30 0.50 0.00 0.50 0.00 0.30 0.50 0.00 0.50 0.30 0.50 0.00 0.50 0.30 0.50 0.00 0.50 0.00 0.50 0.30 0.50 0.00 0.50 0.00 0.50 0.00 0.50 0.00 0.50 0.00 0.50 0.00 0.50 0.00 0.50 0.00 0.50 0.00 0.50 0.50 0.00 0.50 0.00 0.50 0.50 0.50 0.50 0.50 0.50 0.50 0.00 0.50	3 0 1 0 0 0 1 7 0 12 7 0 0 0 0 15 0 0 0 0 0 0 0 0 0 4 0 0 0 0 0 0 5 0	SHG 0 0 0 0 0 0 0 0 0 0 0 0 0 0 0 0 0 0 0		SOG 34 4 40 7 3 46 80 21 138 84 11 2 3 0 180 6 0 0 0 1 0 49 0 6 20 21 0 34 794	SOFF 14 0 27 1 0 12 27 5 48 29 3 0 1 3 96 2 0 0 0 4 0 14 0 2 1 4 0 12 27 5 48 29 3 0 1 20 1 27 5 48 29 3 0 1 20 1 27 5 48 29 3 0 1 20 1 20 5 48 29 3 0 1 20 1 20 5 48 29 3 0 1 20 1 20 5 48 20 0 1 20 1 4 20 1 4 20 1 4 20 1 4 20 1 4 20 1 4 20 1 4 20 20 1 4 20 20 20 20 20 20 20 20 20 20	Shoot9/ 0.188 0.250 0.119 0.125 0.333 0.000 0.172 0.224 0.000 0.177 0.133 0.143 0.500 0.000 0.000 0.000 0.000 0.000 0.000 0.000 0.000 0.000 0.000 0.000 0.000 0.000 0.000 0.000 0.000 0.000 0.000 0.000 0.238 0.000 0.238 0.000 0.238 0.000 0.146 0.146	$\begin{array}{c} 2\\ 0\\ 9\\ 4\\ 6\\ 6\\ 8\\ 4\\ 43\\ 19\\ 11\\ 6\\ 2\\ 54\\ 12\\ 2\\ 17\\ 0\\ 0\\ 12\\ 0\\ 15\\ 51\\ 0\\ 7\\ 2\\ 8\\ 32\\ 0\\ 0\\ 2\\ 407 \end{array}$	PIM/G 0.33 0.00 0.82 1.00 0.55 0.60 0.50 0.29 3.58 1.19 0.69 0.40 0.40 0.40 5.40 2.10 1.38 3.40 0.00 1.71 0.00 1.15 3.40 0.71 3.50 1.00 0.53 2.13 0.00 0.17 25.44	$\begin{array}{c} 18\\ 17\\ 33\\ 12\\ 14\\ 38\\ 23\\ 77\\ 87\\ 58\\ 86\\ 23\\ 45\\ 31\\ 42\\ 77\\ 85\\ 55\\ 50\\ 37\\ 16\\ 344\\ 29\\ 101\\ 522 \end{array}$	$\begin{array}{c} \textbf{TO} \\ 13 \\ 3 \\ 3 \\ 1 \\ 2 \\ 8 \\ 18 \\ 13 \\ 16 \\ 35 \\ 7 \\ 13 \\ 14 \\ 9 \\ 35 \\ 1 \\ 2 \\ 3 \\ 0 \\ 3 \\ 2 \\ 18 \\ 2 \\ 2 \\ 10 \\ 7 \\ 8 \\ 0 \\ 17 \\ 435 \end{array}$	FT 1 2 1 1 7 8 3 1 14 12 6 18 1 10 2 5 5 0 0 0 0 8 17 5 2 0 11 8 20 1 4 173	F0 0/0 0/0 0/0 0/1 0/0 2/17 0/0 104/275 0/2 1/1 0/0 50/123 0/1 0/3 0/0 0/0 0/0 0/0 0/0 0/0 0/0 0/0 0/0	0 100.0 - 40.7 0 - - - - 12.5 0 - 0 - - - - - - - - - - - - - - - -
#Goaltender30Chris Levis31Tye Belange35Dan Lewis	r	GP 16 6 10	9 2	Mins 939:18 21:23 9:40	GA 192 3 4	12 8.	\A .26 42 1.83	W 10 1 0		L 4 1 0	SA 795 18 14	SVS 603 15 10	3	SVº/o .758 .833 .714					



Third place, West Division / Record: 8-10 (Home: 4-5; Away: 4-5; Overtime: 2-1)

Date		Onnonont		Resu	il+	, 1	ecord		ndanc	0	Site				
Date Decen		Opponent Edmonton		L, 13-			ecora -1	15,5			Denver				
Janu		Vancouver		W, 13		1-		15,10			Denver				
	,	Calgary		L, 13-		1-		11,23			Calgary				
Janu		Edmonton		L, 17-		1-		7,95			Edmontor	า			
Janu	,	Vancouver			-13 OT		4	2,98			Vancouve				
	'	Buffalo		L, 16-		1-	5	14,8			Denver				
		Calgary		Ŵ, 14	-13 OT	2	-5	9,121	I	1	Calgary				
Febru		Minnesota		W, 14	-12	3	-5	15,12	27		Denver				
Febru		Vancouver		W, 10)-9	4	-5	3,614	4		Vancouve	er			
Febru	ary 14	Vancouver		L, 19-			-6	15,0			Denver				
March		Rochester		L, 11-			-7	15,21			Denver				
March		Calgary)-9 OT		-7	17,04			Denver				
March		Buffalo		L, 12-			-8	15,4			Buffalo				
March		Philadelph	Ia	L, 14			-9	16,3			Denver				
April		Edmonton		L, 12-			-10	8,27			Edmontor	1			
April 1 April 1		Edmonton Minnesota		W, 10 W, 18			-10 -10	17,10 7,96			Denver Minnesot	a			
April 2		Philadelph		W, 13			-10	7,78			Philadelp				
-	20	Filludeiph	iu ii	W, 10	-12	0	10	7,70	0		Filliuucip	mu			
#	Player		Pos	GP	G	Α	Pts	PIM	PPG	SHG	Pt/G	PIMPG	LB	SOG	FO
4		Cameron	D	4	0	0	0	0	0	0	0.00	0.00	13	1	0-0
7		ara, Mike	D	9	0	1	1	11	0	0	0.11	1.22	19	2	0-0
8	Carlson		D	4	0	1	1	2	0	0	0.25	0.50	11	0	0-0
10	Clark, C		F	14	2	6	8	8	0	0	0.57	0.57	59	13	0-0
11 14	Gallant	, John e, Jordan	D F	14 3	0 1	5 6	5 7	14 0	0 0	0 0	0.36 2.33	1.00 0.00	41 10	0 11	0-0 0-0
14	MacLeo		T	3 13	6	6	/ 12	10	0	0	2.33 0.92	0.00	34	23	0-0
16	Jones,		F	13	39	26	65	6	8	2	5.00	0.46	65	124	0-0
17	Pollock		F	17	23	28	51	15	4	1	3.00	0.88	46	82	0-0
19		Cameron	Ť	18	7	16	23	4	ò	Ō	1.28	0.22	108	22	0-0
21		ny, Chet	D	11	0	5	5	12	Ō	Ō	0.45	1.09	47	2	0-0
22	Powell,		F	5	8	17	25	6	3	1	5.00	1.20	14	42	0-0
23		ci, Athan	F	10	14	19	33	6	1	0	3.30	0.60	21	60	0-0
24	Grant, C	John	F	17	40	51	91	20	15	2	5.35	1.18	64	188	0-0
26		velt, Drew	F	16	30	33	63	12	6	0	3.94	0.75	34	112	0-0
31	Belang		G	8	0	0	0	0	0	0	0.00	0.00	7	0	0-0
37	Coates		D	18	2	14	16	14	0	0	0.89	0.78	71	9	2-4
39	Ball, Da		D	17	4	4	8	49	0	0	0.47	2.88	29	9	0-0
41	Snider,		D	18	3	6	9	10	0	0	0.50	0.56	161	16	279-494
44 45	Lincoln		T G	2 18	1 0	2 10	3 10	0 2	0 0	0 0	1.50 0.56	0.00 0.11	2 18	6 0	0-0 0-0
40 56	Ward, D Orsen, J		D	6	0	1	1	4	0	0	0.30	0.67	12	0	0-0
62		reighton	D	15	1	8	9	8	ŏ	õ	0.60	0.53	37	7	0-0
73	Hill, Dec		F	2	1	2	3	2	õ	õ	1.50	1.00	2	6	0-0
82	Cupido,		F	17	6	7	13	2	Ō	1	0.76	0.12		18	0-0
85		uk, Jamie	F	3	1	2	3	23	1	0	1.00	7.67	8	17	0-0
88		Jackson	Т	6	1	2	3	2	1	0	0.50	0.33	8	14	0-0
96		no, Joel	F	16	11	31	42	8	3	1	2.63	0.50	35	53	0-0
Totals	3			18	201	309	510	272	42	8	28.33	15.11	1050	837	281-501
#	Goalter	nder	GP		Mins	GA	GAA	w		L	SA	SVS	SV%		
" 45	Ward, D		18		901:13	174	11.58	7		7	766	592	.773		
31	Belang		18		176:30	51	16.43			3	141	90	.638		
	0	-													

2015 SEASON-BY-SEASON RESULTS AND STATISTICS

Second place, West Division / Record: 9-9 (Home: 6-3; Away: 3-6; Overtime: 2-0)

0000			00010	. / / (ionic.	0 0, 4	vuy. O	0,0,00	unio. 2	. 0,									
Date	Opponent		Resu	ult		Reco	ord	Atter	ndance)	Site								
Janu	ary 3 Minnesota		W, 2	0-13		1-0		8,974	4		Minne	sota							
Janu	ary 10 Calgary		W, 17	′-16 OT	•	2-0		15,10	7		Denve	r							
Janu	ary 24 Vancouver	r	W, 2	0-9		3-0		14,34	15		Denve	r							
Janu	ary 31 Vancouver	r	L, 16			3-1		3,516			Vanco								
	ary 13 Edmonton		L, 11-			3-2		16,08			Denve								
	ary 15 Edmonton		L, 13			3-3		6,90			Edmor								
	ary 22 New Engla	ind	W, 14			4-3		3,711				ngland							
	ary 28 Buffalo		L, 14			4-4		14,66			Buffal								
Marc			L, 17			4-5		14,116			Denve								
Marc			W, 12			5-5		13,04			Denve								
Marc			W, 14			6-5		3,678			Vanco								
Marc		ſ	W, 12			7-5		13,50			Denve								
April				-8 OT		8-5		15,02			Denve	-							
April April			L, 14 L, 14			8-6 8-7		9,871 7,988			Calgar Roche								
April			W, 11			9-7		15,62			Denve								
April			L, 13			9-8		7,64			Edmor								
May 2			L, 13			9-9		16,23			Denve								
-																			
#	PLAYERS	POS	GP	G	Α	PTS	PIM	PPG	PPA	SHG	SHA	GWG	LB	TO	CTO	S	SPCT	SOG	FO
11	Gallant, John	D	6	0	1	1	4	0	0	0	0	0	18	2	7	1	.000	0	0-0
12	Flint, Cam	F	4	2	1	3	2	0	0	0	0	0	8	5	1	18	.111	10	0-0
16	Jones, Adam	F	16	51	42	93	16	14	10	1	0	0	73	36	12	247	.206	184	0-0
17 18	Pollock, Sean Hope, Robert	F D	9 17	9 0	18 5	27 5	21 15	1 0	1 0	0 0	1 0	0 0	33 72	19 11	2 28	69 3	.130 .000	47 2	0-0 0-0
19	Holding, Cameron	D	18	3	19	22	0	0	0	0	4	0	110	19	20 27	26	.000	2 18	0-0
23	lannucci, Athan	F	4	4	8	12	5	Ö	1	0	1	0 0	8	11	1	26	.154	18	0-0
24	Grant, John	F	18	34	57	91	10	8	23	2	0	3	42	56	2	246	.138	170	0-0
25	Woods, Mike	D	8	0	0	0	13	Õ	0	ō	õ	Õ	13	0	5	1	.000	0	0-0
26	Westervelt, Drew	F	18	26	42	68	15	8	17	1	1	1	32	38	1	154	.169	108	0-0
27	Buque, Alex	G	9	0	0	0	0	Ō	0	Ō	0	0	6	0	Ō	0	.000	0	0-0
35	Noble, Jeremy	F	9	13	26	39	4	5	12	0	1	1	30	24	3	86	.151	65	1-3
37	Coates, Dan	D	18	1	11	12	10	0	0	0	0	0	63	12	27	15	.067	11	33-83
39	Ball, Dan	D	16	2	1	3	25	0	0	1	0	0	21	8	14	9	.222	5	2-8
41	Snider, Bob	D	14	4	2	6	12	0	0	0	1	1	119	15	9	13	.308	9	194-395
45	Ward, Dillon	G	15	0	12	12	2	0	0	0	0	0	18	0	0	1	.000	1	0-0
51	McLaughlin, Eli	F	17	15	23	38	0	4	3	0	0	2	32	24	4	89	.169	66	0-0
53	Boychuk, Zak	G	0	0	0	0	0	0	0	0	0	0	0	0	0	0	.000	0	0-0
61	Burke, Mike	F	9	6	9	15	6	0	0	0	1	0	15	8	1	38	.158	32	0-0
62	Reid, Creighton	D	18 10	8	7	15	15	0	0	0	1	0	83	18 5	20	21	.381	15	0-0 0-0
77 79	Codron, Tyler	D D	18 2	1 0	3 1	4 1	13	0 0	0 0	0 0	0 0	0 0	42 10	5 0	11 3	3 2	.333 .000	3 2	0-0 3-9
82	Porter, Colton Cupido, Joey	T	2 18	16	15	31	2 16	0	0	4	0	1	117	20	3 40	2 43	.000	2 37	3-9 2-4
87	Turner, Alex	F	13	13	10	23	8	3	3	0	0	0	16	20 34	40	68	.191	48	0-0
88	Hawksbee, lan	D	13	0	7	7	14	Ö	ŏ	ŏ	1	Ö	35	1	10	3	.000	1	0-0
90	Decker, Jackson	F	5	4	7	í1	8	Ö	1	ŏ	0	Ö	7	18	3	20	.200	18	0-0
Totals		•	18	212	, 327	539	264	43	71	9	12	9	, 1023	389		1202		870	235-502
									-										
#	Goaltender Ward, Dillon	GP	Mins		W		GA 172	GAA			SV% .760								
45 27	Buque, Alex	15 9	827: 256		7 2		173 40	12.55 9.36		47 58	.700 .808								
21	DUQUE, AIEX	7	200	.01	2	5	40	9.30	IC	0	.000								



Second place, West Division / Record: 12-6 (Home: 8-1; Away: 4-5; Overtime: 2-0)

		,					,	,.	-,											
Date		Opponent		Resu			Reco	ord		dance)	Site								
Janu		Georgia		W,16			1-0		15,09			Denve								
Janua		Rochester		W,16			2-0		7,982			Roche								
Janua		Buffalo		, .	-14 OT		3-0		14,12			Denve								
	ary 23	Vancouve		W,14			4-0		3,626			Vanco								
Janua	ary 29	Saskatche	ewan	L,12-	10		4-1		8,624	4		Saska	tchewo	in						
Febru	ary 6	Vancouve		L,15-			4-2		4,060			Vanco								
Febru	ary 11	Saskatche	ewan	W, 9-			5-2		10,84			Denve	r							
Febru	ary 13	Calgary		W, 13	8-8		6-2		9,888	В		Calgar	y							
Febru	ary 27	Vancouve	r	W, 11-	-10		7-2		14,00)9		Denve	r							
March	า 5	New Englo	ind	W, 14	-13		8-2		3,554			Denve								
March	n 19	Calgary		L, 13-	-9		8-3		10,139			Calgar								
March		Calgary			-12 OT		9-3		14,12			Denve								
April 2		New Englo	ind	W, 12			10-3		3,554			New E								
April 1		Georgia		L, 17-			10-4		3,577			Georgi								
April 1		Saskatche		L, 11-			10-5		11,544			Denve								
April 1		Saskatche	ewan	L, 11-			10-6		15,02				tchewo	in						
April 2		Toronto		W,10			11-6		14,122			Denve	-							
April 2	29	Vancouve	r	W, 11-	-10		12-6		15,62	2		Denve	r							
#	PLAYE	20	POS	GP	G	Α	PTS	РІМ	PPG	PPA	SHG	SHA	GWG	LB	то	СТО	S	SPCT	SOG	FO
4		in, Josh	D	11	2	3	5	6	0	0	0	0	0	42	3	7	8	.250	6	0-0
8		ng, Greg	D	13	2	8	10	8	Ö	õ	ŏ	1	ŏ	68	6	, 27	5	.400	3	7-20
10		y, Mike	F	8	6	8	14	Õ	2	3	Õ	0 0	õ	17	15	4	34	.176	27	0-0
15	Gajic, I		D	18	8	6	14	8	Ō	õ	õ	1	ŏ	81	13	18	34	.235	22	21-53
16		, Adam	F	14	42	26	68	11	11	2	1	0 0	1	63	34	9	239	.176	178	0-0
17		e, Chris	F	18	10	9	19	8	0	ō	1	1	1	26	26	3	47	.213	34	0-0
18		Robert	D	18	1	9	10	8	Õ	Õ	0	0	1	128	13	24	3	.333	3	0-0
19	1	, Cameron	D	18	4	7	11	8	õ	Õ	1	Õ	O	124	24	19	21	.190	14	0-0
23		Jordan	D	17	8	2	10	4	Ō	Ō	Ō	Ō	Ō	66	9	17	22	.364	15	0-0
24	Grant,		F	15	30	45	75	14	8	15	2	Ō	2	47	35	3	194	.155	129	0-0
25	Woods		D	9	0	0	0	2	Ō	0	Ō	Ō	Ō	11	1	10	2	.000	2	0-0
27	Buque		G	11	0	1	1	0	0	0	0	0	0	3	1	0	0	.000	0	0-0
35		Jeremy	F	16	17	37	54	14	4	10	1	1	0	50	31	2	147	.116	95	1-3
37	Coates	,	D	16	3	6	9	25	0	0	1	2	0	66	14	24	17	.176	10	175-395
45	Ward,	·	G	15	0	1	1	0	0	0	0	0	0	8	0	0	0	.000	0	0-0
51		ighlin, Eli	F	18	21	19	40	0	9	3	0	1	2	45	34	3	108	.194	80	0-0
53		ŭk, Zak	G	1	0	0	0	0	0	0	0	0	0	0	0	0	0	.000	0	0-0
61	, Burke,		F	11	8	11	19	2	1	2	0	0	1	16	13	1	54	.148	39	0-0
62		Creighton	D	18	3	8	11	4	0	0	1	1	0	88	20	26	14	.214	12	0-0
82	Cupido	o, Joey	D	17	2	7	9	14	0	0	1	2	0	103	14	26	29	.069	25	0-1
84	Tao, Co	orbyn	F	1	0	0	0	0	0	0	0	0	0	1	0	0	1	.000	0	0-3
90	Decke	r, Jackson	F	9	3	1	4	2	0	0	0	0	0	24	4	9	12	.250	7	0-1
94		ing, Bryce	D	5	1	1	2	4	0	0	0	0	0	17	1	8	2	.500	1	0-0
98	Crawfo	rd, Callum	F	18	32	83	115	15	4	27	2	1	4	89	73	3	254	.126	180	0-0
Totals				18	203	298	501	167	39	62	11	11	12	1183	384	243	1247	.163	882	204-476
	• •									-		e) / C /								
#	Goalte		GP	Mins		W		GA	GAA		VS	SV%								
45 27	Ward,		16	743:		7		128	10.33		11 20	.800								
27	Buque		18	338:		5		73	12.95		29	.758								
53	Roych	uk, Zak	2	3:40		0	0	0	.00	4		0.00								

2017 SEASON-BY-SEASON RESULTS AND STATISTICS

Fifth place, West Division / Record: 9-9 (Home: 6-4; Away: 4-5; Overtime: 1-1)

THUI	pluce, v			01u. 9-	9 (110)	ne. 0-4	, Awu	/. 4-0, 0	JVELUIT	IC. I-IJ										
Date	te Opponent cember 30 Buffalo			Resu	ılt		Rec	ord	Atten	dance)	Site								
Decen	nber 30	Buffalo		W, 12	2-8		1-0		14,26	8		Buffal	D							
Janu	ary 07	Vancouve	r	L, 15	-9		1-1		14,63	81		Denve	r							
Janu	ary 14	New Englo	ind	W, 10)-11 OT		2-1		11,240	6		Denve	r							
Janu	ary 20	Calgary		L, 14	-12		2-2		12,73	5		Denve	r							
Janu	arý 28	Calgary		L, 8-	12		2-3		11,28			Calgar								
Febru	ary 04	Georgia		W, 10)-14		3-3		15,25	64		Denve	r							
Febru	Jary 12	Vancouve	r	W, 10)-9		4-3		3,015	;		Vanco	uver							
Febru	uary 18	Saskatche	ewan	L, 7-	8		4-4		15,03	37		Saska	tchewo	ın						
Febru	ary 26	New Englo	ind	w, 14	-9		5-4		5,06	9		New E	ngland							
Marc	h 03	Calgary		W, 9	-18		6-4		15,89	8		Denve	r							
Marc	h 11	Saskatche	ewan	•	12 OT		6-5		15,03			Saska	tchewo	ın						
Marc	h 12	Vancouve	r	L, 10			6-6		12,00			Denve	r							
Marc		Toronto		W, 14			7-6		8,590			Toront								
Marc		Saskatche	ewan	W, 11			8-6		15,14			Denve								
April		Georgia		L, 13			8-7		3,90			Georgi								
April		Rochester		W, 7			9-7		16,00			Denve								
April		Vancouve		L, 7-			9-8		3,758			Vanco								
April	28	Saskatche	ewan	L, 10	-9		9-9		17,20	9		Denve	r							
#	PLAYE	RS	POS	GP	G	Α	PTS	РІМ	PPG	PPA	SHG	SHA	GWG	LB	TO	СТО	S	SPCT	SOG	FO
4	Sullivo	an, Josh	D	11	0	3	3	4	0	0	0	0	0	33	6	3	4	0	4	0-0
8	Downi	ng, Greg	D	18	3	7	10	18	0	0	0	1	0	81	13	28	11	0.273	7	0-0
10		y, Mike	F	2	1	5	6	0	0	1	0	0	0	3	4	2	11	0.091	8	0-0
11	Stuart	, Taylor	D	14	1	3	4	4	0	0	0	0	0	55	8	16	6	0.167	4	8-17
15	Gajic,	Ilija	D	16	6	7	13	14	0	0	0	1	0	75	10	17	30	0.2	26	27-69
17		e, Chris	F	18	19	23	42	2	3	1	2	1	0	54	38	9	91	0.209		0-0
18	1 1	Robert	D	18	0	10	10	14	0	1	0	3	0	122	18	28	3	0	1	0-0
19		g, Cameron	D	18	2	7	9	4	0	1	0	0	0	160	18	25	18	0.111	14	0-0
20		, Jacob	F	18	18	18	36	2	0	3	0	0	2	57	27	2	118	0.153	86	0-0
23		Jordan	D	17	3	5	8	4	0	0	0	0	0	58	6	23	17	0.176	12	1-1
24	Grant,		F T	2	2 3	3	5	2 0	2	0	0	0	0	3	6	0	24	0.083		0-0
25 27	Self, B		G	4 5	3 0	4 0	7 0	0	0 0	0 0	0 0	0 0	0 0	20 3	7 0	0 0	15 0	0.2 0	12 0	0-0 0-0
28	Buque	, Stephen	F	10	14	18	0 32	24	2	3	0	1	1	22	15	4	100	0.14	57	0-0 0-0
35		, Jeremy	F	11	14	27	45	24 9	7	8	1	0	0	22	22	3	128	0.14	91	1-1
37		s, Dan	D	17	3	2	5	18	0	0	1	0	0	48	10	29	10	0.3	8	201-372
45	Ward,		G	17	Ő	7	7	0	õ	õ	0	1	õ	14	1	٥́	0	0.0	0	0-0
51		ughlin, Eli	F	18	29	, 43	, 72	õ	9	13	õ	1	1	59	37	5	156	0.186	104	0-0
80		s, Brent	D	8	7	7	14	õ	ó	1	1	Ö	1	18	14	1	43	0.163	33	0-0
82		o, Joey	D	17	9	8	17	12	Õ	0	3	2	0	98	8	20	40	0.225		0-0
88	Greer,		F	13	22	27	49	4	9	11	Ō	0	Õ	48	31	6	150	0.147	100	0-0
94		ing, Bryce	D	15	0	1	1	33	Ó	0	Õ	Õ	Õ	24	8	8	1	0	0	0-0
98		ord, Callum	F	18	36	62	98	8	9	19	1	1	4	74	45	6	260	0.138	191	0-0
Totals		,		18	196	297	493	176	41	62	9	12	9	1151	352	235	1236	0.135	864	238-460
#	Goalte	ndor	GP	Mins		w		GA	GAA	0	VS	SV%								
# 45	Ward,		18	909		w 0	L 3	GA 30	10.34		2	.754								
27	Buque		18	174.0		9	6	165	10.89		32	.793								
	20400	,		.,		,	2		.0.07	0										



Second place, West Division / Record: 11-7 (Home: 5-4; Away: 6-3)

Date December 23 December 29 January 13 January 26 February 2 February 10 February 18 March 2 March 3 March 10 March 17 March 24 March 30 March 31 April 7 April 14 April 28	Opponent Vancouve Georgia Calgary Saskatche Vancouve Saskatche Calgary New Engle Georgia Buffalo Calgary Vancouve Vancouve Toronto Rochester Saskatche New Engle Toronto	ewan r ewan and r r ewan and	W, 15 W, 14 W, 11 L, 17- W, 14 L, 13 L, 13 W, 19 W, 11 W, 8 W, 8 W, 13 L, 13 L, 13 L, 13 L, 13 L, 13 L, 13 L, 10 L, 10 U, 19 W, 19	Result Record N, 15-8 1-0 N, 15-8 1-0 N, 14-11 2-0 N, 11-7 3-0 , 17-12 3-1 N, 14-13 4-1 , 13-10 4-2 , 13-9 4-3 N, 19-11 5-3 N, 11-10 6-3 N, 8-7 7-3 N, 8-7 8-3 N, 13-10 9-3 , 13-12 9-4 N, 11-7 10-4 , 16-14 10-5 , 11-8 10-6 , 10-6 10-7 N, 19-15 11-7		₽ 5	Attendance 3,201 13,125 9,555 11,085 12,016 12,740 11,167 5,720 3,093 16,062 15,034 3,013 15,541 10,288 6,228 14,971 15,303 15,787			Site Vancouver Denver Calgary Denver Denver Denver Calgary New England Georgia Denver Denver Vancouver Denver Vancouver Denver Saskatchewan Denver Denver Denver									
4 Sulliva 7 Beness 8 Down 11 Stuar 16 Lee, R 17 Wardl 18 Hope, 20 Ruest 23 Gilles, 25 Self, E 27 Carne 28 Keogh 35 Noble 45 Ward, 51 McLau 82 Cupid	rds, Tim an, Josh sch, Ryan ing, Greg t, Taylor Ryan e, Chris Robert t, Jacob , Jordan	POS D F D F D F D F G F D F F G F D F	GP 18 18 18 18 6 16 18 18 17 14 15 18 17 18 15 18 15 18	G 3 1 5 13 1 22 3 8 0 25 0 29 16 18 214	A 3 5 5 11 6 20 12 45 5 11 2 45 5 11 2 24 57 12 20 11 23 327	PTS 6 1 93 6 12 11 33 13 67 8 19 2 54 82 12 49 27 41 541	PIM 12 4 6 16 18 2 8 22 2 6 4 6 10 2 12 6 6 172	PPG 0 15 0 1 0 4 1 0 4 1 0 7 7 0 11 0 3 49	PPA 0 222 1 0 0 0 0 0 10 0 1 0 8 18 0 4 1 9 74	SHG 0 2 0 0 0 0 0 0 2 0 0 0 2 0 1 5 1 13	SHA 0 0 2 0 1 2 1 0 1 1 1 5 1 1 1 1 7	GWG 0 1 0 1 0 2 0 0 0 1 1 1 0 2 1 1 1 1	LB 94 33 96 55 85 13 39 151 65 87 83 36 58 61 15 46 111 47 1233	T0 19 9 45 11 9 33 17 27 10 14 2 8 49 0 37 16 15 361	CTO 20 10 7 25 17 2 1 31 5 13 17 8 3 6 0 5 15 4 202	s 11 7 231 11 9 51 73 5 129 20 31 1 190 187 4 177 41 142 1336	SPCT 0.27 0.14 0.16 0.09 0.11 0.18 0.2 0.17 0.15 0.26 0 0.16 0.13 0 0.16 0.39 0.13 .160	SOG 10 4 150 8 5 30 53 3 97 9 25 1 132 126 1 107 36 88 898	F0 224-436 0-0 0-0 6-29 0-0 0-0 0-0 0-0 0-0 0-0 0-0 0-0 0-0 1-2 0-0 0-1 0-0 0-1 0-0 240-484
	ender Dillon Steve	GP 18 14 18	Mins 981:4 98:10 	41	W 10 1 11	L 6 1 7	GA 181 14 199	GAA 11.1 8.55 11.1		3VS 545 79 724	SVº/o 0.78 0.85 .78								

2019 SEASON-BY-SEASON RESULTS AND STATISTICS

Fourth Place, West Division / Record: 6-12 (Home: 3-6; Away: 3-6)

February 2BuffaloFebruary 9PhiladelphFebruary 16GeorgiaFebruary 22SaskatcheMarch 3New EnglaMarch 9San DiegoMarch 16CalgaryMarch 22VancouverMarch 23VancouverApril 6SaskatcheApril 12RochesterApril 19San Diego	Sin Diego L, 17-12 Calgary L, 11-8 Toronto L, 11-10 Calgary W, 12-7 Vancouver L, 11-10 OT Buffalo L, 15-12 Philadelphia W, 12-7 Georgia W, 12-10 Georgia W, 10-8 Saskatchewan L, 9-7 New England L, 17-11 San Diego L, 13-10 Calgary W, 11-9 Vancouver W, 11-7 Vancouver W, 14-4 Saskatchewan L, 9-7 Rochester L, 0-9 OT			Record 0-1 0-2 0-3 1-3 1-4 1-5 2-5 3-5 3-5 3-6 3-7 3-8 4-8 5-8 6-8 6-8 6-9 6-10 6-11 6-12		Attendance 13,407 11,378 11,678 11,101 6,630 10,766 10,505 12,598 12,462 4,954 15,951 13,946 5,800 12,826 12,826 12,841 13,202 5,121 13,860			Site Denver Denver Denver Denver Vancouver Buffalo Philadelphia Denver Saskatchewan New England Denver Calgary Vancouver Denver Denver Denver Saskatchewan SHA GWG LB TO CTO S SPCT									
 # PLAYERS 3 Edwards, Tim 4 Sullivan, Josh 7 St. John, John 11 Stuart, Taylor 16 Lee, Ryan 17 Wardle, Chris 18 Hope, Robert 20 Ruest, Jacob 23 Gilles, Jordan 25 Self, Brad 26 Vitarelli, Cory 27 Carnegie, Scott 35 Noble, Jeremy 37 Coates, Dan 39 Fryer, Steve 45 Ward, Dillon 51 McLaughlin, Eli 54 Lee, Steven 67 Killen, Kyle 71 Wittig, Jeff 82 Cupido, Joey 86 Lintz, John 94 Garritano, Julian Totals: # Goaltender 45 Ward, Dillon 27 Fryer, Steve 	POS D F D F D F D F D F D F D F D F T D F 18 18	18 12 0 18 18 18 18 18 18 18 18 18 18 18 18 5 17 16 1 15 18 18 18 18 18 18 18 18 10 15 18	I	5	11	PIM 2 0 6 4 2 16 6 2 0 0 25 13 10 0 2 5 13 10 0 8 0 2 4 4 10 0 116 GA 174 13	PPG 0 0 1 0 2 0 1 0 1 0 1 0 1 0 1 0 0 0 0 0 0 0 0 0 0 0 1 0 0 1 0 0 1 0 0 1 0 0 0 1 0 0 0 1 0 0 0 0 0 0 0 0 0 0 0 0 0	5	SHG 0000300000000000000000000000000000000	SHA 0 0 0 1 0 1 0 0 0 0 0 0 0 0 0 0 0 0 0	GWG 0 0 1 0 0 0 0 0 0 0 0 0 0 0 0 0 0 0 0	LB 76 28 0 99 72 46 138 97 78 23 19 50 36 68 4 16 58 1 35 16 98 43 19 1120	TO 8 1 0 15 47 27 12 34 11 9 4 11 21 0 0 60 0 22 10 13 5 3 225	CTO 21 8 0 20 3 9 13 2 12 2 3 15 5 18 0 9 1 2 1 33 13 8 198	s 8 2 0 23 161 91 5 155 23 58 3 95 15 0 2 08 1 175 51 208 1 175 51 208 1 175 51 20 208 1 175 175 208 1 208 1 207 208 1 207 208 1 208 1 207 208 1 207 208 1 207 208 1 207 208 1 207 208 1 207 208 1 207 208 1 207 208 1 207 208 1 207 208 1 207 208 1 207 1 207 1 207 1 207 1 207 1 207 1 207 1 207 1 207 1 207 1 207 1 207 1 207 1 207 1 207 1 207 1 207 1 207 1 207 208 1 207 207 207 207 207 207 207 207	SPCT 0 0.5 0 0.217 0.168 0.154 0.2 0.09 0.13 0.174 0.138 0 0.053 0.067 0 0 0.168 0 0.168 0 0.167 0.157 0.150 0 0.157 0.168 0 0.154 0 0.09 0.13 0.174 0.154 0 0.09 0.13 0.174 0.154 0 0.053 0 0.168 0 0.053 0 0.168 0.154 0.053 0.167 0.168 0.053 0.168 0.154 0.053 0.168 0.154 0.053 0.168 0.155 0 0.155 0 0.155 0 0.155 0 0.155 0 0.155 0 0.155 0 0.155 0 0.155 0 0.155 0 0.155 0 0.155 0 0.155 0 0.155 0 0.156 0 0.157 0.155 0 0.155 0 0.155 0 0.155 0 0.155 0 0.155 0 0.155 0 0.155 0 0.155 0 0.155 0 0.155 0 0.155 0 0.155 0 0.155 0 0.155 0 0.155 0 0.155 0 0.141 0 0.155 0 0.141 0 0.141 0 0 0 0 0 0 0 0 0 0 0 0 0	11 0 134 1 110 38 18 0	F0 189-353 0-0 0-0 0-0 0-0 0-0 0-0 0-0 0-



Second place, West Division / Record: 7-6 (Home: 4-2; Away: 3-4)

Nov. 29SasDec. 21CaloDec. 28GeoJanuary 4VanJanuary 11HaliJanuary 17VanJanuary 18SasJanuary 25BuffFebruary 1SanFebruary 8SasFebruary 15SanFebruary 29Phil	rgia couver ax couver catchewan	Result L, 9-8 W, 8-7 W, 13- L, 12-9 L, 12-1 L, 13-1 L, 17-1 L, 17-1 L, 9-7 W, 10- W, 10- W, 10-	7 OT 11 9 2 2 0 7 0	Rec 0-1 1-1 2-1 3-2 3-3 4-3 4-3 4-5 4-6 5-6 6-6 7-6	ord	Atter 12,13 12,07 5,724 11,157 7,623 6,45 12,54 10,99 4,82 11,98 10,82 12,29 12,12	2 4 3 0 42 94 1 2 20 97		Denve Las Ve	y a r uver tchewa r gas tchewa r r							
 PLAYERS Malcom, Wi Edwards, Ti Sullivan, Jo Tyler, Digby Stuart, Tayl Craig, Brett Jeffrey, Wa Cee, Ryan Lee, Ryan Wardle, Chr Hope, Robe Ruest, Jacc Gilles, Jord Carnegie, S Coates, Dar Turner, Erik McLaughlin Kinnear, Dy Killen, Kyle Wittig, Jeff Cupido, Joe Molloy, Dyla Lintz, John McNabb, Jacc Totals: 	m D sh D F or D rren D f is F rt D soft D cott D cott D cott D cott D f n D F an F y D n F D	12 13 8 13 13 13 13 13 13 13 13 13 13 11 12 0 11 10 9 6 13 4 13 2 113	G A 4 7 2 4 1 3 18 28 1 4 2 2 1 3 25 35 18 23 0 3 19 13 5 2 0 0 15 36 9 6 14 3 2 3 143 222	PTS 11 6 4 46 5 4 4 60 51 32 7 25 0 51 17 20 8 16 4 4 5 5 17 20 8 16 4 5 5 17 20 8 16 4 5 5 17 20 5 10 5 10 5 10 10 10 10 10 10 10 10 10 10	PIM 0 4 15 6 10 11 4 4 22 4 6 15 12 0 2 8 10 0 6 0 8 0 151	PPG 1 0 5 0 0 6 5 0 0 0 5 0 0 0 0 2 1 0 0 1 29	PPA 1 0 9 0 0 11 9 0 0 0 11 9 0 0 0 11 1 6 0 0 0 0 5 1	SHG 0 0 1 0 0 1 0 0 1 0 0 0 0 0 0 0 0 0 0	SHA 1 0 0 0 1 0 0 0 0 0 0 0 0 0 0 0 0 0 0	GWG 0 0 0 0 0 0 0 0 0 0 0 0 0 0 0 0 1 0 0 0 1 0	LB 22 44 31 33 66 49 37 63 42 114 54 68 40 34 0 42 15 18 9 64 10 47 7 909	TO 20 9 3 26 5 4 39 33 10 17 4 3 6 0 50 21 18 10 12 1 5 4 303	CTO 0 8 4 2 8 4 5 2 6 10 2 9 2 5 0 1 0 2 9 1 6 1 87	s 43 4 3 98 7 7 3 168 106 4 93 14 2 8 0 141 43 89 30 26 27 2 16 934	SPCT 0.093 0.500 0.333 0.184 0.143 0.286 0.333 0.149 0.170 0.000 0.204 0.357 0.000 0.224 0.357 0.000 0.250 0.000 0.106 0.209 0.067 0.167 0.269 0.037 0.000 0.125 0.173	3 6 5 2 110 77 3 70 12 0 5 0 106 29 65 24 25 14 2 7	F0 0-0 118-247 0-0 0-0 0-0 0-0 0-0 0-0 0-0 0-0 0-0 0-
#Goaltender30Carlson, Ty45Ward, DillorTotals		Mins 59:16 729:51 (1 0	GA 5 117 122	GAA 5.06 9.62 14.68	SVS 42 520 562	SV% 0.894 0.816 0.78										

2022 SEASON-BY-SEASON RESULTS AND STATISTICS

Third Place, West Division / Record: 10-8 (Home: 7-2; Away: 3-6) - NLL Champions

Date December 4 December 11 December 17 January 7 January 29 February 29 February 20 February 11 March 18 March 19 March 26 April 2 April 4 April 16 April 30		wan wan ty	Result W, 16-11 L, 13-4 W, 8-7 W, 18-15 W, 9-4 W, 14-10 L, 9-7 W, 12-10 L, 10-9 0T L, 20-14 W, 17-16 0T L, 9-7 L, 10-6 W, 15-14 W, 10-7 W, 11-10 L, 9-8 L, 14-11			Record 1-0 1-1 2-1 3-1 4-1 5-1 5-2 6-2 6-3 6-4 7-4 7-5 7-6 8-6 9-6 10-6 10-7 10-8						0 0 0							
3Edwa4Sulliv5Wood7Digby13Craig,14Jeffre16Lee, F17Ward18Hope,23Gilles,27Carne28Willia33Joaqu41Turne43Gibso44McInt51McLat55Kinne61Finlay71Chast82Cupid86Lintz,96RobinTotals:	, Noah rds, Tim an, Josh wall, Alex , Tyler , Brett ey, Warren Ryan le, Chris , Robert , Jordan egie, Scott ms, Zed , Ron uim, Anthony er, Eric n, Tyson cyre, Brett ughlin, Eli ear, Dylan , Nick ter, Jalen lo, Joey John ir, Sam Ison, Connor	D F F D D D F F	GP 0 8 18 8 10 0 17 18 18 16 10 16 10 8 17 2 18 11 2 16 14 17 4 18 18 10 0 17 18 18 18 10 0 17 18 18 18 10 0 17 18 18 18 18 10 0 17 18 18 18 10 0 17 18 18 18 10 10 16 10 18 18 18 18 10 16 10 16 10 16 10 17 18 18 18 18 10 16 10 18 18 18 18 18 18 18 18 18 18	$\begin{array}{c} \textbf{G} \\ \textbf{0} \\ \textbf{0} \\ \textbf{1} \\ \textbf{2} \\ \textbf{6} \\ \textbf{0} \\ \textbf{2} \\ \textbf{3} \\ \textbf{4} \\ \textbf{10} \\ \textbf{5} \\ \textbf{0} \\ \textbf{20} \\ \textbf{0} \\ \textbf{1} \\ \textbf{2} \\ \textbf{4} \\ \textbf{0} \\ \textbf{38} \\ \textbf{7} \\ \textbf{0} \\ \textbf{2} \\ \textbf{6} \\ \textbf{158} \end{array}$	A 0 0 3 0 17 0 3 85 29 6 4 1 25 3 1 6 10 0 45 9 0 3 4 5 3 29 4 5 29 6 4 1 25 3 1 6 10 0 3 4 5 29 6 4 1 25 29 6 4 1 25 29 6 4 1 25 29 6 4 1 25 29 6 4 1 25 29 6 4 1 25 29 6 4 1 25 29 6 4 1 25 29 6 4 1 25 29 6 4 1 25 29 6 4 1 25 29 6 4 25 29 6 4 25 29 6 4 25 29 6 4 25 29 6 4 25 29 6 4 25 29 6 4 25 29 6 4 25 29 6 4 25 29 6 29 6 20 20 20 20 20 20 20 20 20 20 20 20 20	PTS 0 4 2 23 0 5 119 46 6 9 1 45 3 2 8 14 0 83 16 0 5 10 6 9 71 412	PIM 0 6 0 0 42 13 8 16 2 14 13 2 4 7 0 0 6 2 8 4 12 2 0 116 2 8 4 12 2 0 116 2 8 4 2 12 13 8 16 2 14 13 2 4 7 0 0 0 0 0 0 0 0 0 0 0 0 0	$\begin{array}{c} 0 \\ 0 \\ 0 \\ 0 \\ 1 \\ 0 \\ 5 \\ 3 \\ 0 \\ 0 \\ 5 \\ 0 \\ 0 \\ 0 \\ 0 \\ 5 \\ 0 \\ 0$	0 0 0 0 3 0 0 13 1 0 0 4 0 0 3 0 7 0 0 0 0 0 4 3 0 7 0 0 0 0 0 4 3 0 7 0 0 0 3 0 0 13 1 0 0 4 0 0 0 3 0 0 13 1 0 0 0 13 0 0 0 14 0 0 0 0 0 0 0 0 0 0 0 0 0 0 0	SHG 0 0 0 0 0 0 1 0 0 0 0 0 0 0 0 0 0 0 0	0 0 0 1 0 0 2 3 2 0 0 0 0 0 2 1 0 0 0 0 1 4			$\begin{array}{c} \textbf{T0} \\ 0 \\ 5 \\ 6 \\ 5 \\ 23 \\ 0 \\ 6 \\ 5 \\ 31 \\ 12 \\ 6 \\ 58 \\ 4 \\ 6 \\ 8 \\ 4 \\ 40 \\ 15 \\ 0 \\ 11 \\ 6 \\ 4 \\ 3 \\ 52 \\ 5 \\ 325 \end{array}$	CTO 0 4 2 0 0 15 3 7 27 20 19 5 5 6 9 0 4 2 1 11 21 16 1 4 198	s 0 3 6 6 31 0 7 251 105 8 22 1 162 6 3 11 39 9 191 42 3 11 28 6 20 198 1124	SPCT 0 0.167 0.333 0.194 0 0.286 0.135 0.162 0 0.227 0 0.227 0 0.123 0 0.123 0 0.123 0 0.135 0.194 0.162 0 0.167 0 0.227 0 0.162 0 0.162 0 0.162 0 0.162 0 0.162 0 0.162 0 0.162 0 0.162 0 0.162 0 0.123 0 0.124 0 0.125 0 0.125 0 0.125 0 0.125 0 0.125 0 0.125 0 0.125 0 0.125 0 0.125 0 0.125 0 0.127 0 0.127 0 0.127 0 0.127 0 0.127 0 0.127 0 0.127 0 0.127 0 0.127 0 0.127 0 0.127 0 0.127 0 0.127 0 0.127 0 0.127 0.121 0.121	23 0 3 178 70 5 18 1 123 4 2 10 29 6 141 24 1 7 23 5 16	F0 0-0 86-175 0-0 97-215 0-0 0-0 0-0 0-0 0-0 0-0 0-0 0-0 0-0 0-
31 Facci	ender on, Tyler n, Nate , Dillon	GP 4 0 18 22	Mins 104:2 00:0 985: 	23 0	W 1 0 9 10	1 0 7	GA 23 0 168 191	GAA 13.22 0 10.22 23.44	6	5 VS 56 588 754	SV% .742 0 .804 .778								



Fourth Place, West Division / Record: 9-9 (Home: 7-2; Away: 2-7)

December 3SDecember 17PJanuary 7CJanuary 13SJanuary 28SFebruary 28SFebruary 3GFebruary 4LFebruary 11CFebruary 18PFebruary 24PMarch 10CMarch 18BMarch 25VMarch 31LApril 8VApril 14SApril 22S	askatchewan anther City algary askatchewan an Diego eorgia s Vegas algary anther City anther City algary offalo ancouver s Vegas ancouver an Diego askatchewan an Diego	Result L, 18-6 W, 12-9 W, 9-8 W, 11-10 L, 13-9 W, 13-10 L, 13-8 L, 13-9 L, 13-7 W, 14-12 L, 16-10 W, 13-8 L, 14-12 W, 11-9 W, 12-5 W, 15-14 L, 12-11 L, 11-8	0 1- 2 3 3 4 4 4 4 4 5 5 6 6 7 7 8 9 9 9	Peccord -1 -1 -1 -1 -1 -1 -1 -1 -1 -1		Attendance 7,736 1,842 11,239 8,952 10,021 9,271 6,053 11,819 2,421 9,973 9,632 15,496 7,837 9,798 10,419 10,443 10,781 3,883	SG FC D6 D6 D6 D6 CC CC CC CC CC CC CC CC CC CC CC CC CC	ite askatchewar ort Worth enver enver enver as Vegas algary ort Worth enver enver uffalo ancouver enver enver enver enver askatchewar an Diego		
 # PLAYERS 2 Noah Lebar 3 Tim Edwards 4 Leab Cullinger 	POS GP D 9 D 18	0 0 0 11	PTS PIM 0 4 11 10 4 25	PPG PP/ 0 0 0 0	0 0		4 0 38 26	CTO S 1 1 12 21	SPCT SOG 0 0 0 17 0 0	F0 0-0 276-447
4Josh Sullivan10Rhys Duch11Austin Murphy13Brett Craig14Warren Jeffrey15Tyler Garrison16Ryan Lee17Chris Wardle18Robert Hope21Mike Burke23Jordan Gilles25Evan Downey28Zed Williams33Anthony Joaq43Tyson Gibson44Brett McIntyre51Eli McLaughlin55Dylan Kinnear71Jalen Chaster82Joey Cupido86John Lintz90Garrett McInto91Ty Thompson94Brett Draper96Connor Robins70Totals:	D 1 F 6 F 13 D 18 F 3 D 15 F 17 F 17 F 14 D 18 F 9 F 11 F 17 F 14 D 18 D 6 D 12 sh D 6 F 12 sh D 6 F 12 sh D 7 F 13	$\begin{array}{cccccccccccccccccccccccccccccccccccc$		$\begin{array}{cccccccccccccccccccccccccccccccccccc$	0 00000000400000000026	$\begin{array}{cccccccccccccccccccccccccccccccccccc$	$\begin{array}{cccccccccccccccccccccccccccccccccccc$	135 1245	$\begin{array}{cccccccccccccccccccccccccccccccccccc$	0-0 0-0 0-0 0-0 0-0 0-0 0-0 0-0
#GOALTENDER30Carlson, Tyle31Faccin, Nate45Ward, DillonTotals	GP 18 1 17 36	MINS 129:30 00:00 954:44 	W 0 0 9 9	L 2 0 7 9	GA 26 0 178 204	GAA 12.05 0 11.19 23.24	SVS 89 0 632 721	SV% .774 0 .78 .777		

2024 SEASON-BY-SEASON RESULTS AND STATISTICS

Finished No. 15 in Table Standings / Record: 5-13 (Home: 3-6; Away: 1-8)

Date		Oppor				sult			ecord				ndance	9	Si					
	mber 9	Georgia				6-10)-1			6,59				Juth				
	mber 22	Georgia				5-8)-2			10,3				enver enver				
	mber 30	Vancouver Buffalo				12-11		1-2 1-3					9,743							
Janu	ary 13								-3 -4			15,147 9,652				uffalo enver				
	ary 20	San Diego Calgary			W, 13-10				-4 ?-4			9,00				enver				
	ary 26	Vanco				14-8			4 3-4			9,84				ancouv	ωr			
	ary 4	San D			L, 1				3-5			5,35				an Dieg				
Febru			ier City	,		4-13			, 0 3-6			2,26				ort Wor				
	ary 17	Alban		,	L, 1				, 0 3-7			3,73				bany				
	ary 23	New \	,			18-10			-7			10,3				enver				
Marcl	า 2์	Saska	tchew	/an	L, 1				-8			10,4			De	enver				
Marcl	n 9	Toron	to		L, 1			4	-9			9,22	20		Но	amiltor	۱			
Marcl		Roche	ester			13-7		5	5-9			11,13			De	enver				
April (Buffa			L, 1				5-10			11,252				enver				
April			delphic	1		6-12			5-11			10,570				enver				
April		Las Ve				2-11			5-12			6,151 10,595				is Veg	SC			
April :	20	Halifa	Х		L, 1	4-10		5	5-13			10,5	95		Но	alifax				
#	PLAYERS		POS	GP	G	Α	PTS	РІМ	PPG	PPA	SHG	SHA	GWG	LB	то	СТО	S	SPCT	SOG	FO
		n																		
2 3	Paul Dawso Tim Edward		D D	13 18	0 4	2 6	2 10	29 8	0 0	0 0	0 1	0 0	0 0	47 98	4 7	8 14	6 15	0 0.267	3	0-1 237-453
4	Josh Sullivo		D	9	0	1	1	2	0	0	0	0	0	13	1	2	0	0.207	0	0-0
5	Brett Drape		D	í	õ	ò	ò	ō	õ	õ	õ	õ	õ	3	i	ō	õ	õ	õ	0-0
12	Sean Kriwol		D	12	2	5	7	15	Õ	Õ	õ	Ō	õ	47	3	8	5	0.4	4	0-0
13	Brett Craig		D	17	5	12	17	11	0	0	1	0	0	82	14	12	11	0.455	10	0-2
14	Warren Jeff	frey	D	17	1	6	7	25	0	0	0	0	0	68	6	17	5	0.2	4	0-0
15	Tyler Garris		D	16	3	6	9	14	0	0	0	0	0	30	10	7	10	0.3	9	11-35
17	Chris Wardl		F	11	8	19	27	2	0	1	0	0	0	26	15	4	50	0.16	37	0-0
18	Robert Hope		D	18	0	13	13	14	0	0	1	0	0	133	7	24	1 16	0	0	1-1 0-0
19 20	Jon Phillips Owen Down		F D	2 8	1 1	2 2	3 3	0 8	0 0	0 0	0 0	0 0	0 0	13 21	5 4	0 6	2	0.063 0.5	2	0-0
21	Ben McDon		F	5	1	2	3	0	Ő	1	0	0	0	11	0	0	26	0.039		0-0
23	Jordan Gille		D	17	4	9	13	31	õ	Ö	1	õ	õ	116	11	17	18	0.222		0-0
25	Evan Downe		D	1	Ó	1	1	2	Õ	Õ	0	Ō	Õ	5	3	0	0	0	0	0-0
28	Zed William	s	F	17	30	25	55	18	5	5	1	1	0	75	52	3	199	0.151	140	0-0
33	Anthony Jo		D	2	0	0	0	2	0	0	0	0	0	5	0	1	0	0	0	0-0
40	Connor Kelly		F	15	39	25	64	6	5	8	1	0	0	61	60	5	202	0.193	136	0-0
43	Tyson Gibso		F	18	21	34	55	0	6	10	0	1	2	66	46	1	139	0.151	97	0-0
51 55	Eli McLaugh		F F	18 16	43 8	50 16	93 24	2 23	10 0	11 0	3 1	1 0	1 1	74 20	53 26	7 0	290 58	0.148 0.138	209 40	0-0 0-1
71	Dylan Kinne Jalen Chast		D	15	1	7	24 8	23 9	0	0	0	0	0	20 64	3	9	13	0.138		0-0
79	Thomas Vel		F	7	1	8	9	0	0	1	0	0	0	14	11	1	40	0.025		0-0
82	Joey Cupido		D	, 15	2	7	ý	õ	õ	0	1	2	õ	50	8	11	14	0.143	-	0-0
83	Noah Lebar		D	2	0	0	0	2	Ō	Ō	0	0	Ō	2	1	0	0	0	0	0-0
96	Connor Rob		F	16	18	37	55	11	3	11	0	2	1	63	35	2	158	0.101	107	0-0
Totals	3:			18	190	306	496	241	41	67	6	12	9	1201	411	135	1245	0.152	871	279-464
#	GOALTEND	ER	GP		MIN	S	w		L		GA		GAA	S	vs	SI	/º/o			
30	Tyler Carls	on	18		284	:59:00) 1		4		57		12	17	/2	.7	51			
31	Nate Facci	in	3		30:0	00:00	0		0		7		14	2	6	.7	88			
45	Dillon Ward	d	17			:39:00			9		158		12.32	4	92		57			
Totals	6		38				5		13		222		38.32	6	90	.7	55			



JERSEY NUMBERS (THRU 2024 - 25 SEASON)

- 00 Tom Still, 2003-05 Curtis Palidwor, 2009-10 Connor Martin 2011
- 1 Jed Prossner, 2009-12
- 2 Tom Phair, 2004 Pat Coyle, 2005-08 Ray Guze, 2009 Casey Powell, 2013 Will Malcom, 2019-20, 2025 Noah Lebar, 2022-23 Paul Dawson, 2024
- 3 Del Halladay, 2003-05 Mike Law, 2006-07 Tim Edwards, 2017-25
- 4 Tom Phair, 2003 Josh Sims, 2004-07, 2009 Ned Crotty, 2011 Jaeden Gastaldo, 2013 Cameron Mann, 2014 Josh Sullivan, 2017-24
- 5 Jamie Hanford, 2003-07 Mike Ward, 2009 David Morgan, 2010 Ben Davies, 2011 Brett Draper, 2024
- 6 Retired Brian Langtry 2003-11
- 7 Chris Prat, 2005 Bryan Safarik, 2009 Chad Culp, 2010 Mac Allen, 2011 Mike McNamara, 2014 Ryan Benesch, 2018-19 Tyler Digby, 2020-22 Connor Watson, 2023 Owen Rahn, 2025
- 8 Nick Carlson, 2004-11, 2014 Scott Stewart, 2012 Greg Downing, 2016-18 Brent Adams, 2019
- 9 Retired Gavin Prout, 2004-09, 2011-12 Ilija Gajic, 2010

- 10 Jay Jalbert, 2004-06 Nenad Gajic, 2008 Alex Gajic, 2010-12 Colton Clark, 2013-14 Mike Mallory, 2016-19
- 11 John Gallant, 2003-15 Taylor Stuart, 2017-20 Austin Murphy 2023
- 12 Al Truant, 2003 Jarett Park, 2011-13 Cam Flint, 2015 Brody Eastwood, 2017-18 Sean Kriwokon, 2024-25
- 13 John Rosa, 2003 John Wilson, 2004 Scott Davidson, 2007 Mat MacLeod, 2012-13 Brandon Humphrey, 2018-19 Brett Craig, 2020-25
- 14 Rory Graham, 2003-04 Andy Glen, 2006 Steve Forsythe, 2009-11 Jordan McBride, 2012-14 Warren Jeffrey, 2020-25
- 15 Jeff Sonke, 2004-05 Tyler Crompton, 2009 Tim Campeau, 2011 Ilija Gajic, 2012-13, 2016 Mat Macleod, 2014 Tyler Garrison, 2023-24 Damon Edwards, 2025
- 16 Ted Dowling, 2003 Matt Brown, 2008 Adam Jones, 2012-16 Ryan Lee, 2018-25
- 17 Matt Shearer, 2003 Ben Prepchuk, 2003 B.J. Potter, 2004 Steve Toll, 2011 Brad Richardson, 2010-11 Sean Pollock, 2012-15 Chris Wardle, 2016-24 Thomas Vela, 2024-25

- 18 Nenad Gajic, 2007 Brad Richardson, 2010 Derek Malawsky, 2010 Robert Hope, 2015-25
- 19 Josh Sims, 2003 Ben Prepchuk, 2004 Paul Gait, 2005 Ben Prepchuk, 2006-07 Nenad Gajic, 2010-11 Ilija Gajic, 2011 Mike McLellan, 2011 Cameron Holding, 2012-18 Sam Firth, 2022
- 20 Scott Stapleford, 2004-06 Bruce Murray, 2008, 2010 Derek Hopcroft, 2012 Ryan Hotaling, 2013 Jacob Ruest, 2017-20 Owen Down, 2024-25
- 21 Erik Miller, 2003-05 Steve Voituk, 2006 Gary Rosyski, 2009 Chet Koneczny, 2013-14 Mike Burke, 2023 Ben McDonald, 2024-25
- 22 Retired Gary Gait, 2003-05 Casey Powell, 2014
- 23 Eric Seremet, 2003 Trevor Tierney, 2003 Brad Self, 2004-05 Chris S. Gill, 2009 Jon Sullivan, 2012-13 Athan Iannucci, 2014-15 Jordan Gilles, 2016-25
- 24 Retired John Grant, Jr., 2011-17 Curtis Smith, 2004 Josh Sims, 2005 Ryan McFadyen, 2010
- 25 Chris K. Gill, 2006, 2008-2010 Eric Martin, 2013 Mike Woods, 2015-16 Brad Self, 2016-19 Evan Downey, 2023-24

JERSEY NUMBERS (THRU 2024 - 25 SEASON) (CONT.)

- 26 Andrew Potter, 2009 Matthew Wilson, 2010 Jason Jones, 2011 Drew Westervelt, 2014-15 Nate Wade, 2024
- 27 Cliff Smith, 2010-11 Alex Buque, 2015-17 Scott Carnegie, 2018-22 Dalton Sulver, 2025
- 28 Tom Ethington, 2003-11 Stephen Keogh, 2017-19 Zed Williams, 2022-25
- 29 John McLellan, 2005-06 Nathan Whittom, 2025
- 30 Chris Levis, 2006-08, 2010-13 Tyler Carlson, 2019-24 Ethan Roberston, 2025
- 31 Tye Belanger, 2012-14 Nate Faccin, 2022-24
- 32 Nick Ossello, 2017-18
- 33 Peter Veltman, 2010
 Matt Roik, 2013
 Ron John, 2022
 Anthony Joaquim, 2022-24
- 34 Brian Reese, 2003-05
- 35 Dan Lewis, 2012-13 Jeremy Noble, 2015-19
- 36 Chris McKay, 2010-11
- 37 Andrew Burkholder, 2006-07 Dan Coates, 2012-20
- 38 Gee Nash, 2004-08
- 39 Mark Miyashita, 2005 Dan Ball, 2014-15 Steve Fryer, 2018-19
- 40 Matt Danowski, 2009 Connor Kelley, 2024-25
- 41 Bryan Cole, 2003 Andrew Leyshon, 2009-10 Bob Snider, 2014-15 Erik Turner, 2022
- 42 Gewas Schindler, 2006 Rory Smith, 2012-13 Rowan Kelly, 2018-19
- 43 Hugh Donovan, 2003 Dylan Llord, 2008 Tyler Gibson, 2022-25
- 44 Dan Carey, 2006-09, 2011 Jamie Lincoln, 2012-14 Brett McIntyre, 2022-24

- 45 Dillon Ward, 2014-25
- 47 Jason Bloom, 2007-08 Jake Foster, 2023
- 48 Rich Catton, 2006-10
- 51 Eli McLaughlin, 2015-25
- 53 Zak Boychuk, 2015-16
- 54 Steven Lee, 2019
- 55 Chris Panos, 2005 Jim Moss, 2007-08 Mac Allen, 2012-13 Dylan Kinnear, 2019-24
- 56 John Orsen, 2012-14
- 61 Mike Burke, 2015-16 Nick Finlay, 2022-23
 62 Creighton Reid, 2012-17
- 65 Jamie Floris, 2010-11
- 66 Kevin Stewardson, 2003 Matt Leveque, 2006-09, 2011 Richard Morgan, 2013
- 67 Kyle Killen, 2019-20
- 71 Shawn Cable, 2004 Jeff Wittig, 2019-20 Jalen Chaster, 2022-25
- 72 Randy Daly, 2005 Jordan Cornfield, 2007-08 Zach Herreweyers, 2017
- 73 Dean Hill, 2014
- 74 Kevin Unterstein, 2010
- 77 Dave Stilley, 2003-07 Shaun Dhaliwal, 2010 Tyler Codron, 2015 Jarrod Neumann, 2018
- 79 Colton Porter, 2015
- 80 Brent Adams, 2017-18
- 82 Joey Cupido, 2012-24
- 83 Noah Lebar, 2023-24
- 84 Corbyn Tao, 2016 Dylan Molloy, 2019-20
- 85 Jamie Shewchuk, 2007-12, 2014
- 86 John Lintz, 2019-23
- 87 Alex Turner, 2015
- 88 Matt Ogelsby, 2003
 Dan Stroup, 2005-06
 Neil Tyacke, 2010
 Ian Hawksbee, 2011-13, 2015
 Jackson Decker, 2014

Colton Porter, 2015 Zack Greer, 2017-18

- 89 Connor Cook, 2025
- 90 Jackson Decker, 2015-16
- 91 Fred Jenner, 2003 Cory Conway, 2010 Jake McNabb, 2019-20 Ty Thompson, 2023
- 92 Sam LeClair, 2022
- 93 Quinn MacKay, 2018
- 94 Matt Taylor, 2007 Bryce Sweeting, 2016-18 Julian Garritano, 2019 Brett Draper, 2023
- 95 Jason Wulder, 2008
- 96 Joel Dalgarno, 2011, 2013-14 Connor Robinson, 2022-25
- 98 Callum Crawford, 2016-17



RETIRED NUMBERS



22 Gary Gait, 2003-05

Gait's No. 22 was retired on Dec. 30, 2005. As of that date, he had accomplished the following:

- Inducted into National Lacrosse League Hall of Fame in 2005
- Most goals in NLL history (596)
- First player in league history to score 500 career goals
- Most playoff goals in NLL history (66) in 22 postseason games
- NLL single-season goals record (61 in 2003), also held 2nd and 3rd place with 57 (1998) and 55 (1994) respectively
- NLL single-game goals record (10 on Jan. 9, 1999)
- Second-most assists in NLL history (495)
- Second-most points in NLL history (1,091)
- Fourth-most loose balls in NLL history (1,076)
- NLL Most Valuable Player a record six times, 5 were consecutive seasons (1995-99)
- NLL All-Pro a record 15 times
- NLL First-Team All-Pro a record 14 times
- NLL Rookie of the Year (1991)
- NLL Sportsmanship Award (2004 and 2005)
- NLL Championship Game Most Valuable Player (1991 and 1995)
- Won three NLL championships (Detroit Turbos, 1991; Philadelphia Wings, 1994 and 1995)



6 Brian Langtry, 2003-11

Langtry's No. 6 was retired on Jan. 14, 2012. As of that date, he had accomplished the following:

- 2003 National Lacrosse League Rookie of the Year
- Scored game-winning goal in double-overtime in franchise's first-ever game on January 3, 2003 at Pepsi Center
- Single-game franchise records for goals (9) and points (13) against the Portland Lumberjax on March 20, 2008
- Fifteen points in three postseason games during 2006 season en route to the Champion's Cup
- 2009 National Lacrosse League All-Star
- Reached the 500-point plateau
- Franchise-record 230 career goals
- Second-most career assists in franchise history (273)
- Second-most career points in franchise history (503)

RETIRED NUMBERS (CONT.)



9 Gavin Prout, 2004-09, 2011-13

Prout's No. 9 was retired on Mar. 29, 2015. As of that date, he had accomplished the following:

- Captain of the Colorado Mammoth for six of his nine seasons with the franchise
- NLL Championship Game Most Valuable Player (2006)
- Set then-NLL record for points in a single postseason (25 in 2006)
- All-time franchise leader in career assists (459)
- Second all-time in franchise history (Mammoth all-time leader) in career points (664)
- Third all-time in franchise history (second in Mammoth history) in career goals (205)
- Fifth all-time in franchise history (second in Mammoth history) in career loose balls (647)
- Seventh all-time in NLL history with 621 career assists
- Ninth all-time in NLL history with 922 career points
- Named an NLL All-Pro five times (First Team: 2006; Second Team: 2002, 04, 07, 08)
- Scored 90+ points three times in his career
- Posted 70+ points in each of his first eight seasons in the NLL
- Named to the 2002 NLL All-Rookie Team
- One of 20 players in NLL history to eclipse 1,000 career loose balls
- Selected first overall in the 2001 NLL Entry Draft by the New York Saints



24 John Grant, Jr., 2011-17

Grant's No. 24 was retired on Mar. 24, 2018. As of that date, he had accomplished the following:

- 1st Overall Draft Pick in 1999 NLL Entry Draft
- NLL Rookie of the Year, 2000
- 2007, 2012 NLL MVP
- 2007 Champions Cup
- 2007 Champions Cup MVP
- 6-time All-Pro 1st Team (2000, 2001, 2005, 2006, 2007, 2012)
- 3- time All-Pro 2nd Team (2002, 2003, 2013)
- 2nd All-Time in Goals (668)
- 4th All-Time in Assists (778)
- 2nd All-Time in Points (1446)





The Office of the Commissioner 1100 E. Hector Street, Suite 415 Conshohocken, PA 19428 212.764.1390 • www.NLL.com

NATIONAL LACROSSE LEAGUE FRONT OFFICE

Commissioner: Brett Frood

Executive Vice President, Business Operations: Justin Rubino Executive Vice President, Lacrosse Operations: Brian Lemon Executive Vice President, Broadcast & Content: Joel Feld Executive Vice President, Commercial Operations: Kurt Hunzeker

ABOUT THE NATIONAL LACROSSE LEAGUE

- NLL Established: 1987
- Number of Seasons: 38
- Number of Teams: 14
- Number of Teams in the United States: 9
- Number of Teams in Canada: 5
- Championship Trophy: National Lacrosse League Cup
- Season: 18 regular-season games and three postseason rounds
- Live Internet Broadcast: ESPN+

Current NLL Clubs

Albany FireWolves	Philadelphia Wings
Buffalo Bandits	Rochester Knighthawks
Calgary Roughnecks	San Diego Seals
Colorado Mammoth	Saskatchewan Rush
Georgia Swarm	Toronto Rock
Halifax Thunderbirds	Vancouver Warriors
Las Vegas Desert Dogs	
Ottawa Black Bears	
Calgary Roughnecks Colorado Mammoth Georgia Swarm Halifax Thunderbirds Las Vegas Desert Dogs	San Diego Seals Saskatchewan Rush Toronto Rock






FEBRUARY BLACK HISTORY MONTH







MARCH WOMEN'S HISTORY MONTH



JANUARY







CALGARY ROUGHNECKS GEORGIA SWARM

DES HALIFAX THUNDERBIRDS LAS VEGAS DESERT DOGS



OTTAWA BLACK BEARS

SAN DIEGO SEALS



SASKATCHEWAN RUSH



2024-25 COLORADO MAMMOTH MEDIA GUIDE

R